


2016 Census Data Seminar - Norfolk Island



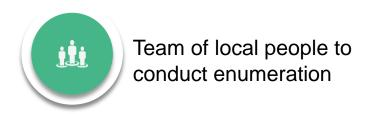
Norfolk Island enumeration





Local media to communicate key Census messages









Norfolk Island – letter to residents



YOUR MOMENT TO MAKE A DIFFERENCE



Your Census Login enclosed. Keep this safe and save the date.

Door Resident

Please complete the Census on Tuesday, 9 August 2016.

The Census is your moment to make a difference and help shape Norfolk Island's future.

To complete the Census online, just follow the simple instructions on the front of the enclosed paper form.

If you can't go online, complete the paper form, place it in the privacy envelope provided and a Field Officer will be back to collect - you can identify them by their official Australian Bureau of Statistics identification. Alternatively, you can ask your Field Officer for a Reply Paid envelope when they return.

For help answering questions, go to census.abs.gov.au/help and search Norfolk Island or see the enclosed factsheet - The 2016 Census on Norfolk Island.

You can also call us. For all telephone enquiries, call 1800 065 251. Please disregard the 1300 number on the enclosed paper form and our website.

If you are deaf, or have a hearing or speech impairment, please contact us through the National Relay Service.

Thanks for playing your part.

Yours sincerely,

Duncan Young

Program Manager Census of Population and Housing Australian Bureau of Statistics

All responses are kept strictly confidential by law.
The Census Privacy Statement is available at census.abs.gov.au

Norfolk Island – fact sheet



AUGUST 9 IS CENSUS NIGHT. OUR MOMENT TO PAUSE AND MAKE A DIFFERENCE.



The 2016 Census on Norfolk Island

It's important that every household completes the Census to get an accurate snapshot of Norfolk Island today, to help shape our education, health, transport and infrastructure tomorrow.

Here are some examples of questions on the Census form, how they relate to people on Norfolk Island, and Instructions on how to answer them.

In what country was the person born?

For people born on Norfolk Island, enter 'NORFOLK ISLAND' in the 'Other (please specify)' box.

People born elsewhere should tollow the standard instructions for this question.

12 In which country was the person born?

- Reneated to next the box like this: —



In what year did the person first arrive in Australia to live here for one year or more?

People born on Norfolk Island should leave this question blank. People born elsewhere, should follow the standard instructions for this question

53 In what year clid the person first arrive in Australia to live here for one year or mano?

 Pre-compts, for prival is 1001 wite. 1 9 8 7

in which country was the person's father born?

If the person's father was born on Nortolk Island, enter 'NORFOLK ISLAND' in the 'Other (please specify)' box. People whose father was born elsewhere should follow the standard instructions for this question.

14 In which country was the person's father bers?



All two Australia and that and year

In which country was the person's mother born?

"NORFOLK ISLAND" in the 'Other (please specify)' box.

People whose mother was born elsewhere should follow the standard instructions for this question.

15 In which country was the person's reother



Does the person speak a language other than English at home? Select the most appropriate response.

For all other languages, enter the name of the language in the 'Yes, other (please specify)' box. This includes 'NORF'K', and the various other names by which the language is known.

٧	mans ain beanna above a resilvada neus nau-	coo, criging only
	English or horse?	Yes, Riscould
	Mark one loss only.	Yes Toller
	 If more than one language other than Digitals, with the one that is spoker, must often. 	Yes, Andre
	- Remember is made the box that the: -	Yes, Caretries
	100000000000000000000000000000000000000	- Yes Olean
		Yes, Vietnemose

What is the person's ancestry?

Everyone should follow the standard instructions for this question. If the person is of Pitcairn descent, please answer 'PITCAIRN'.

has other joiness specific

NORFIK

18 What is the person's ancestry?	English
10 Mind to the person's accepting: 1 Provide por the extension on the 1 European of Other GREEN, VET-MARIEE, HANNE, MISSIGN, MINGOL ELEMPOOR, AUSTRALIAN GOUTH-SEA, SLAACCEL 1 Remotes to make the too the other. 1 Of the orders and ground for more information.	Scotch Salan Salan Salan Salan Dimes Antidar Uther arcenty 1 (stores specify)
	Other accords 2 pleases special

lood more help?

If you're completing the Census online, general help is available by following the prompts to find More information.

For households completing the paper form, general help is available on the ABS website census.abs.gov.au/help or by calling 1800 065 251. If calling from Nortolk Island, please disregard the 1300 number on the paper form and our website.



OUR MOMENT TO MAKE A DIFFERENCE

Norfolk Island – fact sheet



It's important that every household completes the Census to get an accurate snapshot of Norfolk Island today, to help shape our education, health, transport and infrastructure tomorrow.

Here are some examples of questions on the Census form, how they relate to people on Norfolk Island, and instructions on how to answer them.

In what country was the person born?

For people born on Norfolk Island, enter 'NORFOLK ISLAND' in the 'Other (please specify)' box.

People born elsewhere should follow the standard instructions for this question.

	'								
12	In which country was the person born?		Australia ► Go to 14						
	Remember to mark the box like this:		Е	ngla	and				
			New Zealand						
			India						
			Italy						
			Vietnam						
			Philippines						
		Oth	er (plea	199 5	spec	ify)		
		Ν	0	R	F	0	L	Κ	Ι
		s	L	Α	N	D			

In what year did the person first arrive in Australia to live here for one year or more?

People born on Norfolk Island should leave this question blank. People born elsewhere, should follow the standard instructions for this question

13	In what year did the person first arrive in Australia to live here for one year or more?					Year	
	For example, for arrival in 1987 write:	1	9	8	7		Will be in Australia less than one year

In which country was the person's father born?

If the person's father was born on Norfolk Island, enter 'NORFOLK ISLAND' in the 'Other (please specify)' box.

People whose father was born elsewhere should follow the standard instructions for this question.

14	In which country was the person's father born?	Oth	Australia Other (please specify)							
		N S					L	K		Ι
			_		1					

In which country was the person's mother born?

If the person's mother was born on Norfolk Island, enter 'NORFOLK ISLAND' in the 'Other (please specify)' box.

People whose mother was born elsewhere should follow the standard instructions for this question.

15 In which country was the person's mother	Australia
born?	Other (please specify)
	NORFOLK I
	SLAND

Norfolk Island – place of birth



2016 Census Dictionary >> 2016 Census Classifications >> BPLP

BPLP	Country of Birth of Person
	Indicates in which country a person was born and is coded using the <u>Standard Australian Classification of Countries (SACC), 2016</u> (cat. no. 1269.0). code Country of Birth of Mother (<u>BPFP</u>) and Country of Birth of Father (<u>BPMP</u>).
Applicable to:	All persons
Note:	Javascript must be enabled in your browser for this page to display correctly. This classification can also be viewed in standard table layout.
Categories:	Expand All Collapse All

□ 1 - Oceania And Antarctica

- - . 1000 Oceania and Antarctica, nfd
- 11 Australia (includes External Territories)
 - . 1100 Australia (includes External Territories), nfd
 - 1101 Australia
 - 1102 Norfolk Island
 - · 1199 Australian External Territories, nec
- ☐ 12 New Zealand
 - 1201 New Zealand

Norfolk Island – fact sheet



Does the person speak a language other than English at home? Select the most appropriate response.

For all other languages, enter the name of the language in the 'Yes, other (please specify)' box. This includes 'NORF'K', and the various other names by which the language is known.

16	Does the person speak a language other than English at home? Mark one box only. If more than one language other than English, write the one that is spoken most often. Remember to mark the box like this:	No, English only ► Go to 18 Yes, Mandarin Yes, Italian Yes, Arabic Yes, Cantonese Yes, Greek Yes, Vietnamese
		Yes, other (please specify) NORF'K

What is the person's ancestry?

Everyone should follow the standard instructions for this question. If the person is of Pitcairn descent, please answer 'PITCAIRN'. Up to two ancestries can be provided, if relevant.

P	Italia Gen Chin	h ottish ian man inese straliar cestry	/ 1 (p	I	R	N	
---	-----------------------	--	--------	---	---	---	--

Need more help?

If you're completing the Census online, general help is available by following the prompts to find *More Information*.

For households completing the paper form, general help is available on the ABS website **census.abs.gov.au/help** or by calling **1800 065 251**. If calling from Norfolk Island, please disregard the 1300 number on the paper form and our website.

ANC1P/ANC2P/ ANCP

Ancestry 1st Response/Ancestry 2nd Response/Ancestry Multi Response



Ancestry is coded using the Australian Standard Classification of Cultural and Ethnic Groups (ASCCEG), 2016 (cat. no. 1249.0).



To analyse ancestry, both ancestry variables (ANC1P and ANC2P) must be used. There are two ancestry variables because respondents to ancestries in their response to the Census question on ancestry. Respondents do not have the option of ranking their answers to the ancest ancestries, those two ancestries have equal standing. The basis for allocating ancestries to the variables ANC1P and ANC2P is based on the ancestry variables (ANC1P and ANC2P) are combined into one variable Ancestry Multi Response (ANCP).

Applicable to:

All persons

Note:

Javascript must be enabled in your browser for this page to display correctly. This classification can also be viewed in standard table layout.

Categories:

Expand All Collapse All

E 1 - Oceanian

- 10 Oceanian, nfd
- □ 11 Australian Peoples
 - 1100 Australian Peoples, nfd
 - 1101 Australian
 - 1102 Australian Aboriginal
 - 1103 Australian South Sea Islander
 - 1104 Torres Strait Islander
- ⊞ 13 Melanesian and Papuan
- ☐ 15 Polynesian
 - 1500 Polynesian, nfd
 - 1501 Cook Islander
 - 1502 Fijian
 - 1503 Niuean
 - 1504 Samoan
 - 1505 Tongan
 - 1506 Hawaiian
 - 1507 Tahitian
 - 1508 Tokelauan
 - 1511 Tuvaluan
 - · 1512 Pitcairn
 - 1599 Polynesian, nec

Categories:

LANP	Language Spoken at Home
	Records responses to the Census question 'Does the person speak a language other than English at ho
	Languages (ASCL), 2016 (cat. no. 1267.0). This question allows for one answer only and therefore the n
	persons who speak English, but specifically persons who speak only English at home.
Applicable to:	All persons
Note:	Javascript must be enabled in your browser for this page to display correctly. This classification can also be viewed in s

Australian Bureau of Statistics

Expand All Collapse All

- 1 Northern European Languages
- **2 Southern European Languages**
- 3 Eastern European Languages
- 4 Southwest and Central Asian Languages
- 5 Southern Asian Languages
- 6 Southeast Asian Languages
- 8 Australian Indigenous Languages
- ⊕ 9 Other Languages
 - ⊕ 90 Other Languages, nfd
 - ⊕ 91 American Languages
 - ⊕ 92 African Languages
 - 93 Pacific Austronesian Languages
 - ⊕ 94 Oceanian Pidgins and Creoles
 - · 9400 Oceanian Pidgins and Creoles, nfd
 - 9402 Bislama
 - 9403 Hawaiian English
 - · 9404 Norf'k-Pitcairn
 - · 9405 Solomon Islands Pijin
 - · 9499 Oceanian Pidgins and Creoles, nec

Norfolk Island – geography



Norfolk Island consists of 1 SA2 and 8 SA1s

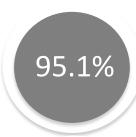




High quality Census







Overall response rate



Norfolk Island response rate



Overall online response rate



Norfolk Island online response rate

Census data - from forms to statistics



700 coding & processing staff

68.9 million pieces of data

Wide range of products and services









8.45 million household forms and 750 thousand personal forms



5.3 billion transactions



2.8 million tables of data

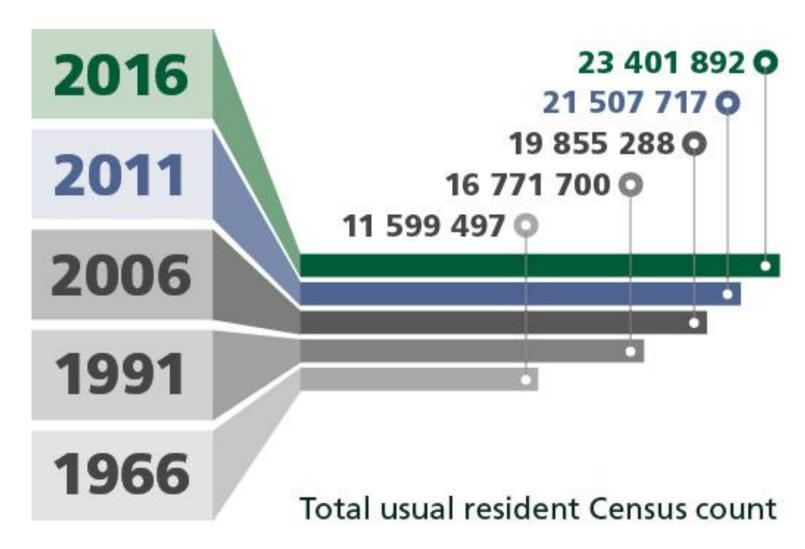
2016 Census Data Summary

Snapshot of Australia



Population growth



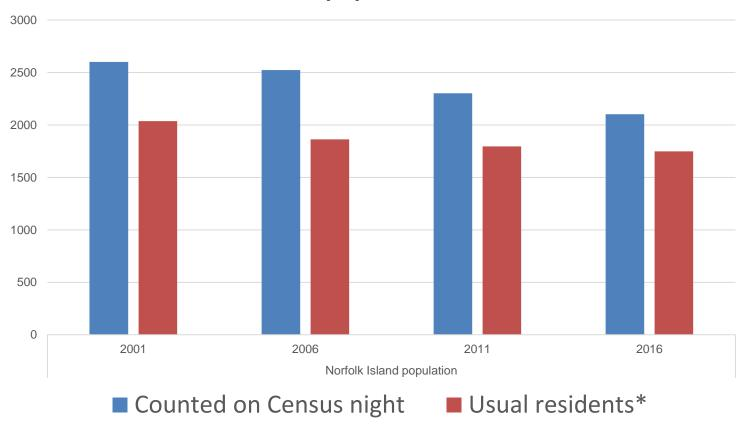


Where do we live? Australian Bureau of Statistics **Christmas Island** 1 843 QLD 4 703 193 Cocos (Keeling) Islands 228 833 544 WA **NSW** 2 474 410 7 480 228 Norfolk Island 1 748 **ACT** 397 397 1 676 653 VIC TAS 5 926 624 509 965

Norfolk Island population



Norfolk Island population, 2001 - 2016



*Definition of usual residents differs between 2016 and previous years

Norfolk Island population



		Place of usual residence								
Place of enumeration	Australian States and Territories	Other Territories (excluding Norfolk Island)	Norfolk Island	Overseas visitors	Total					
New South Wales			29							
Victoria			6							
Queensland			23							
South Australia			0							
Western Australia			0							
Tasmania			0							
Northern Territory			5							
Australian Capital Territory			3							
Christmas Island			0							
Cocos (Keeling) Islands			0							
Jervis Bay			0							
Norfolk Island	353	0	1,678	66	2,102					
Total			1,748							

Cells in this table have been randomly adjusted to avoid the release of confidential data. No reliance should be placed on small cells.

Norfolk Island



8

ESTIMATED RESIDENT POPULATION AND PERCENTAGE, STATES AND TERRITORIES

	Population	Percentage(a)
	no.	%
Australia – at 31 December 2016(b)		
New South Wales	7 797 791	32.0
Victoria	6 244 227	25.6
Queensland	4 883 739	20.0
South Australia	1 716 966	7.0
Western Australia	2 567 788	10.5
Tasmania	519 050	2.1
Northern Territory	245 048	1.0
Australian Capital Territory	406 403	1.7
Other Territories		
Jervis Bay Territory	403	0.0
Territory of Christmas Island	1 914	0.0
Territory of Cocos (Keeling) Islands	550	0.0
Norfolk Island	1 756	0.0
Total Other Territories	4 623	0.0
Total Australia	24 385 635	100.0

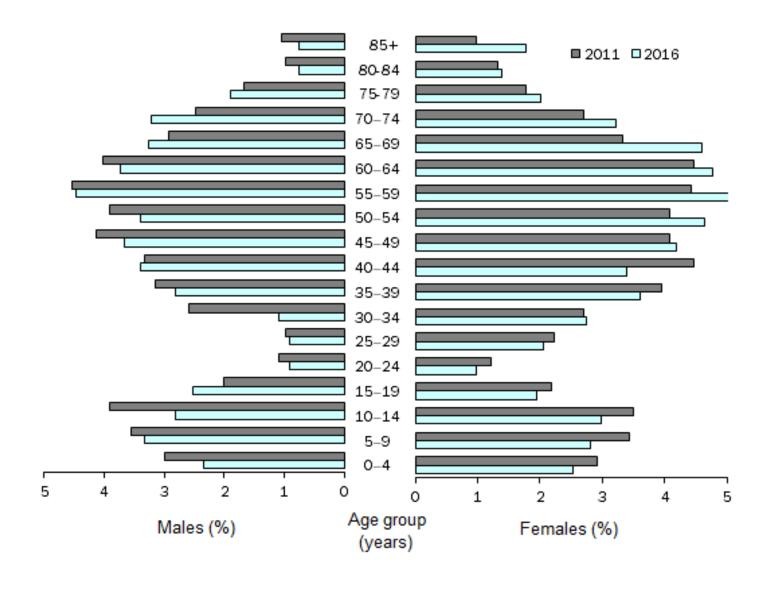
At a glance – key characteristics



Norfolk Island		Australia
1,748	Population	23.4 million
46.8 / 53.2	Male / Female %	49.3 / 51.7
49	Median Age	38
1,080	Private dwellings	9.9 million
2.2	People per household	2.6
491	Families	6.1 million

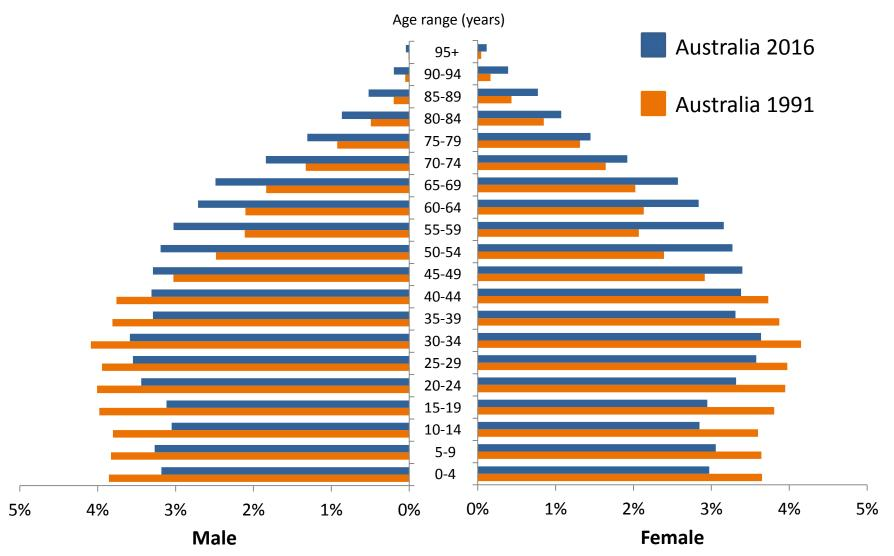
Norfolk Island – age and sex population pyramid





Australia – ageing population





Usual place of residence for people born on Norfolk Is



Usual place of residence - people born on Norfolk Island



Ancestry – top 5



Norfolk	k Island		Austra	lia
Australian	22.8	Ancestry %	English	25.0
English	22.4		Australian	23.3
Pitcairn	20.0		Irish	7.6
Scottish	6.0		Scottish	6.4
Irish	5.2		Chinese	3.9

Ancestry – top 5



	Place of usual residence								
Ancestry (ANCP)	NSW	VIC	QLD	SA	WA	TAS	NT	ACT	Norfolk Island
Australian									553
English									543
Pitcairn	98	15	119	3	20	0	8	3	484
Irish									125
Scottish									145

Language – top 5



Norfolk Island		
Norf'k- Pitcairn	40.9	
Fijian	2.0	
Tagalog	1.0	
Filipino	0.8	
Mandarin	0.7	

Language other than English spoken at home %

Australia		
Mandarin	2.5	
Arabic	1.4	
Cantonese	1.2	
Vietnamese	1.2	
Italian	1.2	

Language spoken at home – top 5



	Place of usual residence								
Language	NSW	VIC	QLD	SA	WA	TAS	NT	ACT	Norfolk Island
Norf'k-									
Pitcairn	125	9	166	3	11	0	3	3	709
Fijian									35
Tagalog									18
Filipino									14
Mandarin									12

Place of birth



Norfolk Island				
Australia (incl. NI)	61.2			
Norfolk Island	22.1			
New Zealand	17.6			
Fiji	2.7			
England	2.6			
Philippines	2.3			

Country /
Territory of
birth %

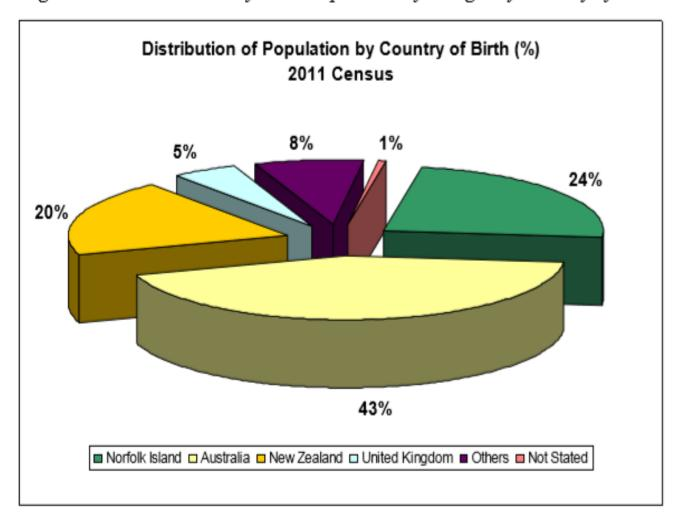
Australia				
Australia (inc. NI)	66.7			
England	3.9			
New Zealand	2.2			
China	2.2			
India	1.9			
Philippines	1.0			

CENSUS DATA RELEASE

2011 Norfolk Island Census - birthplace

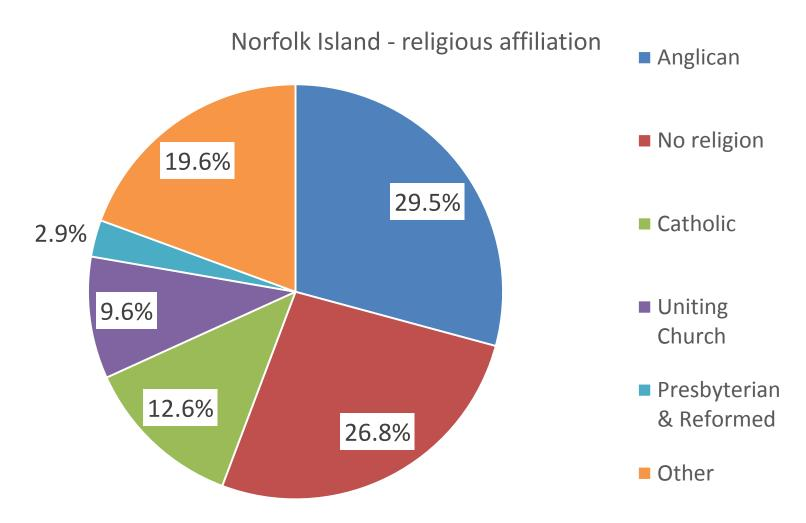


Figure 2.13: Distribution of Total Population of all ages by Country of Birth



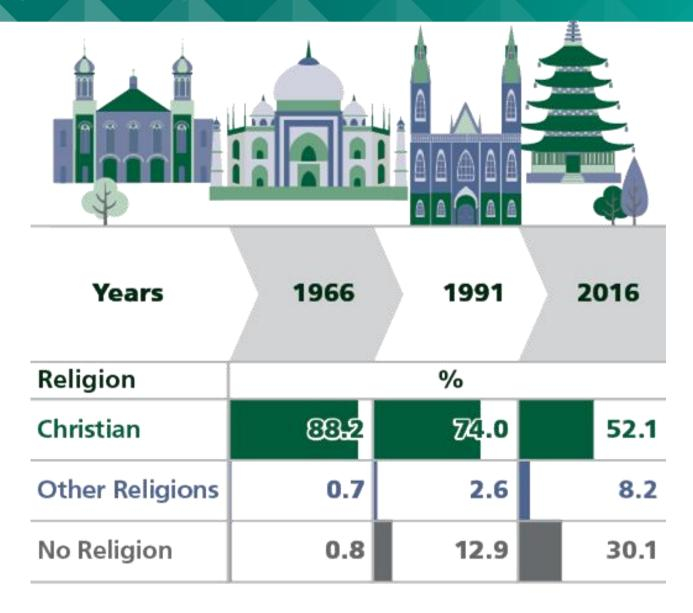
Religious affiliation – top 5





Religion – change over time

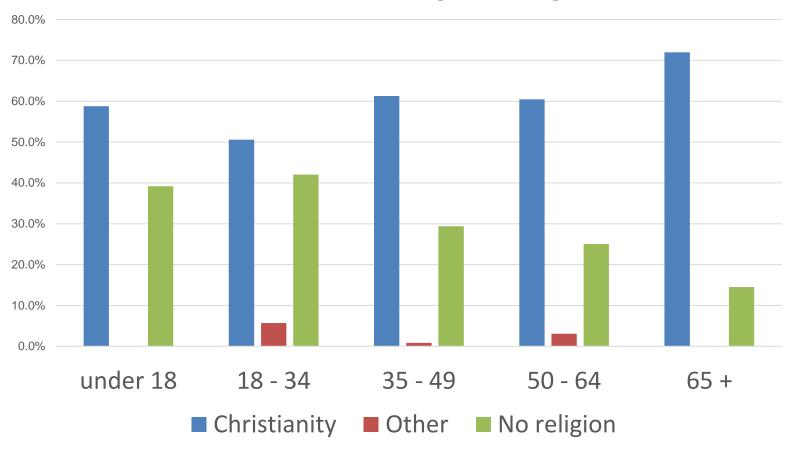




Religion



Norfolk Island - religion and age



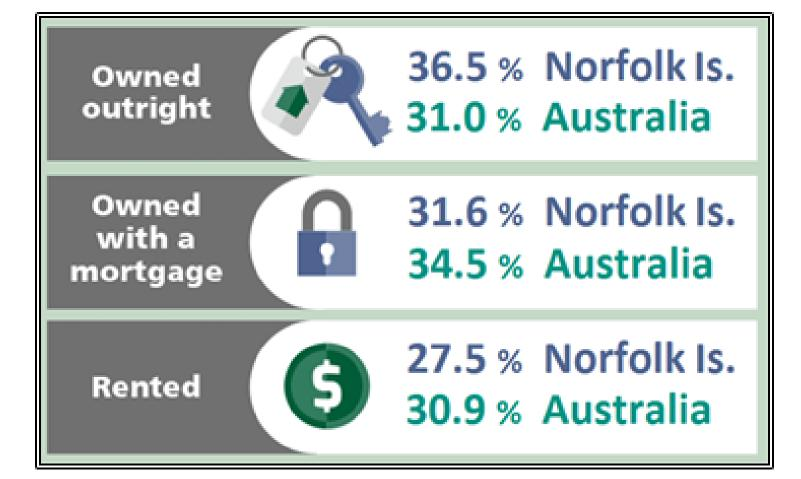
Income and housing



Norfolk Island		Australia
\$592	Median weekly individual income	\$662
\$1,012	Median weekly household income	\$1,438
\$138	Median weekly rent	\$335
\$1,300	Median monthly mortgage repayments	\$1,755

Tenure

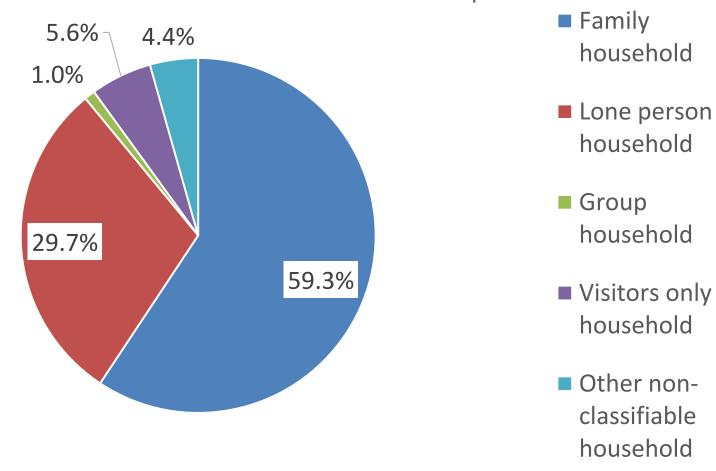




Household composition



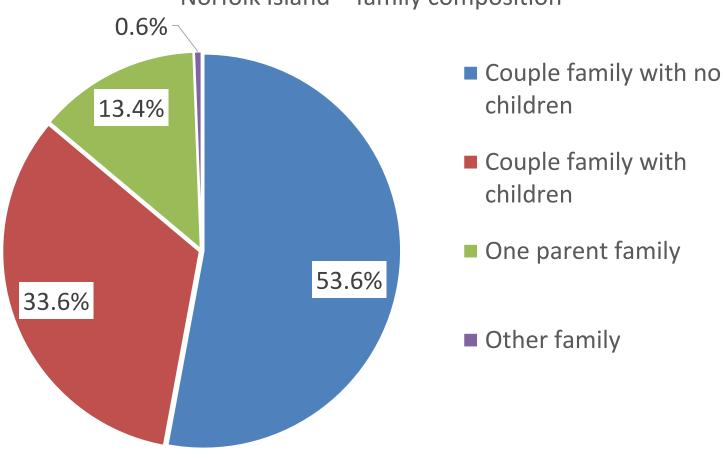
Norfolk Island - Household composition



Family composition







Families & households



44.7%

37.8%

15.8%

with children

were couples were couples without children

were single parent families







Female single parents

81.8%



Male single parents

18.2%





CENSUS DATA RELEASE

Schooling



Highest level of schooling				
Year 12 or equivalent	44.6%			
Year 11 or equivalent	8.1%			
Year 10 or equivalent	29.7%			
Year 9 or equivalent	6.3%			
Year 8 or below	1.5%			
Did not go to school	0.2%			

What's still to come....



Second release of data on October 17th 2017

- Industry
- Occupation
- Qualifications
- Employment
- Place of work
- Mobility (Usual address 1 and 5 years ago)



Accessing Census Data

Accessing Census data



Census



DATA BY GEOGRAPHY



Advanced Search by Geography

State Suburbs, Postal Areas, Electoral Divisions, Indigenous Geographies etc



CENSUS STORIES

Data in Pictures

Overview of Australia, States, Territories and Capital Cities

Stories from the 2016 Census

Articles and overviews on a wide range of topics using 2016 Census data

Australia Revealed

Who we are, how we live and where we come from

The 'Typical' Australian

The first insights from the 2016 Census

Census Data in Use

How others use Census data



DATA BY PRODUCTS

Which Census Product is Best for You?

Comparison table of a selection of available products

QuickStats

Three search options providing summary Census data for a selected area

Community Profiles

Provides an Excel spread sheet of detailed Census data for a selected area

DataPacks

Allows you to manipulate Census data in your own systems. 2016 Census data available July 12, 2017

TableBuilder

Enables you to create tables, graphs and maps of Census data. 2016 Census data available July 4, 2017

Customised Data Services

Let us customise data to meet your specific needs

More Census Products

Socio-Economic Indexes for Areas, Census Sample Files, Longitudinal Dataset, Mesh Block Counts



UNDERSTANDING THE CENSUS

Understanding Census Data

How we collect, store and quality assure your data

2016 Census Overview

What happened, What's next

Privacy, Confidentiality & Security

How we uphold our legal obligations

2016 Census Dictionary

Glossary terms, Classifications

Historical Census Data

2011, 2006, 2001, 1996, 1991 and beyond

Census product suite















- Demographics
- Information about families
- Information about dwellings
- Cultural diversity (e.g. language, country of birth, ancestry)
- Religion
- Income



Reflecting Australia: June '17 - Feb '18









- Industry
- Labour force status
- Travel to work
- Occupation
- Qualifications

Where can you find more information?







Questions?