





AUSTRALIA

EMBARGO: 11.30AM (CANBERRA TIME) TUE 8 DEC 2009

KEY FIGURES

	Jun Qtr 2009	Sep Qtr 2009	June Qtr 2009 to Sep Qtr 2009
	\$m	\$m	%
BALANCE ON CURRENT ACCOUNT	ΦIII	φIII	change
Trend estimates	—	_	—
Seasonally adjusted	_	_	—
BALANCE ON GOODS AND SERVICES			
Trend estimates	_		-7
Seasonally adjusted	-		—
NET PRIMARY INCOME			
Trend estimates	—	—	—
Seasonally adjusted	-	-	—
LEVELS AT END OF PERIOD			
International Investment Position	—	—	—
Net foreign equity	_	_	_
Net foreign debt	_	_	_
— nil or rounded to zero (including null cells)			

KEY POINTS

BALANCE OF PAYMENTS

- The current account deficit, seasonally adjusted, fell \$Xm (X%) to \$Xm in the September quarter 2009. The surplus on goods and services increased \$Xm (X%) to \$Xm. The primary income deficit decreased \$Xm (X%) to \$Xm.
- In seasonally adjusted chain volume terms there was a decrease of \$Xm (X%) in the deficit on goods and services. This is expected to add X percentage points to growth in the September quarter 2009 volume measure of GDP.

INTERNATIONAL INVESTMENT POSITION (IIP)

Australia's net IIP rose \$Xb to a net liability position of \$Xb in the September quarter 2009. Australia's net foreign debt liability decreased by \$Xb to a liability position of \$Xb.
 Australia's net foreign equity liability increased \$Xb to a liability position of \$Xb.


Current Account

Main aggregates

Trend estimates at current prices (a)

		on good	ent acco Is and se	unt _	llion 10 5
_				[.) -5 -10
				Ŀ.	-15 -20
Sep 2005	Sep 2006	Sep 2007	Sep 2008	Sep 2009	

(a) Trend breaks of \$1.3b to Jun qtr 2004, \$2.5b to Jun qtr 2005 and \$0.5b to Jun qtr 2006 have been applied to the Balances on current account and goods and services.



INQUIRIES

For further information contact Selvi Sekhar on Canberra (02) 6252 5540 for balance of payments estimates, and Joe Whelan on Canberra (02) 6252 5541 for international investment estimates.

NOTES

FORTHCOMING ISSUES

ISSUE (Quarter)RELEASE DATEDecember 20091 March 2010March 20101 June 2010June 201031 August 2010

Brian Pink Australian Statistician

CONTENTS

.

page

Time series data 5 ANALYSIS AND COMMENTS Italance of Payments 8 International investment Position 15 TABLES SUMMARY 1 1 Italance of payments, summary: original 16 2 International investment position: by net foreign equity and net foreign debt 17 3 Foreign labilities: by equity and debt 18 4 Foreign labilities: by equity and debt 19 CURRENT ACCOUNT 5 Current account transactions: seasonally adjusted and trend estimates 20 6 Goods debtis: original 22 8 Goods debtis: seasonally adjusted 23 9 Goods credits: seasonally adjusted 24 24 26 26 10 Goods debtis: original 27 28 Goods debtis: chain volume measures: seasonally adjusted 27 13 Goods debtis: original 30 30 30 30 14 Goods debtis: original 31 30 30 30 14 Goods debtis: original 31 30 30 30 30 15 Services credits:	TIME SERIES DATA	
Balance of Payments 8 International Investment Position 15 TABLES SUMMARY 1 Balance of payments, summary: original 16 2 International Investment position: by net foreign equity and net foreign debt 17 3 Poreign assets: by equity and debt 18 4 Foreign liabilities: by equity and debt 19 CURRENT ACCOUNT 5 Current account transactions: seasonally adjusted and trend estimates 20 6 Goods and services: chain volume measures and indexes 21 7 Goods credits: seasonally adjusted 24 10 Goods redits: seasonally adjusted 25 11 Goods debits: inplicit price deflators: seasonally adjusted 26 12 Goods debits: inplicit price deflators: seasonally adjusted 28 13 Goods credits: criginal 30 14 Goods debits: inplicit price deflators: seasonally adjusted 28 14 Goods debits: inplicit price deflators: seasonally adjusted 29 15 Services debits: criginal 30 31 17 Services debits: criginal 33 33		Time series data
International Investment Position 15 TARLES SUMMARY 1 Balance of payments, summary: original 16 2 International investment position: by net foreign equity and net foreign debt 17 3 Foreign mastrs: by equity and debt 18 4 Foreign inabilities: by equity and debt 19 CURRENT ACCOUNT 5 Current account transactions: seasonally adjusted and trend estimates 20 6 Goods credits: original 22 8 Goods credits: seasonally adjusted 21 7 Goods credits: seasonally adjusted 24 25 31 6oods credits: seasonally adjusted 24 10 Goods credits: seasonally adjusted 25 11 Goods credits: chain volume measures: seasonally adjusted 26 12 Goods credits: chain volume measures: seasonally adjusted 28 29 25 13 Goods credits: chain volume measures: seasonally adjusted 28 29 13 Services debits: original 30 30 30 31 14 Goods credits: chain volume measures: seasonally adjusted 28 32 32 32 33 </th <th>ANALYSIS AND COMMENTS</th> <th></th>	ANALYSIS AND COMMENTS	
TABLES SUMMARY 1 Balance of payments, summary: original 16 2 International investment position: by net foreign equity and net foreign debt 17 3 Foreign asses: by equity and debt 18 4 Foreign tabilities: by equity and debt 19 CURRENT ACCOUNT 5 Current account transactions: seasonally adjusted and trend estimates 20 6 Goods and services: chain volume measures and indexes 21 7 Goods debits: seasonally adjusted 24 10 Goods debits: seasonally adjusted 26 13 Goods debits: original 23 9 Goods credits: original 23 9 Goods credits: chain volume measures: seasonally adjusted 26 14 Goods credits: chain volume measures: seasonally adjusted 28 15 Services credits: chain volume measures: seasonally adjusted 29 15 Services debits: original 30 16 Services credits: chain volume measures and indexes 33 19 Services credits: chain volume measures and indexes 33 19 Services credits: chain volume measu		Balance of Payments
SUMMARY 1 Balance of payments, summary: original 16 2 International investment position: by net foreign equity and net foreign debt 17 3 Foreign assets: by equity and debt 18 4 Foreign liabilities: by equity and debt 19 CURRENT ACCOUNT 5 Current account transactions: seasonally adjusted and trend estimates 20 6 Goods and services: chain volume measures and indexes 21 7 Goods credits: original 23 9 Goods credits: seasonally adjusted 24 10 Goods credits: seasonally adjusted 24 10 Goods credits: shain volume measures: seasonally adjusted 26 12 Goods credits: chain volume measures: seasonally adjusted 26 13 Goods credits: inplicit price deflators: seasonally adjusted 28 14 Goods debits, inplicit price deflators: seasonally adjusted 29 15 Services credits: original 31 17 Services credits: original 31 17 Services credits: original 32 18 Services credits: original 31 17 <td></td> <td>International Investment Position</td>		International Investment Position
SUMMARY 1 Balance of payments, summary: original	TABLES	
1 Balance of payments, summary: original 16 2 International investment position: by net foreign equity and net foreign debt 17 3 Foreign assets: by equity and debt 18 4 Foreign liabilities: by equity and debt 19 CURRENT ACCOUNT 5 Current account transactions: seasonally adjusted and trend estimates 20 6 Goods and services: chain volume measures and indexes 21 7 Goods creditis: original 23 9 Goods creditis: seasonally adjusted 24 10 Goods creditis: seasonally adjusted 25 11 Goods creditis: seasonally adjusted 25 12 Goods debits: seasonally adjusted 25 13 Goods creditis: original 27 13 Goods debits, chain volume measures: seasonally adjusted 28 14 Goods debits, implicit price deflators: seasonally adjusted 29 15 Services creditis: original 31 17 Services debits: original 31 17 Services creditis: original 33 19 Services creditis: original 34<	THE LO	
2 International investment position: by net foreign equity and net foreign debt 17 3 Foreign assets: by equity and debt 18 4 Foreign liabilities: by equity and debt 19 CURRENT ACCOUNT 5 Current account transactions: seasonally adjusted and trend estimates 20 6 Goods and services: chain volume measures and indexes 21 7 Goods credits: original 23 9 Goods credits: seasonally adjusted 24 10 Goods credits: seasonally adjusted 25 11 Goods credits: seasonally adjusted 26 10 Goods credits: chain volume measures: seasonally adjusted 26 11 Goods debits, chain volume measures: seasonally adjusted 26 12 Goods debits, implicit price deflators: seasonally adjusted 28 14 Goods debits, implicit price deflators: seasonally adjusted 29 15 Services credits: original 31 17 Ser		SUMMARY
foreign debt173Foreign assets: by equity and debt184Foreign liabilities: by equity and debt19CURRENT ACCOUNT5Current account transactions: seasonally adjusted and trend estimates206Goods credits: original228Goods credits: original239Goods credits: seasonally adjusted2410Goods credits: seasonally adjusted2612Goods credits: seasonally adjusted2613Goods credits: seasonally adjusted2713Goods credits: implicit price deflators: seasonally adjusted2814Goods credits: original3015Services credits: original3016Services credits: original3117Services credits: chain volume measures: and indexes3319Services credits: original3117Services, summary: seasonally adjusted and trend estimates3218Services credits: chain volume measures and indexes3319Services credits: criginal3420Primary income credits: original3420Primary income credits: original38CAPITAL ACCOUNT24Capital account: original39FINANCIAL ACCOUNT25Financial account: original39CAPITAL ACCOUNT25Financial account40INTERNATIONAL INVESTMENT POSITIONServices colstices34		1 Balance of payments, summary: original
3 Foreign assets: by equity and debt 18 4 Foreign liabilities: by equity and debt 19 CURRENT ACCOUNT 5 Current account transactions: seasonally adjusted and trend estimates 20 6 Goods and services: chain volume measures and indexes 21 7 Goods credits: original 22 8 Goods credits: seasonally adjusted 23 9 Goods credits: seasonally adjusted 24 10 Goods credits: seasonally adjusted 26 12 Goods credits: hain volume measures: seasonally adjusted 26 13 Goods credits: hain volume measures: seasonally adjusted 26 14 Goods debits, chain volume measures: seasonally adjusted 26 15 Services redits: original 30 16 Services redits: original 30 15 Services redits: original 31 17 Services redits: chain volume measures and indexes 32 18 Services credits: original 31 17 Services credits: original 31 17 Services credits: chain volume measures and indexes 32<		2 International investment position: by net foreign equity and net
4 Foreign liabilities: by equity and debt 19 CURRENT ACCOUNT 5 Current account transactions: seasonally adjusted and trend estimates 20 6 Goods and services: chain volume measures and indexes 21 7 Goods credits: original 23 9 Goods credits: seasonally adjusted 24 10 Goods debits: seasonally adjusted 25 11 Goods debits: chain volume measures: seasonally adjusted 26 12 Goods debits, chain volume measures: seasonally adjusted 26 13 Goods credits, chain volume measures: seasonally adjusted 27 13 Goods credits, implicit price deflators: seasonally adjusted 28 14 Goods debits; implicit price deflators: seasonally adjusted 29 15 Services credits: original 30 16 Services credits: original 31 17 Services credits: original 31 18 Services credits: original 31 19 Services credits: original 31 19 Services credits: original 32 18 Services credits: original		foreign debt
CURRENT ACCOUNT 5 Current account transactions: seasonally adjusted and trend estimates 20 6 Goods and services: chain volume measures and indexes 21 7 Goods credits: original 22 8 Goods credits: original 23 9 Goods credits: seasonally adjusted 24 10 Goods credits: seasonally adjusted 25 11 Goods credits, chain volume measures: seasonally adjusted 26 12 Goods debits, implicit price deflators: seasonally adjusted 26 12 Goods credits; implicit price deflators: seasonally adjusted 26 14 Goods debits; implicit price deflators: seasonally adjusted 28 14 Goods debits; implicit price deflators: seasonally adjusted 29 15 Services credits: original 31 17 Services debits: original 31 17 Services debits: original 31 17 Services debits: original 31 18 Services credits: chain volume measures and indexes 33 19 Services debits: original 99 21 Primary income credits: or		3 Foreign assets: by equity and debt
5 Current account transactions: seasonally adjusted and trend estimates 20 6 Goods and services: chain volume measures and indexes 21 7 Goods credits: original 22 8 Goods debits: original 23 9 Goods credits: seasonally adjusted 24 10 Goods credits: seasonally adjusted 25 11 Goods debits: seasonally adjusted 26 12 Goods credits, chain volume measures: seasonally adjusted 26 12 Goods credits, chain volume measures: seasonally adjusted 27 13 Goods credits, implicit price deflators: seasonally adjusted 28 14 Goods debits, implicit price deflators: seasonally adjusted 29 15 Services credits: original 30 16 Services, summary: seasonally adjusted and trend estimates 32 19 Services debits: chain volume measures and indexes 33 19 Services debits: original 99 21 Primary income credits: original 99 22 Primary income credits: original 30 23 Secondary income: original 37		4 Foreign liabilities: by equity and debt
5 Current account transactions: seasonally adjusted and trend estimates 20 6 Goods and services: chain volume measures and indexes 21 7 Goods credits: original 22 8 Goods debits: original 23 9 Goods credits: seasonally adjusted 24 10 Goods debits: seasonally adjusted 25 11 Goods debits: seasonally adjusted 26 12 Goods debits, chain volume measures: seasonally adjusted 26 13 Goods credits, implicit price deflators: seasonally adjusted 28 14 Goods debits, implicit price deflators: seasonally adjusted 28 15 Services credits: original 30 16 Services debits: original 31 17 Services debits: chain volume measures and indexes 32 18 Services debits: original 31 17 Services debits: chain volume measures and indexes 33 19 Services debits: chain volume measures and indexes 33 19 Services debits: original 99 21 Primary income credits: original 99 22 <td< td=""><td></td><td>CURRENT ACCOUNT</td></td<>		CURRENT ACCOUNT
6 Goods and services: chain volume measures and indexes 21 7 Goods credits: original 22 8 Goods debits: original 23 9 Goods credits: seasonally adjusted 24 10 Goods debits: seasonally adjusted 25 11 Goods debits, chain volume measures: seasonally adjusted 26 12 Goods debits, chain volume measures: seasonally adjusted 26 13 Goods debits, implicit price deflators: seasonally adjusted 28 14 Goods debits, implicit price deflators: seasonally adjusted 28 14 Goods debits, implicit price deflators: seasonally adjusted 28 15 Services credits: original 30 16 Services credits: original 31 17 Services credits: chain volume measures and indexes 32 18 Services credits: chain volume measures and indexes 33 19 Services debits: original 99 21 Primary income credits: original 99 22 Primary income debits: original 38 CAPITAL ACCOUNT 24 Capital account: original 39		
7Goods credits: original228Goods debits: original239Goods credits: seasonally adjusted2410Goods credits: seasonally adjusted2511Goods credits: hain volume measures: seasonally adjusted2612Goods credits, chain volume measures: seasonally adjusted2613Goods credits, implicit price deflators: seasonally adjusted2814Goods credits, implicit price deflators: seasonally adjusted2915Services credits: original3016Services debits: original3017Services, summary: seasonally adjusted and trend estimates3218Services credits: chain volume measures and indexes3319Services debits: original9921Primary income credits: original9922Primary income: original38CAPITAL ACCOUNT24Capital account: original39FINANCIAL ACCOUNT25Financial account40INTERNATIONAL INVESTMENT POSITION10		
8Goods debits; original239Goods credits; seasonally adjusted2410Goods debits; seasonally adjusted2511Goods credits, chain volume measures; seasonally adjusted2612Goods debits, chain volume measures; seasonally adjusted2713Goods debits, implicit price deflators; seasonally adjusted2814Goods debits, implicit price deflators; seasonally adjusted2915Services credits; original3016Services credits; original3117Services debits; chain volume measures and indexes3218Services credits; chain volume measures and indexes3319Services debits; original9921Primary income credits; original9922Primary income eredits; original38CAPITAL ACCOUNT24Capital account; original39FINANCIAL ACCOUNT25Financial account40INTERNATIONAL INVESTMENT POSITION		
9Goods credits: seasonally adjusted2410Goods debits: seasonally adjusted2511Goods credits, chain volume measures: seasonally adjusted2612Goods debits, chain volume measures: seasonally adjusted2713Goods credits, implicit price deflators: seasonally adjusted2814Goods debits, implicit price deflators: seasonally adjusted2915Services credits: original3016Services debits: original3117Services debits: chain volume measures and indexes3218Services credits: chain volume measures and indexes3319Services debits: criginal9921Primary income credits: original9922Primary income edbits: original38CAPITAL ACCOUNT24Capital account: original39FINANCIAL ACCOUNT25Financial account40INTERNATIONAL INVESTMENT POSITION		
10Goods debits: seasonally adjusted2511Goods credits, chain volume measures: seasonally adjusted2612Goods debits, chain volume measures: seasonally adjusted2713Goods credits, implicit price deflators: seasonally adjusted2814Goods debits, implicit price deflators: seasonally adjusted2915Services credits: original3016Services credits: original3117Services, summary: seasonally adjusted and trend estimates3218Services credits: chain volume measures and indexes3319Services debits: original9921Primary income credits: original9922Primary income credits: original38CAPITAL ACCOUNT3824Capital account: original39FINANCIAL ACCOUNT401725Financial account40INTERNATIONAL INVESTMENT POSITION		
11Goods credits, chain volume measures: seasonally adjusted2612Goods debits, chain volume measures: seasonally adjusted2713Goods credits, implicit price deflators: seasonally adjusted2814Goods debits, implicit price deflators: seasonally adjusted2915Services credits: original3016Services debits: original3117Services debits: original3118Services credits: chain volume measures and indexes3319Services debits: original9921Primary income credits: original9922Primary income credits: original9923Secondary income: original38CAPITAL ACCOUNT3924Capital account: original39FINANCIAL ACCOUNT40INTERNATIONAL INVESTMENT POSITION		
12Goods debits, chain volume measures: seasonally adjusted2713Goods credits, implicit price deflators: seasonally adjusted2814Goods debits, implicit price deflators: seasonally adjusted2915Services credits: original3016Services credits: original3117Services, summary: seasonally adjusted and trend estimates3218Services credits: chain volume measures and indexes3319Services debits: chain volume measures and indexes3420Primary income credits: original9921Primary income credits: original9922Primary income : seasonally adjusted and trend estimates3723Secondary income: original38CAPITAL ACCOUNT24Capital account: original39FINANCIAL ACCOUNT25Financial account40INTERNATIONAL INVESTMENT POSITION		
13Goods credits, implicit price deflators: seasonally adjusted2814Goods debits, implicit price deflators: seasonally adjusted2915Services credits: original3016Services debits: original3117Services, summary: seasonally adjusted and trend estimates3218Services credits: chain volume measures and indexes3319Services debits: criginal9921Primary income credits: original9922Primary income debits: original9923Secondary income: seasonally adjusted and trend estimates3723Secondary income: original39FINANCIAL ACCOUNT24Capital account: original39FINANCIAL ACCOUNT25Financial account40INTERNATIONAL INVESTMENT POSITION		
14Goods debits, implicit price deflators: seasonally adjusted2915Services credits: original3016Services debits: original3117Services, summary: seasonally adjusted and trend estimates3218Services credits: chain volume measures and indexes3319Services debits: chain volume measures and indexes3420Primary income credits: original9921Primary income credits: original9922Primary income debits: original9923Secondary income: original38CAPITAL ACCOUNT3924Capital account: original39FINANCIAL ACCOUNT25Financial account40INTERNATIONAL INVESTMENT POSITION		
15Services credits: original3016Services debits: original3117Services, summary: seasonally adjusted and trend estimates3218Services credits: chain volume measures and indexes3319Services debits: chain volume measures and indexes3420Primary income credits: original9921Primary income credits: original9922Primary income seasonally adjusted and trend estimates3723Secondary income: original38CAPITAL ACCOUNT3924Capital account: original39FINANCIAL ACCOUNT40INTERNATIONAL INVESTMENT POSITION		
16Services debits: original3117Services, summary: seasonally adjusted and trend estimates3218Services credits: chain volume measures and indexes3319Services debits: chain volume measures and indexes3420Primary income credits: original9921Primary income credits: original9922Primary income debits: original9923Secondary income: original3723Secondary income: original38CAPITAL ACCOUNT3924Capital account: original39FINANCIAL ACCOUNT4025Financial account40INTERNATIONAL INVESTMENT POSITION		14 Goods debits, implicit price deflators: seasonally adjusted
17Services, summary: seasonally adjusted and trend estimates3218Services credits: chain volume measures and indexes3319Services debits: chain volume measures and indexes3420Primary income credits: original9921Primary income debits: original9922Primary income debits: original9923Secondary income: seasonally adjusted and trend estimates3723Secondary income: original38CAPITAL ACCOUNT24Capital account: original39FINANCIAL ACCOUNT25Financial account40INTERNATIONAL INVESTMENT POSITION		15 Services credits: original 30
18Services credits: chain volume measures and indexes3319Services debits: chain volume measures and indexes3420Primary income credits: original9921Primary income debits: original9922Primary income: seasonally adjusted and trend estimates3723Secondary income: original38CAPITAL ACCOUNT24Capital account: original39FINANCIAL ACCOUNT25Financial account40INTERNATIONAL INVESTMENT POSITION		16 Services debits: original
19Services debits: chain volume measures and indexes3420Primary income credits: original9921Primary income debits: original9922Primary income: seasonally adjusted and trend estimates3723Secondary income: original38CAPITAL ACCOUNT24Capital account: original39FINANCIAL ACCOUNT25Financial account40INTERNATIONAL INVESTMENT POSITION		17 Services, summary: seasonally adjusted and trend estimates
20Primary income credits: original9921Primary income debits: original9922Primary income: seasonally adjusted and trend estimates3723Secondary income: original38CAPITAL ACCOUNT24Capital account: original39FINANCIAL ACCOUNT25Financial account40INTERNATIONAL INVESTMENT POSITION		18 Services credits: chain volume measures and indexes
21Primary income debits: original9922Primary income: seasonally adjusted and trend estimates3723Secondary income: original38CAPITAL ACCOUNT24Capital account: original39FINANCIAL ACCOUNT3925Financial account40INTERNATIONAL INVESTMENT POSITION		19 Services debits: chain volume measures and indexes
22 Primary income: seasonally adjusted and trend estimates 37 23 Secondary income: original 38 CAPITAL ACCOUNT 24 Capital account: original 39 FINANCIAL ACCOUNT 25 Financial account 40 INTERNATIONAL INVESTMENT POSITION 40		20 Primary income credits: original
23 Secondary income: original 38 CAPITAL ACCOUNT 24 Capital account: original 39 FINANCIAL ACCOUNT 25 Financial account 40 INTERNATIONAL INVESTMENT POSITION 40		21 Primary income debits: original
CAPITAL ACCOUNT 24 Capital account: original 39 FINANCIAL ACCOUNT 25 Financial account 40 INTERNATIONAL INVESTMENT POSITION		22 Primary income: seasonally adjusted and trend estimates
 24 Capital account: original		23 Secondary income: original
FINANCIAL ACCOUNT 25 Financial account		CAPITAL ACCOUNT
25 Financial account		24 Capital account: original
25 Financial account		
20 roreign assets		
		20 Foreign assets
	ABS • E	BALANCE OF PAYMENTS AND INTERNATIONAL INVESTMENT POSITION • 5302.0 • SEP QTR 2009

CONTENTS *continued*

TABLES continued

page

INTER	NATIONAL INVESTMENT POSITION continued
27	Foreign liabilities
28	Levels of foreign assets
29	Levels of foreign liabilities
FORE	IGN DEBT
30	Foreign debt levels
31	Gross external debt liabilities: levels
32	Currency and residual maturity of foreign debt
SUPP	LEMENTARY INFORMATION
33	Exchange rates
34	Foreign assets and liabilities: by industry
35	Selected international accounts ratios
36	Summary of revisions
HISTC	DRICAL SERIES
37	Balance of payments, historical summary: original
38	Balance of payments, historical summary: seasonally adjusted
39	International investment position, historical summary: original
OTHER INFORMATION	
Explan	atory notes
APPENDICES	
Appen	dix - Related articles

APPENDICES

.

Appondix Delated articles		-
Appendix - Related articles	 •	/

4 ABS • BALANCE OF PAYMENTS AND INTERNATIONAL INVESTMENT POSITION • 5302.0 • SEP QTR 2009

TIME SERIES DATA

TIME SERIES DATA	Data available free on the ABS web site www.abs.gov.au from the Downloads tab of this issue include longer time series of most tables contained in this publication as well as the spreadsheets listed below:
	51 Balance of payments: summary, original - Financial year
	52 International investment position by net foreign equity and net foreign debt - Financial year
	53 International investment position by foreign assets by equity and debt - Financial year
	54 International investment position by foreign liabilities by equity and debt - Financial year
	56 Goods and services: chain volume measures and indexes, original - Financial year
	57 Goods credits: original - Financial year
	58 Goods debits: original - Financial year
	63 Goods credits: implicit price deflators (Index numbers) - Financial year
	64 Goods debits: implicit price deflators (Index numbers) - Financial year
	65 Services credits: original - Financial year
	66 Services debits: original - Financial year
	68 Services credits: chain volume measures and implicit price deflators (Index numbers)-Financialyear
	69 Services debits: chain volume measures and implicit price deflators (Index numbers)-Financialyear
	70 Primary income credits: original - Financial year
	71 Primary income debits: original - Financial year
	73 Secondary income: original - Financial year
	74 Capital account - Financial year
	75 Financial Account - Financial year
	76 International investment: foreign assets - Financial year
	77 International investment: foreign liabilities - Financial year
	78 International investment: levels of foreign assets - Financial year
	79 International investment: levels of foreign liabilities - Financial year
	80 International investment: foreign debt levels at the end of period - Financial year
	81 International investment: gross external debt liabilities - Financial year

- 83 Balance of payments: exchange rates Financial year
- 84 International investment: foreign assets and liabilities: by Industry Financial year

TIME SERIES DATA continued

.

.

.

TIME SERIES DATA	85 Balance of payments: ratios of current account measures to GDP - Financial year
continued	89 International investment position: historical summary - Financial year
	96 Quarterly combined current price seasonal adjustment factors and forward factors for 4 quarters
	101 Merchandise exports by SITC division on a Balance of payments basis, chain volume measures
	102 Merchandise exports by SITC division on a Balance of payments basis, implicit price deflators
	103 Merchandise exports by SITC division and section on a Recorded trade basis, chain volume measures
	104 Merchandise exports by SITC division and section on a Recorded trade basis, implicit price deflators
	105 Merchandise imports by End-Use categories on a Balance of payments basis, chain volume measures
	106 Merchandise imports by End-Use categories on a Balance of payments basis, implicit price deflators
	107 Merchandise imports by SITC division and section on a Recorded trade basis, chain volume measures
	108 Merchandise imports by SITC division and section on a Recorded trade basis, implicit price deflators
	109 Services credits and debits, chain volume measures
	110 Services credits and debits, implicit price deflators
	111 Balance of payments: current account transactions, seasonally adjusted and trend estimates (percentage change) - Quarter
	112 Balance of payments: goods and services, implicit price deflators, original (index) - Quarter
	113 Balance of payments: original and seasonally adjusted chain volume measures and indexes (percentage change) - Quarter
	114 Balance of payments: goods credits, chain volume measures, original - Quarter
	115 Balance of payments: goods debits, chain volume measures, original - Quarter
	116 Balance of payments: services credits and debits, current prices, original and seasonally adjusted - Quarter
	117 International investment: foreign assets, by direction and type of investment - Quarter
	118 International investment: foreign liabilities, by direction and type of investment - Quarter

119 International investment: foreign debt transactions - Quarter

.

TIME SERIES DATA continued

TIME SERIES DATA continued

120 International investment: interest income on foreign debt - Quarter

214 Balance of payments: goods credits, chain volume measures, original - Financial year

215 Balance of payments: goods debits, chain volume measures, original - Financial year

216 Balance of payments: services credits and debits, current prices and chain volume measures, original - Financial year

217 International investment: foreign assets, by direction and type of investment - Financial year

218 International investment: foreign liabilities, by direction and type of investment - Financial year

219 International investment: foreign debt transactions - Financial year

220 International investment: interest income on foreign debt - Financial year

ANALYSIS AND COMMENTS

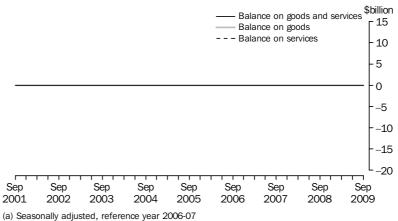
BALANCE OF PAYMENTS

CURRENT ACCOUNT	The trend estimate of the balance on current account for
	where:
	• the primary income deficit fell \$Xm (X%) to \$Xm
	■ the secondary income deficit rose \$Xm (X%) to \$Xm.
	In seasonally adjusted current price terms, the current account deficit fell \$Xm (X%) to \$Xm between where:
	 the goods and services surplus rose \$Xm (X%) to \$Xm
	■ the primary income deficit fell \$Xm (X%) to \$Xm
	■ the secondary income deficit rose \$Xm (X%) to \$Xm.
Goods and Services	The trend estimate of the balance on goods and services at current prices was a surplus
	of Xm, an increase of \$Xm (X%) on the June quarter 2009 surplus.
	In seasonally adjusted terms, the balance on goods and services was a surplus of \$Xm, an
	increase of \$Xm (X%) on the June quarter 2009 surplus where:
	the net goods surplus rose \$Xm (X%) to \$Xm
	there was a turnaround in net services of \$Xm resulting in a surplus of \$Xm.
	The increase in the seasonally adjusted goods surplus resulted from the decrease in
	goods debits (imports), down \$Xm (X%) outweighing the decrease in goods credits
	(exports), down \$Xm (X%).
	Contributing to the decrease in goods credits was non-rural goods, down \$Xm (X%) in
	seasonally adjusted terms, partly offset by increases in rural goods, up \$Xm (X%) and in
	all other goods, up \$Xm (X%).
	Contributing to the decrease in seasonally adjusted goods debits were:
	 intermediate and other merchandise goods, down \$Xm (X%)
	 consumption goods, down \$Xm (X%)
	■ capital goods, down \$Xm (X%).
	Partly offsetting these decreases was a rise in seasonally adjusted other goods, up \$Xm (X%).
	The surplus on services of \$Xm was a turnaround of \$Xm on the June quarter 2009 deficit of \$Xm. Services credits rose \$Xm (X%) and services debits fell \$Xm (X%).
	In seasonally adjusted volume terms, the deficit on goods and services was \$Xm, a
	decrease of XM (X%) on the XM deficit recorded in the June quarter 2009. The net
	deficit on goods fell \$Xm (X%) to \$Xm. Goods credits rose \$Xm (X%) and goods debits
	fell \$Xm (X%). The net services balance was a surplus of \$Xm, an increase of \$Xm (X%) on the June quarter 2009.
	The decrease of \$Xm in the deficit on goods and services in seasonally adjusted volume
	terms is expected to add X percentage points to growth in the September quarter 2009

terms is expected to add X percentage points to growth in the September quarter 2009 volume measure of GDP, assuming no significant revision to the GDP chain volume estimate for the March quarter 2009.

Goods and Services continued

GOODS AND SERVICES, CHAIN VOLUME MEASURES(a)



Goods Credits

The trend estimate of goods credits rose \$Xm (X%) to \$Xm in the September quarter 2009.

In seasonally adjusted terms at current prices, goods credits fell \$Xm (X%) to \$Xm.

Exports of rural goods, in seasonally adjusted terms at current prices, rose \$Xm (X%) to \$Xm, with volumes up X% and prices down X%. The increases were in:

- cereal grains & cereal preparations, up \$Xm (X%), with volumes up X% and prices down X%
- other rural, up \$Xm (X%), with volumes up X% and prices down X%.

Exports of non-rural goods, in seasonally adjusted terms at current prices, fell \$Xm(X%) to \$Xm, with volumes down X% and prices down X%. The largest decreases were in:

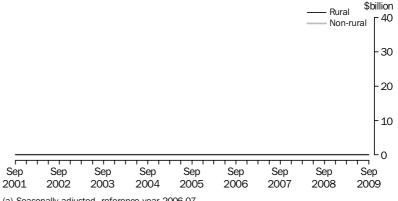
- coal, coke and briquettes, down \$Xm (X%), with volumes down X% and prices down X%
- other mineral fuels, down \$Xm (X%), with volumes up X% and prices down X%
- metals (excluding non-monetary gold), down \$Xm (X%), with prices down X%
- transport equipment, down \$Xm (X%), with volumes down X% and prices up X%
- other non-rural (including sugar and beverages), down \$Xm (X%), with volumes up X% and prices down X%.

Partly offsetting these decreases was the metal ores and minerals component, up \$Xm (X%) with volumes up X% and prices down X%.

Exports of other goods, in seasonally adjusted terms at current prices, rose \$Xm (X%) to \$Xm. The main contributor to this increase was the non-monetary gold component, up \$Xm (X%), with volumes up X% and prices up X%.

Goods Credits continued

GENERAL MERCHANDISE CREDITS, CHAIN VOLUME MEASURES(a)



(a) Seasonally adjusted, reference year 2006-07

Goods Debits

The trend estimate of goods debits fell \$Xm (X%) to \$Xm in the September quarter 2009.

In seasonally adjusted current price terms, goods debits fell \$Xm (X%) to \$Xm.

Imports of consumption goods, in seasonally adjusted terms at current prices, fell \$Xm (X%) to \$Xm, with volumes down X% and prices up X%. All components contributed to this fall with the largest decrease in the non-industrial transport equipment component, down \$Xm (X%) with volumes down X% and prices up X%.

Imports of capital goods, in seasonally adjusted terms at current prices, fell \$Xm (X%) to \$Xm, with volumes down X% and prices up X%. A change in the classification of civil aircraft and other commodities subject to confidentiality restrictions has contributed to an increase in capital goods n.e.s. (up \$Xm) and a decrease in civil aircraft (down \$Xm). These two series should be interpreted with caution.

The largest decreases in other capital components were in:

- industrial transport equipment n.e.s., down \$Xm (X%), with volumes down X% and prices up X%
- ADP equipment, down \$Xm (X%), with volumes down X% and prices down X%.

Partly offsetting these decreases was the increase in the telecommunications equipment component, up \$Xm (X%), with volumes up X% and prices down X%.

Imports of intermediate and other merchandise goods, in seasonally adjusted terms at current prices, fell \$Xm (X%) to \$Xm, with volumes down X% and prices down X%. All components contributed to this fall with the largest decreases in:

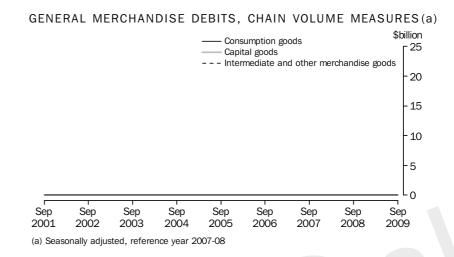
- fuels and lubricants, down \$Xm (X%), with volumes down X% and prices down X%
- processed industrial supplies n.e.s., down \$Xm (X%), with volumes down X% and prices down X%
- iron and steel, down \$Xm (X%), with volumes down X%
- parts for transport equipment, down \$Xm (X%), with volumes down X% and prices up X%
- organic and inorganic chemicals, down \$Xm (X%), with volumes down X% and prices down X%.



ANALYSIS AND COMMENTS continued

Goods Debits continued

Imports of other goods, in seasonally adjusted terms at current prices, rose \$Xm (X%) to \$Xm. The largest increase was in the non-monetary gold component, up \$Xm (X%), with volumes up X% and prices up X%.



Services

The trend estimate of net services at current prices was a surplus of \$Xm, a turnaround of \$Xm on the revised June quarter 2009 deficit of \$Xm.

In seasonally adjusted terms at current prices, net services recorded a surplus of \$Xm, a turnaround of \$Xm on the June quarter 2009 deficit of \$Xm.

Services credits, in seasonally adjusted terms at current prices, rose \$Xm (X%) to \$Xm, with volumes up X%. The increases were in:

- travel services, up \$Xm (X%), with volumes up X%
- other services, up \$Xm (X%), with volumes up X% and prices up X%.

Partly offsetting these increases was the transportation services component, down \$Xm (X%), with volumes up X% and prices down X%.

Services debits, in seasonally adjusted terms at current prices, fell \$Xm (X%) to \$Xm, with prices down X%. The transportation services component was down \$Xm (X%), with volumes down X% and prices down X%.

Partly offsetting the fall in transportation services were:

- other services, up \$Xm (X%), with volumes up X% and prices down X%
- travel services, up \$Xm (X%), with volumes up X% and prices down X%.

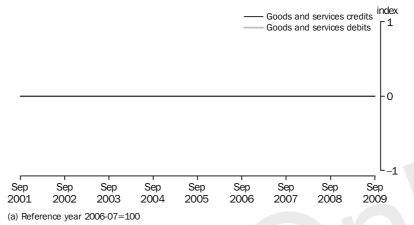
Seasonally adjusted, tourism related services credits rose \$Xm (X%) to \$Xm, and tourism related services debits decreased \$Xm (X%) to \$Xm.

IMPLICIT PRICE DEFLATOR* In seasonally adjusted terms, the implicit price deflator (IPD) for total goods and services credits fell X%. In original terms, it decreased X% and the chain Laspeyres price index for goods and services credits fell X%. In original terms, the IPD for goods credits fell X% and the IPD for services credits rose X%.

IMPLICIT PRICE DEFLATOR* continued

The total goods and services debits IPD fell X% in seasonally adjusted terms. In original terms, it fell X% and the chain Laspeyres price index for goods and services debits fell X%. In original terms, the IPD for goods debits fell X% and the IPD for services debits fell X%.

IMPLICIT PRICE DEFLATOR(a)



In original terms, the implicit price deflator (IPD) for total goods credits fell X% while the chain Laspeyres price index for goods exports fell X%. The export price index (EPI) fell X% during the September quarter 2009. The difference between the IPD and the EPI is driven by the coal, coke and briquettes component, with the IPD for coal, coke and briquettes decreasing X% and the EPI rising X%. The difference in the two measures results from differences in coverage, pricing points and revisions.

In original terms, the implicit price deflator for total goods debits fell X% while the chain Laspeyres price index for goods imports fell X%. The import price index (IPI) fell X% during the September quarter 2009.

Australia's seasonally adjusted terms of trade fell X% to X, with a decrease of X% in the IPD for goods and services credits and a decrease of X% in the goods and services debits IPD. The trend estimate of the terms of trade decreased X% to X.

* In this commentary movements in indexes, other than EPI and IPI, are based on data to four decimal places.

The trend estimate of the net primary income deficit decreased \$Xm (X%) to \$Xm in the September quarter 2009.

In seasonally adjusted terms the net primary income deficit decreased \$Xm (X%) to \$Xm. Primary income debits decreased \$Xm (X%) to \$Xm and primary income credits decreased \$Xm (X%) to \$Xm. The main contributors to the decrease in primary income debits were: a \$Xm (X%) decrease in direct investment liabilities, income on equity and investment fund shares; a \$Xm (X%) decrease in portfolio investment liabilities, investment income on equity and investment fund shares; and a \$Xm (X%) decrease in income on other investment liabilities. The main contributors to the decrease in primary income credits were: a decrease of \$Xm (X%) in direct investment assets, income on

Terms of Trade*

Relationship to IPI and

EPI*

Primary Income

12 ABS • BALANCE OF PAYMENTS AND INTERNATIONAL INVESTMENT POSITION • 5302.0 • SEP QTR 2009

Primary Income continued

Secondary Income

CAPITAL AND FINANCIAL

Capital Account

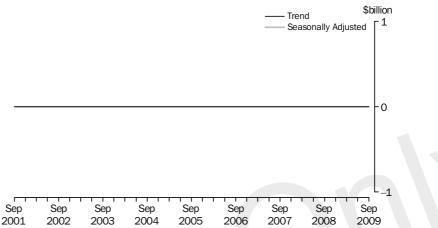
Financial Account

ACCOUNT

equity and investment fund shares ; a \$Xm (X%) decrease in portfolio investment assets, interest; and a \$Xm (X%) decrease in income on other investment assets.

In original terms the net primary income deficit fell \$Xm (X%) to \$Xm in the September quarter 2009. Primary income credits decreased \$Xm (X%) to \$Xm. Primary income debits decreased \$Xm (X%) to \$Xm.

NET PRIMARY INCOME



In seasonally adjusted terms, the net secondary income deficit was \$Xm, an increase of \$Xm (X%) on the \$Xm deficit recorded in June quarter 2009. Secondary income credits fell \$Xm (X%) and secondary income debits fell \$Xm (X%) in the September quarter 2009.

In original terms, the capital account surplus was \$Xm, up \$Xm (X%) on the June quarter 2009 surplus. Capital transfer credits rose \$Xm (X%) to \$Xm and capital transfer debits fell \$Xm (X%) to \$Xm. Net acquisition/disposal of non-produced, nonfinancial assets was balanced after a deficit of \$Xm in June quarter 2009.

The balance on financial account recorded a net inflow of \$Xb, with a \$Xb inflow of equity and a \$Xb outflow of debt.

The financial account surplus fell by \$Xb from \$Xb in the June quarter 2009 to \$Xb in the September quarter 2009 in line with the fall in the current account deficit from \$Xb last quarter to \$Xb this quarter.

Net transactions in long term debt issues by Australian depository corporations rose, from \$Xb in June quarter 2009 to \$Xb in the September quarter 2009, while net transactions in short term debt maturities by Australian depository corporations fell from \$Xb in June quarter 2009 to \$Xb in September quarter 2009.

Direct investment liabilities recorded an inflow of \$Xb in the September quarter 2009, a decrease of \$Xb on the June quarter 2009 inflow of \$Xb. Australia's direct investment assets recorded an outflow of \$Xb, a decrease of \$Xb on the previous quarter's outflow of \$Xb. In net terms, direct investment recorded an outflow of \$Xb in the September quarter 2009, a turn around of \$Xb compared to an inflow of \$Xb in the June quarter 2009.

transaction

Financial Account continued

Portfolio investment recorded a net inflow of \$Xb, a turnaround of \$Xb on the net outflow of \$Xb in the June quarter 2009. This was driven by an increase of \$Xb in portfolio investment debt securities liabilities and \$Xb in portfolio investment equity securities liabilities.

Other investment recorded a net outflow of \$Xb, a turnaround of \$Xb on the net inflow of \$Xb in the previous quarter.

Reserve assets recorded a net outflow of \$Xb, a decrease of \$Xb on the previous quarter's net outflow of \$Xb.

INTERNATIONAL INVESTMENT POSITION

INTERNATIONAL INVESTMENT Australia's net international investment position at 30 September 2009 was a net foreign liability of Xb, up Xb (X%) on 30 June 2009. The increase consisted of:

- price changes of \$Xb
- net transactions of \$Xb
- exchange rate changes of \$Xb.

During the September quarter 2009 Australia's net foreign equity liability increased \$Xb (X%) to \$Xb. The increase was due to price changes of \$Xb, net transactions of \$Xb and exchange rate changes of \$Xb.

Australia's net foreign debt liability decreased \$Xb (X%) to \$Xb. The decrease was due to net transactions of -\$Xb, price changes of -\$Xb and exchange rate changes of -\$Xb.



	2006–07	2007–08	2008–09	Jun Qtr 2008	Sep Qtr 2008	Dec Qtr 2008	Mar Qtr 2009	Jun Qtr 2009	Sep Qtr 2009
	\$m	\$m	\$m	\$m	\$m	\$m	\$m	\$m	\$m
		• • • • • • • •		• • • • • • • •			• • • • • • • •		
ENT ACCOUNT	_	_	_	_	—	_	_	_	_
s and Services	_	—	_	—	—	_	—	—	_
edits bits	_	_	_	_	_	_	_	_	_
Goods	_	_	_	_	_	_	_	_	_
Credits	—	_	—	_	_	_	—	—	_
Debits	—	—	—	—	—	—	—	—	—
Services	—	—	—	—	—	—	—	—	—
Credits	—	—	—	—	—	—	—	—	—
Debits	_	_	_	_	_	_	_	_	_
y income	—	—	_	—	—	—	—	—	—
dits	—	—	—	—	—	—	—	—	—
bits	_	_	_	_	_	_	_	_	_
dary income	—	—	—	—	—	—	—	—	—
dits bits	_	_	_	_	_	_	_	_	
	_	_	_	_	_	_	—	—	
L AND FINANCIAL									
UNT	_	_	—	_	_	—	-	=	
account acquisitions/disposals of	_	_	_	—	—	-	_	-	-
n-produced non-financial									
ssets Credits	_	_		_	_				
Debits	_	_		<u> </u>					_
tal transfers									
Credits	_	_		I		_	_	_	_
Debits	_	-	_	_		_	_	_	_
al account				_	_	_	_	_	_
ct investment		_			_	_	_	_	_
Assets	-	—		—	—	—	_	_	_
iabilities	-	—	-	—	—	—	—	—	—
folio investment		_	—	_	—	—	_	_	_
ssets	-	_	_	—	—	—	—	—	—
abilities	_	—	—	—	—	—	—	—	—
ncial derivatives	_	_	_	_	_	_	_	_	_
ssets	—	—	—	—	—	—	—	—	—
abilities	_	—	_	—	—	—	_	_	_
r investment	_	—	_	_	_	—	—	—	_
issets	_	_	_	_	_	_	_	_	_
Liabilities	_	_	_	_	_	_	_	_	_
erve assets	—	_	_	_	_	_	—	—	_
RORS AND OMISSIONS	_	_		_	_	_	_	_	_

INTERNATIONAL INVESTMENT POSITION(a): By Net Foreign Equity and Net Foreign Debt

CHANGES IN POSITION REFLECTING Position at Position at beginning Price Exchange Other end of of period Transactions changes rate changes adjustments period Period \$m \$m \$m \$m \$m \$m NET INTERNATIONAL INVESTMENT POSITION 2006-07 2007-08 2008-09 2007-2008 June 2008-2009 September December March June 2009-2010 September NET FOREIGN EQUITY 2006-07 2007-08 2008-09 2007-2008 June 2008-2009 September December March June 2009-2010 September NET FOREIGN DEBT 2006-07 2007-08 2008-09 2007-2008 June 2008-2009 September December March June 2009-2010 September . nil or rounded to zero (including null cells) (a) For sign conventions, see paragraphs 3 to 5 of the Explanatory Notes.

FOREIGN ASSETS(a)(b)(c): By Equity and Debt

.

CHANGES IN POSITION REFLECTING Position at Position at beginning Price Exchange Other end of of period Transactions period changes rate changes adjustments Period \$m \$m \$m \$m \$m \$m TOTAL FOREIGN ASSETS 2006-07 2007-08 _ 2008-09 2007-2008 June 2008-2009 September December March June 2009-2010 September FOREIGN ASSETS - EQUITY 2006-07 2007-08 _ _ 2008-09 2007-2008 June 2008-2009 September December March June 2009-2010 September FOREIGN ASSETS - DEBT 2006-07 2007-08 2008-09 2007-2008 June 2008-2009 September December March June 2009-2010 September nil or rounded to zero (including null cells)

(a) For sign conventions, see paragraphs 3 to 5 of the Explanatory Notes.

(b) Assets include claims of Australian direct investment enterprises on direct investors abroad, which are classified as part of direct investment in Australia. See paragraph 16 of the Explanatory Notes.

(c) For information about the quality of data for the latest quarter, see paragraph 7 of the Explanatory Notes.

FOREIGN LIABILITIES(a)(b)(c): By Equity and Debt

CHANGES IN POSITION REFLECTING Position at Position at beginning Price Exchange Other end of of period Transactions period changes rate changes adjustments Period \$m \$m \$m \$m \$m \$m TOTAL FOREIGN LIABILITIES 2006-07 2007-08 2008-09 2007-2008 June 2008-2009 September December March June 2009-2010 September FOREIGN LIABILITIES - EQUITY 2006-07 2007-08 2008-09 2007-2008 June 2008-2009 September December March June 2009-2010 September FOREIGN LIABILITIES - DEBT 2006-07 2007-08 2008-09 2007-2008 June 2008-2009 September December March June 2009-2010 September nil or rounded to zero (including null cells)

. . . .

(a) For sign conventions, see paragraphs 3 to 5 of the Explanatory Notes.

(b) Liabilities include liabilities of Australian direct investors to direct investment enterprises abroad, which are classified as part of direct investment abroad. See paragraph 16 of the Explanatory Notes.

(c) For information about the quality of data for the latest quarter, see paragraph 7 of the Explanatory Notes.

$\label{eq:current} {\tt CURRENT} \ {\tt ACCOUNT} \ {\tt TRANSACTIONS} (a): \ {\tt Seasonally} \ {\tt Adjusted} \ {\tt and} \ {\tt Trend} \ {\tt Estimates}$

	Jun Qtr 2008	Sep Qtr 2008	Dec Qtr 2008	Mar Qtr 2009	Jun Qtr 2009	Sep Qtr 2009
	\$m	\$m	\$m	\$m	\$m	\$m
SEASONAL	LY ADJU	STED		• • • • • • •		
URRENT ACCOUNT						
oods and Services	_	_	_	_	_	_
Credits	_	_	_	_	_	_
Debits	_	_	_	_	_	_
Goods	_	_	_	_	_	_
Credits		_	_	_	_	_
Rural goods(b)	_	_	_	_	_	_
Non-rural goods(b)	_	_	_	_	_	_
Net exports of goods under merchanting	_	_	_	_	_	_
Non-monetary gold	_	_	_	_	_	_
Debits	_	_	_	_	_	_
Consumption goods		_	_		_	_
Capital goods		_	_		_	_
Intermediate and other merchandise goods		_	_	_	_	_
Non-monetary gold		_	_	_	_	_
Services						
	_	_	_	_	_	_
Credits Debits	_	_	_	_	_	
			_			
rimary income	_	_	_	—	—	—
Credits	—	—	—	—	—	—
Debits	_	—	_	_	—	—
econdary income	_	_	_	-		
Credits(c)	-	-	_	—	_	_
Debits	—	-	_	—	—	_
TREND E	STIMAT	FS				
URRENT ACCOUNT(d)	-	_		_	_	_
oods and Services	—	_	—	_	_	_
Credits	_	-	_	_	_	_
Credits Debits	-			_		
Credits Debits Goods				 	 	
Credits Debits Goods Credits	 		 		 	
Credits Debits Goods Credits Rural goods(b)			 			
Credits Debits Goods Credits Rural goods(b) Non-rural goods(b)						
Credits Debits Goods Credits Rural goods(b) Non-rural goods(b) Net exports of goods under merchanting			- - - - - -		- - - - -	
Credits Debits Goods Credits Rural goods(b) Non-rural goods(b) Net exports of goods under merchanting Non-monetary gold						
Credits Debits Goods Credits Rural goods(b) Non-rural goods(b) Net exports of goods under merchanting Non-monetary gold Debits						
Credits Debits Goods Credits Rural goods(b) Non-rural goods(b) Net exports of goods under merchanting Non-monetary gold Debits Consumption goods						
Credits Debits Goods Credits Rural goods(b) Non-rural goods(b) Net exports of goods under merchanting Non-monetary gold Debits Consumption goods Capital goods						
Credits Debits Goods Credits Rural goods(b) Non-rural goods(b) Net exports of goods under merchanting Non-monetary gold Debits Consumption goods Capital goods Intermediate and other merchandise goods						
Credits Debits Goods Credits Rural goods(b) Non-rural goods(b) Net exports of goods under merchanting Non-monetary gold Debits Consumption goods Capital goods						
Credits Debits Goods Credits Rural goods(b) Non-rural goods(b) Net exports of goods under merchanting Non-monetary gold Debits Consumption goods Capital goods Intermediate and other merchandise goods						
Credits Debits Goods Credits Rural goods(b) Non-rural goods(b) Net exports of goods under merchanting Non-monetary gold Debits Consumption goods Capital goods Intermediate and other merchandise goods Non-monetary gold						
Credits Debits Goods Credits Rural goods(b) Non-rural goods(b) Net exports of goods under merchanting Non-monetary gold Debits Consumption goods Capital goods Intermediate and other merchandise goods Non-monetary gold Services						
Credits Debits Goods Credits Rural goods(b) Non-rural goods(b) Net exports of goods under merchanting Non-monetary gold Debits Consumption goods Capital goods Intermediate and other merchandise goods Non-monetary gold Services Credits Debits						
Credits Debits Goods Credits Rural goods(b) Non-rural goods(b) Net exports of goods under merchanting Non-monetary gold Debits Consumption goods Capital goods Intermediate and other merchandise goods Non-monetary gold Services Credits Debits rimary income						
Credits Debits Goods Credits Rural goods(b) Non-rural goods(b) Net exports of goods under merchanting Non-monetary gold Debits Consumption goods Capital goods Intermediate and other merchandise goods Non-monetary gold Services Credits Debits rimary income Credits						
Credits Debits Goods Credits Rural goods(b) Non-rural goods(b) Net exports of goods under merchanting Non-monetary gold Debits Consumption goods Capital goods Intermediate and other merchandise goods Non-monetary gold Services Credits Debits rimary income Credits Debits						
Credits Debits Goods Credits Rural goods(b) Non-rural goods(b) Net exports of goods under merchanting Non-monetary gold Debits Consumption goods Capital goods Intermediate and other merchandise goods Non-monetary gold Services Credits Debits rimary income Credits Debits econdary income						
Credits Debits Goods Credits Rural goods(b) Non-rural goods(b) Net exports of goods under merchanting Non-monetary gold Debits Consumption goods Capital goods Intermediate and other merchandise goods Non-monetary gold Services Credits Debits rimary income Credits Debits econdary income Credits						
Credits Debits Goods Credits Rural goods(b) Non-rural goods(b) Net exports of goods under merchanting Non-monetary gold Debits Consumption goods Capital goods Intermediate and other merchandise goods Non-monetary gold Services Credits Debits rimary income Credits Debits econdary income						

(b) For all time periods, estimates for sugar, sugar preparations and honey are included in 'Non-rural goods'.

(c) In using this seasonally adjusted series, care should be exercised because of the difficulties associated with reliably estimating the seasonal pattern.

(d) A trend break of \$0.5b has been applied to Capital goods debits and related aggregates in December quarter 2008. This trend break will be reassessed when sufficient observations become available. Recent quarters should be used with caution.

Jun Qtr Sep Qtr Dec Qtr Mar Qtr Jun Qtr Sep Qtr 2006-07 2007-08 2008-09 2008 2008 2008 2009 2009 2009 CHAIN VOLUME MEASURES - ORIGINAL (\$M) **Goods and Services** Credits Goods Services Debits Goods Services CHAIN VOLUME MEASURES - SEASONALLY ADJUSTED (\$M) **Goods and Services** Credits • • _ Goods Services Debits Goods Services IMPLICIT PRICE DEFLATORS - SEASONALLY ADJUSTED (INDEX) **Goods and Services** Credits Goods Services Debits Goods Services CHAIN LASPEYRES PRICE INDEXES - ORIGINAL (INDEX) **Goods and Services** Credits Goods Services Debits Goods Services TERMS OF TRADE - SEASONALLY ADJUSTED (INDEX)(c) **Goods and Services** Goods _ Services TERMS OF TRADE - TREND ESTIMATES (INDEX) **Goods and Services** Goods Services not applicable (b) Reference year for chain volume measures, price and term of nil or rounded to zero (including null cells) trade indexes is 2007-08. See paragraphs 12 to 15 of the For sign conventions, see paragraphs 3 to 5 of the Explanatory Explanatory Notes. (a)

Notes.

 Quarterly figures are derived from seasonally adjusted data. Annual series are derived from original data.

GOODS CREDITS: Original

	2006–07	2007–08	2008-09	Jun Qtr 2007	Sep Qtr 2008	Dec Qtr 2008	Mar Qtr 2009	Jun Qtr 2009	Sep Qtr 2009	
	\$m	\$m	\$m	\$m	\$m	\$m	\$m	\$m	\$m	
	• • • • • • • •	• • • • • • •	• • • • • • • •		• • • • • • •	• • • • • • •				
GOODS CREDITS	—	—	_	—	—	_	_	—	—	
General Merchandise	_	_	_	_		_	_	_	_	
Rural goods	_	_	_	_	_	_	_	_	_	
Meat and meat preparations	_	—	—	—	—	—	—	—	—	
Cereal grains and cereal preparations	_	_	—	—	—	—	—	—	—	
Wool and sheepskins	—	—	—	—	—	—	—	—	—	
Other rural	—	—	_	_	—	—	—	—	—	
Non-rural goods	_	_	_	_	_	_	_	_	_	
Metal ores and minerals	_	_	_	_	_	_	_	_	_	
Coal, coke and briquettes	_	—	—	—	—	_	—	—	—	
Other mineral fuels	—	—	—	—	—	—	—	—	—	
Metals (excl. non-monetary gold)	-	—	—	—	—	—	—	—	—	
Machinery	_	_	_	_	_	_	_	_	_	
Transport equipment	_	_	_	_	_	_	_	_	_	
Other manufactures	_	_	_	_	_	_	_		_	
Other non-rural (incl. sugar and beverages) Beverages	_	_	_	_	_	_	_	_	_	
Sugar, sugar preparations and honey	_	_	_	_	_	_	_	np	np	
Other	_	_	_	_	_	_	2	np	np	
Goods procured in ports by carriers	_	_	_	_	_	_	—		—	
Net exports of goods under merchanting	_	_	—	—	—		—	—	—	
Goods acquired under merchanting (negative exports)	_	_	—	—	-	-	-	-		
Goods sold under merchanting	—	_	—	—	—	_	—	_	—	
Non-monetary gold	_	-	-	—	—	_		_	_	

.

- nil or rounded to zero (including null cells)

np not available for publication but included in totals where applicable, unless otherwise indicated

. .

.

GOODS DEBITS(a): Original

.

GOODS DEBITSGeneral MerchandiseConsumption goodsFood and beverages, mainly for consumptionHousehold electrical itemsNon-industrial transport equipment		
General MerchandiseConsumption goodsFood and beverages, mainly for consumptionHousehold electrical itemsNon-industrial transport equipment		
Consumption goods——————Food and beverages, mainly for consumption——————Household electrical items——————Non-industrial transport equipment——————		
Food and beverages, mainly for consumption———= <th< td=""><td></td><td> </td></th<>		
Food and beverages, mainly for consumption———= <th< td=""><td></td><td></td></th<>		
Household electrical items — …		
	· _	_
	·	_
Textiles, clothing and footwear — — — — — — — — — — — —	·	
Toys, books and leisure goods — — — — — — — — — — —		—
Consumption goods n.e.s. — — — — — — — — — —		—
Capital goods	· _	_
Machinery and industrial equipment — — — — — — — — — —		_
ADP equipment		_
Telecommunications equipment — — — — — — — — — —	·	_
Civil aircraft(b) — — na — — na	na na	na
Industrial transport equipment n.e.s. — — — — — — — — — — — —		—
Capital goods n.e.s.(b) — — — — — — — — — —	· –	_
Intermediate and other merchandise goods — — — — — — — — — — —		_
Food and beverages, mainly for industry — — — — — — — — — — —		—
Primary industrial supplies n.e.s		_
Fuels and lubricants — — — — — — — — —		
Parts for transport equipment		—
Parts for ADP equipment — — — — — — — — — —		
Other parts for capital goods — — — — — — — — — — —		-
Organic and inorganic chemicals — — — — — — — — — — — —	- A	_
Paper and paperboard — — — — — — — — — —	·	_
Textile yarn and fabrics — — — — — — — — — — —	·	_
Iron and steel — — — — — — — —	·	—
Plastics	·	—
Processed industrial supplies n.e.s. — — — — — — — — — — — —	·	_
Other merchandise goods(b) — — — — — — — — — — — — —	·	—
Goods procured in ports by carriers — — — — — — — — — — — — — — —	·	_
Non-monetary gold		_

— nil or rounded to zero (including null cells)

na not available

(a) For sign conventions, see paragraphs 3 to 5 of the Explanatory Notes.

(b) From December month 2008, the Civil aircraft series and commodities subject to a 'no commodity details' or 'no value details' restriction are included in Capital goods n.e.s.. From September to November 2008 commodities with these restriction are included in Civil aircraft and for earlier periods are included in Other merchandise goods.

	Jun Qtr 2007	Sep Qtr 2008	Dec Qtr 2008	Mar Qtr 2009	Jun Qtr 2009	Sep Qtr 2009	
	\$m	\$m	\$m	\$m	\$m	\$m	
					• • • • • • •	• • • • • •	
GOODS CREDITS	—	_	_	—	—	—	
General Merchandise	_	_	_	_	_	_	
Rural goods	_	_	_	_	_	_	
Meat and meat preparations	_	_	_	_	_	_	
Cereal grains and cereal preparations	_	_	_	_	_	_	
Wool and sheepskins	—	—	—	—	—	—	
Other rural	—	_	—	—	—	—	
Non-rural goods	_	_	_	_	_	_	
Metal ores and minerals	_	_	_	_	_	_	
Coal, coke and briquettes(a)	_	_	_	_	_	_	
Other mineral fuels(b)	_	_	_	_	_	_	
Metals (excl. non-monetary gold)	_	_	_	_	_	_	
Machinery	—	_	—	—	—	—	
Transport equipment	—	—	—	_	—	—	
Other manufactures	_	_	_	—	_	_	
Other non-rural (incl. sugar and beverages)	—	—	—	—	—	—	
Beverages	—	—	—	_	—	—	
Sugar, sugar preparations and honey	_	_	_	—	np	np	
Other(a)	_	_	_	_	np	np	
Goods procured in ports by carriers	—	—	—	—	_	—	
Net exports of goods under merchanting	_	_	_	_	_		
Non-monetary gold(a)	_	—	_	—	_	—	

nil or rounded to zero (including null cells)

np

(b) In using these seasonally adjusted series, care should be exercised because of the difficulties associated

where applicable, unless otherwise indicated(a) These components are not seasonally adjusted.

not available for publication but included in totals

with reliably estimating the seasonal pattern.

.

	Jun Qtr	Sep Qtr	Dec Qtr	Mar Qtr	Jun Qtr	Sep Qtr
	2008	2008	2008	2009	2009	2009
	\$m	\$m	\$m	\$m	\$m	\$m
		• • • • • • •				
GOODS DEBITS	—	—	—	—	—	—
General Merchandise	_	_	_	_	_	_
Consumption goods	_	_	_	_	_	_
Food and beverages, mainly for consumption	—	—	_	—	—	_
Household electrical items	—	—	—	—	—	—
Non-industrial transport equipment	—	—	_	_	_	—
Textiles, clothing and footwear	_	_	_	_	_	_
Toys, books and leisure goods Consumption goods n.e.s.	_	_	_	_	_	_
	_	_			_	_
Capital goods	_	_	_	_	_	_
Machinery and industrial equipment ADP equipment	_	_	_	_	_	_
Telecommunications equipment	_	_			_	_
Civil aircraft(b)(c)	_	_	_	na	na	na
Industrial transport equipment n.e.s.	_	_	_	_	_	_
Capital goods n.e.s.(c)	_	_	_	_	_	_
Intermediate and other merchandise goods	_	_	_	_	_	_
Food and beverages, mainly for industry	_	_	_	_	-	—
Primary industrial supplies n.e.s.(d)	_	_	_	_	_	
Fuels and lubricants(b)	—	_	_	-	_	
Parts for transport equipment	—	—	—	—	—	-
Parts for ADP equipment	—	—	—	—	_	—
Other parts for capital goods	_	_	_	-	_	
Organic and inorganic chemicals Paper and paperboard					\sim	
Textile yarn and fabrics						_
Iron and steel		-	_	_	_	_
Plastics(d)		_		_	_	_
Processed industrial supplies n.e.s.		_	_	_	_	_
Other merchandise goods(b)(c)	_	—	_	_	_	—
Goods procured in ports by carriers(b)	—	—	—	—	—	—
Non-monetary gold(e)	_	_	_	_	_	_
 — nil or rounded to zero (including null cells) 						

.

na not available

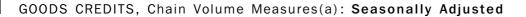
(a) For sign conventions, see paragraphs 3 to 5 of the Explanatory Notes.

(b) These components are not seasonally adjusted.

(c) From December month 2008, the Civil aircraft series and commodities subject to a 'no commodity details' or 'no value details' restriction are included in Capital goods n.e.s.. From September to November 2008 commodities with these restriction are included in Civil aircraft and for earlier periods are included in Other merchandise goods.

(d) In using these seasonally adjusted series, care should be exercised because of the difficulties associated with reliably estimating the seasonal pattern.

(e) From December quarter 1995, this component is not seasonally adjusted.



Jun Qtr Sep Qtr Sep Qtr Dec Qtr Mar Qtr June Qtr 2008 2008 2009 2008 2009 2009 \$m \$m \$m \$m \$m \$m **GOODS CREDITS** General Merchandise Rural goods Meat and meat preparations Cereal grains and cereal preparations _ Wool and sheepskins Other rural Non-rural goods Metal ores and minerals Coal, coke and briquettes(b) Other mineral fuels(c) _ Metals (excl. non-monetary gold) _ Machinery Transport equipment Other manufactures Other non-rural (incl. sugar and beverages) _ **Beverages** Sugar, sugar preparations and honey np np Other(b) np np Goods procured in ports by carriers Net exports of goods under merchanting Non-monetary gold(b)

. . .

(c)

— nil or rounded to zero (including null cells)

(b) These components are not seasonally adjusted.

. . .

.....

np not available for publication but included in totals where applicable, unless otherwise indicated(a) Reference year for chain volume measures is 2007-08.

Reference year for chain volume measures is 2007-08.
 See paragraph 12 of the Explanatory Notes.

In using these seasonally adjusted series, care should be exercised because of the difficulties associated with reliably estimating the seasonal pattern.

. .

.

Jun Qtr Sep Qtr Dec Qtr Mar Qtr Jun Qtr Sep Qtr 2008 2008 2008 2009 2009 2009 \$m \$m \$m \$m \$m \$m **GOODS DEBITS** General Merchandise Consumption goods Food and beverages, mainly for consumption Household electrical items Non-industrial transport equipment Textiles, clothing and footwear Toys, books and leisure goods Consumption goods n.e.s. Capital goods Machinery and industrial equipment ADP equipment Telecommunications equipment Civil aircraft(c)(d) na na na Industrial transport equipment n.e.s. Capital goods n.e.s.(d) Intermediate and other merchandise goods Food and beverages, mainly for industry Primary industrial supplies n.e.s.(e) Fuels and lubricants(c) Parts for transport equipment Parts for ADP equipment Other parts for capital goods Organic and inorganic chemicals(e) Paper and paperboard Textile yarn and fabrics Iron and steel Plastics Processed industrial supplies n.e.s. Other merchandise goods(c)(d) Goods procured in ports by carriers(c) Non-monetary gold(f) nil or rounded to zero (including null cells)

na not available

(a) For sign conventions, see paragraphs 3 to 5 of the Explanatory Notes.

(b) Reference year for chain volume measures is 2007-08. See paragraph 12 of the Explanatory Notes.

(c) These components are not seasonally adjusted.

(d) From December month 2008, the Civil aircraft series and commodities subject to a 'no commodity details' or 'no value details' restriction are included in Capital goods n.e.s.. From September to November 2008 commodities with these restriction are included in Civil aircraft and for earlier periods are included in Other merchandise goods.

(e) In using these seasonally adjusted series, care should be exercised because of the difficulties associated with reliably estimating the seasonal pattern.

(f) From December quarter 1995, this component is not seasonally adjusted.

GOODS CREDITS, Implicit Price Deflators(a)(b): Seasonally Adjusted

.

	2006-07	2007–08	2008-09	Jun Qtr 2008	Sep Qtr 2008	Dec Qtr 2008	Mar Qtr 2009	Jun Qtr 2009	Sep Qtr 2009
	index	index	index	index	index	index	index	index	index
	• • • • • • • •						• • • • • • • •		
GOODS CREDITS	_	_	—	—	_	—	—	—	—
General Merchandise	_	_	_	_	_	_	_	_	_
Rural goods	_	_	_	_	_	_	_	_	_
Meat and meat preparations	_	_	_	_	_	_	_	_	
Cereal grains and cereal preparations	_	_	—	—	—	—	—	—	_
Wool and sheepskins	—	—	—	—	—	—	—	—	
Other rural	—	—	—	—	—	—	—	—	
Non-rural goods	—	—	—	—	—	—	_	_	
Metal ores and minerals	_	_	_	_	_	—	_	_	_
Coal, coke and briquettes	—	—	—	—	—	—	—	—	—
Other mineral fuels	—	—	—	_	—	—	—	_	—
Metals (excl. non-monetary gold)	_	_	_	—	—	_	_	_	
Machinery	_	—	_	—	_	—	—	_	—
Transport equipment Other manufactures	_	_	_	—	_	—	_	_	—
	_	_	_	_	_	_	_		
Other non-rural (incl. sugar and beverages) Beverages			_	_			_		
Sugar, sugar preparations and honey					_	_		np	np
Other	_	_	_	_	_	-		np	np
Goods procured in ports by carriers	_	_	_	_	_		-	_	_
Net exports of goods under merchanting	_	_	_	_	_	_	_	_	_
Non-monetary gold	—	—	_	—	—	_	-	_	-

— nil or rounded to zero (including null cells)

.

np not available for publication but included in totals where applicable, unless

(a) Reference year for price indexes is 2007-08. See paragraph 13 of the

.

otherwise indicated

Explanatory Notes.(b) Quarterly figures are derived from seasonally adjusted data. Annual figures are derived from original data.

GOODS DEBITS, Implicit Price Deflators(a)(b): Seasonally Adjusted

	2006-07 index	2007-08 index	2008-09 index	Jun Qtr 2008 index	Sep Qtr 2008 index	Dec Qtr 2008 index	Mar Qtr 2009 index	Jun Qtr 2009 index	Sep Qtr 2009 index
GOODS DEBITS	_	_	_	_	_	_	_	_	_
General Merchandise	_	_	_	_	_	_	_	_	_
Consumption goods	_	_	_	_	_	_	_	_	_
Food and beverages, mainly for consumption	_	_	_	_	_	_	_	_	_
Household electrical items	_	_	_	_	_	_	_	_	_
Non-industrial transport equipment	—	_		—	_	_	_	—	—
Textiles, clothing and footwear	_	—	—	_	_	—	_	—	_
Toys, books and leisure goods	—	—	—	—	—	—	—	—	—
Consumption goods n.e.s.	—	—	—	_	—	—	—	—	—
Capital goods		_	_	_	_	_	_	_	_
Machinery and industrial equipment	_	_	_	_	_	_	_	_	_
ADP equipment	_	_	_	_	_	_	_	_	_
Telecommunications equipment		_	_		_	_	_	_	_
Civil aircraft(c)	_	—	na	_	_	—	na	na	na
Industrial transport equipment n.e.s.	_	—	—	_	_	—	_	—	
Capital goods n.e.s.(c)	—	—	—	_	—	—	—	—	. –
Intermediate and other merchandise goods	_	_	_	_	_	_	_		
Food and beverages, mainly for industry	_	_	_	_	_	_	_	_	_
Primary industrial supplies n.e.s.	_	_		_	_	-			_
Fuels and lubricants		_	_	_	—	_	—	_	— — ·
Parts for transport equipment		_	_		_	—	—	_	—
Parts for ADP equipment	—	—	—	—	-	—	—	—	
Other parts for capital goods	—	—	—	_		-	-	_	-
Organic and inorganic chemicals	—	_	_	_	—	_	-	—	—
Paper and paperboard	—	—	-	—	—	—	_	—	—
Textile yarn and fabrics	—	-	—	—	_	-	_	_	_
Iron and steel	_	-	_	_	_	_	_	_	_
Plastics	_		-	_	_	_	_	_	_
Processed industrial supplies n.e.s.	—		-	_	_	_	_	—	_
Other merchandise goods(c) Goods procured in ports by carriers	-	_	_		_	_	_	_	_
		_	_	_	_	_	_	_	_
Non-monetary gold		_	—	—	—	_	_	—	—
		• • • • • • • •					• • • • • • • •		
 — nil or rounded to zero (including null cells) 			(c) Fro	m December	month 2008	, the Civil air	craft series ar	nd commoditi	es subject

na not available

(a) Reference year for price indexes is 2007-08. See paragraph 13 of the Explanatory Notes.

(b) Quarterly figures are derived from seasonally adjusted data. Annual figures are derived from original data.

(c) From December month 2008, the Civil aircraft series and commodities subject to a 'no commodity details' or 'no value details' restriction are included in Capital goods n.e.s.. From September to November 2008 commodities with these restriction are included in Civil aircraft and for earlier periods are included in Other merchandise goods.

SERVICES CREDITS: Original

.

	2006–07	2007–08	2008–09	Jun Qtr 2008	Sep Qtr 2008	Dec Qtr 2008	Mar Qtr 2009	Jun Qtr 2009	Sep Qtr 2009
	\$m	\$m	\$m	\$m	\$m	\$m	\$m	\$m	\$m
		• • • • • • •	• • • • • • • •	• • • • • • • •	• • • • • • •	• • • • • • •	• • • • • • •	• • • • • • • •	• • • • • •
SERVICES CREDITS	_	_	_	—	—	—	—	_	—
Manufacturing services on physical inputs owned by others	_	_	_	_	_	_	_	_	_
Maintenance and repair services n.i.e. Transport	_	_	_	_	_	_	_	_	_
Passenger(a)	_	_	_	_	_	_	_	_	_
Freight	_	_	_	_	_	_	_	—	_
Other Postal and courier services(b)	_	_	—	—	—	—	—	—	—
	_	_	_	_	_	_	_	_	_
Travel Business	_	_	_	_	_	_	_	_	_
Personal	_	_	_	_	_	_	_	_	_
Education-related	—	_	—	_	—	—	—	—	—
Other services(c)	—	—	—	—	—	—	—	—	—
Construction	—	—	—	_	—	—	—	—	—
Insurance and pension services	—	—	—	—	—	—	—	_	
Financial services Charge for the use of intellectual property n.i.e.	_	_	_	_	_	_	_		
Telecommunications, computer and information services	_	_	_	_	_	_	_	_	
Telecommunication services	—	—	—	—	-	-	-	—	-
Computer and information services	—	—	—	—	-		—	—	_
Computer services Information services	_	_	_	T T	_				
Other services	_	_	_	_	_		=		
Other business services		_	_	_	_		_	_	
Research and development services		_	-	_	—	_	_	_	_
Professional and management consulting services	—	-	—	—	-	—	—	—	—
Legal, accounting, management consulting, public									
relations and other professional services Advertising, market research and public opinion polling				_	_	_	_	_	_
Technical, trade-related, and other business services Architectural, engineering and other technical services			_	_	_	_	_	_	_
Waste treatment and de-pollution, agriculture and									
mining services	-	_	_	_	_	_	_	—	_
Operational leasing services	-	—	—	—	—	—	—	—	—
Trade-related services Other business services n.i.e.		_	_	_	_	_	_	_	_
Personal, cultural and recreational services	_	_	_	_		_	_	_	
Audiovisual and related services	_	_	_	_	_	_	_	_	_
Other personal, cultural and recreational services	—	_	_	_	_	—	_	—	_
Government goods and services n.i.e.	_	_	_	_	_	_	_	_	_
MEMORANDUM ITEMS									
Gross inward insurance premiums receivable	—	—	—	—	—	—	—	—	—
Gross inward insurance claims payable	_	_	_	_	_	_	_	—	_
Tourism related services(d)	_	_	_	_	_	_	_	_	_
		• • • • • • •		• • • • • • •	• • • • • • •	• • • • • • •	• • • • • • •	• • • • • • • •	••••
 — nil or rounded to zero (including null cells) 		(c)	Other pers	sonal travel ir	ncludes heal	th-related tr	avel.		

Passenger transportation services' includes agency fees and commissions for air (a) transport.

(d) For a more detailed explanation of tourism related services, see paragraphs 23 and 24 of the Explanatory Notes.

(b) Postal and courier services includes indirect commissions for sea transport.

.

SERVICES DEBITS(a): Original

.

	2006–07	2007–08	2008–09	Jun Qtr 2008	Sep Qtr 2008	Dec Qtr 2008	Mar Qtr 2009	Jun Qtr 2009	Sep Qtr 2009
	\$m	\$m	\$m	\$m	\$m	\$m	\$m	\$m	\$m
	• • • • • • • •		• • • • • • • •		• • • • • • •	• • • • • • •			
SERVICES DEBITS	_	_	—	—	—	—	_	—	—
Manufacturing services on physical inputs owned by others	_	_	_	_	_	_	_	_	_
Maintenance and repair services n.i.e.	—	—	—	—	—	_	—	—	_
Transport Passenger(b)	_	_	_	_	_	_	_	_	_
Freight	_	_	_	_	_	_	_	_	_
Other	_	_	_	_	_	_	_	_	_
Postal and courier services(c)		—	—	—	—	—	—	—	—
Travel	_	_	_	_	_	—	_	_	—
Business		_	—	—	—	—	—	—	—
Personal Education-related	_	_	_	_	_	_	_	_	_
Other services(d)	_	_	_	_	_	_	_	_	_
Construction	_		_	_	_	_	_	_	_
Insurance and pension services	_	_	_	_	_	_	_	_	_
Financial services	_	_	_	_	_	_	_	-	
Charge for the use of intellectual property n.i.e.	_	_	_	_	_	—	_	-	
Telecommunications, computer and information services		_	—	—	—	—	_	—	
Telecommunication services Computer and information services	_	_	_	_					
Computer and mornation services	_	_	_	Ξ.				1	
Information services	_	_	_	_	_	_	_	-	E
Other services	_	—	—	_	—	—	—	-	-
Other business services	_	_	_	-	_	_	_	_	_
Research and development services	—	_	-	—	-	—	_	—	—
Professional and management consulting services	—		-	—	-	_	—	—	—
Legal, accounting, management consulting, public relations and other professional services				_	_	_	_	_	_
Advertising, market research and public opinion polling			_	_	_	_	_	_	_
Technical, trade-related, and other business services				_	_	_	_	_	_
Architectural, engineering and other technical services			_	_	_	_	_	_	_
Waste treatment and de-pollution, agriculture and									
mining services	-	_	_	_	_	—	_	_	—
Operational leasing services	-	—	—	—	—	—	—	—	—
Trade-related services Other business services n.i.e.		_	_	_	_	_	_	_	_
Personal, cultural and recreational services Audiovisual and related services	_	_	_	_	_	_	_	_	_
Other personal, cultural and recreational services	_	_	_	_	_	_	_	_	_
Government goods and services n.i.e.		_	_	_	_	_	_	_	_
MEMORANDUM ITEMS									
Gross outward insurance premiums payable	_	_	_	_	_	_	_	_	_
Gross outward insurance claims receivable	_	_	_	_	_	_	_	_	_
Tourism related services(e)	_	_	_	_	_	_	_	_	_

(a) For sign conventions, see paragraphs 3 to 5 of the Explanatory Notes.

.

(b) 'Passenger transportation services' includes agency fees and commissions for air transport.

(d) Other personal travel includes health-related travel.

(e) For a more detailed explanation of tourism related services, see paragraphs 23 and 24 of the Explanatory Notes.

SERVICES, Summary(a): Seasonally Adjusted and Trend Estimates

	Jun Qtr 2008		Dec Qtr 2008	Mar Qtr 2009	Jun Qtr 2009	Sep Qtr 2009
	\$m	ı \$m	\$m	\$m	\$m	\$m
SEASONALLY	ADJU	STED			• • • • • • •	
ervices credits	_		_	_	_	_
anufacturing services on physical inputs owned by others	_		_	_	_	_
aintenance and repair services n.i.e.	_	—	—	—	—	—
ansport Passenger(b)	_	_	_	_	_	_
Freight	_	_	_	_	_	_
Other	_	_	_	_	_	_
Postal and courier services(c)	_	_	—	—	—	—
avel	_	_	_	—	_	_
ther services	_	—	—	—	—	—
ervices debits	_	_	_	_	_	_
anufacturing services on physical inputs owned by others	_		_	_	_	_
aintenance and repair services n.i.e.	_	_	_	—	_	_
ansport	—	—	—	—	—	—
Passenger(b)	_	—	—	—	_	—
Freight Other(d)	_		_	_	_	
Postal and courier services(c)	_	_	_	_		
avel	_		_	_	_	
ther services(e)	_	_	_	_	-	-
EMORANDUM ITEMS						
Tourism related services credits(f)		-		-	-	_
Tourism related services debits(f)			—	-	_	_
ervices credits			_	_	_	_
anufacturing services on physical inputs owned by others	<u> </u>		_	_	_	_
aintenance and repair services n.i.e.	_		_	_	_	_
ansport Passenger(b)	_	_	_	_	_	_
Freight	_	_	_	_	_	_
Other	_	_	_	_	_	_
Postal and courier services(c)	_		—	—	_	—
avel	_		_	_	_	_
ther services	_	—	—	—	—	—
ervices debits	_		_	_	_	_
anufacturing services on physical inputs owned by others	_	_	_	_	_	_
aintenance and repair services n.i.e.	_		_	_	_	_
ansport	_	_	_	_	_	_
Passenger(b)	_	—	—	—	_	—
Freight Other	_		_	_	_	_
Postal and courier services(c)	_	_	_	_	_	_
avel	_	_	_	_	_	_
ther services	_		_	_	_	_
EMORANDUM ITEMS						
Tourism related services credits(f) Tourism related services debits(f)	_		_	_	_	_
nil or rounded to zero (including null cells)	(d) Th	nese compon	ents are no			
) For sign conventions, see paragraphs 3 to 5 of the		using these		-	-	hould be
		xercised beca	-	-		
Explanatory Notes.				ottorn		
Explanatory Notes. Passenger transportation services' includes agency fees	es	stimating the	seasonal pa	attem.		
	(f) Fo	stimating the or a more det ee paragraphs	ailed explan	nation of tou		

SERVICES CREDITS(a): Chain Volume Measures and Indexes

	2006–07	2007–08	2008–09	Jun Qtr 2008	Sep Qtr 2008	Dec Qtr 2008	Mar Qtr 2009	Jun Qtr 2009	Sep Qt 2009
CH	AIN VOLUN	NE MEAS	SURES -	ORIGINA	L (\$M)	• • • • • • • •			• • • • • •
ervices credits	_	_	_	_	_	_	_	_	_
lanufacturing services on physical inputs owned by	1								
others aintenance and repair services n.i.e.	—	—	—	—	—	—	—	—	-
ransport	_	_	_	_	_	_	_	_	-
Passenger(b) Freight	_	_	_	—	—	_	_	_	-
Other	_	_	_	_	_	_	_	_	-
Postal and courier services(c)	_	_	_	—	—	—	_	_	-
ravel Ither services	_	_	_	_	_	_	_	_	-
CHAIN VO	LUME MEA	SURES	- SEASO	NALLY AD	JUSTED	(\$M)			
ervices credits				_	_	—	_	-	-
lanufacturing services on physical inputs owned by	1								
others laintenance and repair services n.i.e.		•••		_	_	_	_	_	
ansport				—	_	-	-	-	
Passenger(b) Freight				_		_	_		
Other				_	-	-	—	-	
Postal and courier services(c)				—	_			_	
avel ther services	· · · ·			=	2		_	_	
						•••••			• • • • •
IMPL	ICIT PRICE	: DEFLA	IORS - 0	DRIGINAL	(INDEX)				
ervices credits	-	-	-	_	—	—	—	—	-
lanufacturing services on physical inputs owned by others	·		_	_	_	_	_	_	
laintenance and repair services n.i.e.		_	_	_	_	_	_	_	
ransport Passenger(b)		_	_	_	_	_	_	_	
Freight	_	_	_	_	_	_	_	_	
Other Postal and courier services(c)	_	_	—	—	—	_	_	_	
ravel	_	_	_	_	_	_	_	_	
ther services	—	—	_	_	—	—	—	_	
IMPLICIT PRI	CE DEFLA	ORS - S	SEASONA	LLY ADJU	JSTED (I	NDEX) (d)			• • • • •
ervices credits				_	_	_	_	_	
lanufacturing services on physical inputs owned by				_	_	_	_	_	
others				_	_	_	_	_	
laintenance and repair services n.i.e. ransport				—	_	_	_	_	
Passenger(b)	•••	• •		_	_	_	_	_	
Freight Other				—	_	—	—	_	
Postal and courier services(c)	•••			_	_	_	_	_	
avel				_	_	_	_	_	
ther services	••••••	 		_	-		_	_	•••••
not applicable			(b) 'Pa	assenger trans	portation ser	vices' include	s agency fees	and commis	sions for
 nil or rounded to zero (including null cells) 			tra	ansport.					

$\mathsf{SERVICES}\ \mathsf{DEBITS}\ (\mathsf{a}):\ \textbf{Chain}\ \textbf{Volume}\ \textbf{Measures}\ \textbf{and}\ \textbf{Indexes}\ (\mathsf{b})$

	2006-07	2007–08	2008–0	Jun 19 20	Qtr)08	Sep Qtr 2008	Dec Qtr 2008	Mar Qtr 2009	Jun Qtr 2009	Sep Qtr 2009
CHAI	N VOLUN	ME MEAS	URES	- ORIG	INAL	.(\$M)		• • • • • • • •		
Services debits	_	_	-	_	_	_	_	_	_	_
Manufacturing services on physical inputs owned by others	_	_	_	_	_	_	_	_	_	_
Maintenance and repair services n.i.e.	_	_	-	_	_	_	_	_	_	_
Transport	_	_	-	_	—	—	—	_	—	—
Passenger(c)		_	-	_	_	—	—	—	_	—
Freight Other	_	_	-	_	_	_	_	_	_	_
Postal and courier services(d)	_	_	-	_	_	_	_	_	_	_
Travel Other services	_	_	-	_	_	_	_	_	_	
CHAIN VOLU	ME MEA	SURES -	SEAS	ONALLY	AD	JUSTED	(\$M)			
Services debits					_	_	_	_	_	
Manufacturing services on physical inputs owned by										
others Maintenance and repair services n.i.e.	•••		•	•	_	_	_	_		
Transport					_	_	_	_	_	_
Passenger(c)					—	_	-	-		
Freight Other(e)		• •		•	_					
Postal and courier services(d)					_	_	_	_	_	_
Travel					_	—	_	-	_	_
Other services(f)					_	—	—	_	_	_
IMPLIC	IT PRICE	E DEFLAT	ORS -	ORIGI	NAL	(INDEX)		• • • • • • • •		
Services debits	-				_	_	_	_	_	_
Manufacturing services on physical inputs owned by										
others	_	_		_	_	_	_	_	_	_
Maintenance and repair services n.i.e.	<u> </u>		-	_	_	_	_	_	_	_
Transport	_	_	-	_	_	—	—	—	—	—
Passenger(c) Freight			-	_	_	_	_	_	_	_
Other	_	_	-	_	_	_	_	_	_	_
Postal and courier services(d)	—	—	-	_	—	—	—	—	—	—
Travel Other services	—	—	-	_	—	—	—	—	—	—
Outer services	_	_	-	_	_	_	_	_	_	_
IMPLICIT PRICE	DEFLAT	FORS - S	SEASO	NALLY A	4DJU	STED (II	NDEX)(g)			
Services debits					_	_	_	_	_	_
Manufacturing services on physical inputs owned by others					_	_	_	_	_	_
Maintenance and repair services n.i.e.					_	_	_	_	_	_
Transport					—	—	—	—	—	—
Passenger(c) Freight				•	_	_	_	_	_	_
Other					_	_	_	_	_	_
Postal and courier services(d)					—	—	_	—	_	—
Travel Other services				•	—	—	—	—	_	_
Unier Services	• •		•	•	_	_	_		_	_
	• • • • • • • •		•••••	Dootol '	••••	r oondoo- !		• • • • • • • • •	• • • • • • • • •	• • • • • •
 not applicable nil or rounded to zero (including null cells) 						r services inc ts are not sea			s for sea tran	sport.
 (a) For sign conventions, see paragraphs 3 to 5 of the Expla (b) Reference year for chain volume measures and price inc 	-		(f)	In using the	ese sea	asonally adjus	sted series, c	are should be	e exercised be asonal patterr	
paragraphs 12 to 13 of the Explanatory Notes.			(g)			are derived fro	-	-		
 (c) 'Passenger transportation services' includes agency fees transport. 	and commis	sions for air	.0/	, "						

PRIMARY INCOME CREDITS, Original

	2006-07	2007-08	2008-09	Jun Qtr 2008	Sep Qtr 2008	Dec Qtr 2008	Mar Qtr 2009	Jun Qtr 2009	Sep Qtr 2009
	\$m	\$m	\$m	\$m	\$m	\$m	\$m	\$m	\$m
PRIMARY INCOME CREDITS									
	_	_		_	_	_	_	_	_
Compensation of employees	_	_	_	_	_	_	_	_	_
Investment income	_	_	_	_	_	_	_	_	_
Direct investment assets Income on equity and investment fund shares Dividends and withdrawals from income of	_	_	_	_	_	_	_	_	_
quasicorporations	_	_	_	_	_	_	_	_	_
Direct investor in direct investment enterprises Direct investment enterprises in direct investor	_	_	_	_	_	_	_	_	_
(reverse investment)	—	_	—	—	—	—	—	—	—
Between fellow enterprises	_	_	_	_	_	_	_	_	_
Reinvested earnings	_	_	_	_	_	_	_	_	_
Interest	—	—	—	—	—	—	—	—	—
Direct investor in direct investment enterprises Direct investment enterprises in direct investor	_	_	_	_	_	_	_	_	
(reverse investment)	_	_	_	_	—	_	—	_	—
Between fellow enterprises	_	_	_	_	_	_	_	_	-
Portfolio investment assets Investment income on equity and investment fund shares	—	—	—	_		-		—	-
	_	_	_	—	—	—	—	—	-
Dividends on equity excluding investment fund shares	_	_	_	_	_	_	_		
Investment income attributable to investment fund									
shareholders	—	_	-	—	—	—	_	—	—
Dividends	—	—	-	—	—	—	—	—	—
Reinvested earnings	_	_	-	—	_	_	—	—	—
Interest		-	-	_	_	_	_	_	_
Short-term	np	np	np	np	np	np	np	np	np
Long-term	_	_	_	_	_	_	—	_	_
Other investment assets	—	-	—	—	—	—	—	—	—
Withdrawals from income of quasicorporations	—	—	—	—	—	—	—	—	—
Interest Investment income attributable to policyholders in insurance, pension schemes and standardised		_	_	_	_	_	_	_	_
guarantee schemes	_	_	_	_	_	_	_	_	_
Reserve assets	—	—	—	—	—	—	—	—	—
Income on equity and investment fund shares Interest	_	_	_	_	_	_	_	_	_
 — nil or rounded to zero (including null cells) 		np	not availabl	e for publica	ition but inc	luded in tota	als where ap	oplicable, ur	less

np not available for publication but included in totals where applicable, unless otherwise indicated

.

PRIMARY INCOME DEBITS(a), Original

.

						5 6.			0.0
	2006-07	2007-08	2008-09	Jun Qtr 2008	Sep Qtr 2008	Dec Qtr 2008	Mar Qtr 2009	Jun Qtr 2009	Sep Qtr 2009
	\$m	\$m	\$m	\$m	\$m	\$m	\$m	\$m	\$m
	• • • • • • • •	• • • • • • •	• • • • • • •	• • • • • • •	• • • • • • •	• • • • • • •	• • • • • • •	• • • • • • •	
PRIMARY INCOME DEBITS	_	_	—	—	_	_	_	_	—
Compensation of employees	_	_	—	—	—	—	_	_	_
Investment income	—	—	—	—	—	—	—	—	—
Direct investment liabilities	_		_	_	_	_	_	_	_
Income on equity and investment fund shares Dividends and withdrawals from income of	_	_	_	_	_	_	_	_	_
quasicorporations	—	—	—	—	—	—	—	—	—
Direct investment enterprises to direct investor Direct investor to direct investment enterprises	_	_	_	_	_	_	_	_	_
(reverse investment) Between fellow enterprises	_	_	_	_	_	_	_	_	
Reinvested earnings	_	_	_	_		_			_
5									
Interest Direct investment enterprises to direct investor	_	_	_	_		_	_	_	_
Direct investor to direct investment enterprises (reverse	:								
investment)	—	—	—	—	—	—	—	_	—
Between fellow enterprises	—	—	—	—	—	—	—	—	
Portfolio investment liabilities	_	_	_	_	_	—	-	—	-
Investment income on equity and investment fund shares	—	—	—		-		-	—	-
Dividends on equity excluding investment fund shares Investment Income attributable to investment fund shareholders	—	_	_		_	-	-	-	
Dividends	_	_	_		_				
Reinvested earnings	_	_	-	_	_	_	_	_	_
Interest	_	_	_	_	_	_	_	_	_
Short-term	_	_	_	_		_	_	_	_
Long-term	_	—	-	_	_	_	_	_	
Other investment liabilities	_			_	_	_	_	_	_
Withdrawals from income of quasicorporations	_	_	_	_	_	_	_	_	_
Interest Investment income attributable to policyholders in insurance, pension funds, and standardised guarantee	-	_	_	_	_	_	_	_	_
schemes	-	—	—	—	—	—	—	—	—
• • • • • • • • • • • • • • • • • • • •	• • • • • • • •			• • • • • • •	• • • • • • •	• • • • • • •	• • • • • • •	• • • • • • •	
 nil or rounded to zero (including null cells) 		(a)	For sign con	iventions, se	e paragraph	ns 3 to 5 of	the Explana	tory Notes.	

PRIMARY INCOME(a): Seasonally Adjusted and Trend Estimates

Jun Qtr Sep Qtr Dec Qtr Mar Qtr Jun Qtr Sep Qtr 2008 2008 2008 2009 2009 2009 \$m \$m \$m \$m \$m \$m SEASONALLY ADJUSTED **PRIMARY INCOME CREDITS** Compensation of employees Investment income Direct investment assets Income on equity and investment fund shares Interest(b) Portfolio investment assets Investment income on equity and investment fund shares _ Interest(b) Other investment assets(b) Reserve assets **PRIMARY INCOME DEBITS** Compensation of employees Investment income Direct investment liabilities Income on equity and investment fund shares Interest(b) Portfolio investment liabilities Investment income on equity and investment fund shares Interest(b) Other investment liabilities(b) TREND ESTIMATES PRIMARY INCOME CREDITS Compensation of employees Investment income Direct investment assets Income on equity and investment fund shares Interest Portfolio investment assets Investment income on equity and investment fund shares Interest Other investment assets Reserve assets **PRIMARY INCOME DEBITS** Compensation of employees Investment income Direct investment liabilities Income on equity and investment fund shares Interest Portfolio investment liabilities Investment income on equity and investment fund shares Interest Other investment liabilities . nil or rounded to zero (including null cells) (b) These components are not seasonally adjusted. (a) For sign conventions, see paragraphs 3 to 5 of the Explanatory Notes.



SECONDARY INCOME(a): Original

.

	2006-07	2007-08	2008-09	Jun Qtr 2008	Sep Qtr 2008	Dec Qtr 2008	Mar Qtr 2009	Jun Qtr 2009	Sep Qtr 2009
	\$m	\$m	\$m	\$m	\$m	\$m	\$m	\$m	\$m
	• • • • • • • •			• • • • • • • •		• • • • • • • •		• • • • • • • •	
SECONDARY INCOME	—	_	_	_	—	—	—	_	_
Credits	_	_	_	_	_	_	_	_	_
General government	_	_	_	_	_	_	_	_	_
Other sectors	_	_	_	_	_	_	_	_	_
Personal transfers	na	na	na	na	na	na	na	na	na
Workers' remittances(b)	na	na	na	na	na	na	na	na	na
Other current transfers	—	—	—	—	—	—	—	—	—
Non-life insurance premiums and claims	_	—	—	_	_	_	—	—	—
Other	_	_	—	—	—	_	—	_	_
Debits	—	—	—	—	—	—	—	—	—
General government	_	_	—	—	—	—	—	_	_
Other sectors	_	_	_	_	_	_	_	—	_
Personal transfers	—	—	_	—	—	—	—	—	
Workers' remittances(b)	—	—	—	—	—	—	—	—	—
Other current transfers	_	_	_	_	_	_	_	_	-
Non-life insurance premiums and claims	—	—	_	—	—	—	—	_	—
Other	—	—	—	—	—	-	-	-	—

— nil or rounded to zero (including null cells)

na not available

.

(a) For sign conventions, see paragraphs 3 to 5 of the Explanatory Notes.

(b) Included in 'Other' component of 'Other transfers'.



CAPITAL ACCOUNT(a): Original

	2006-07	2007-08	2008-09	Jun Qtr 2008	Sep Qtr 2008	Dec Qtr 2008	Mar Qtr 2009	Jun Qtr 2009	Sep Qtr 2009
	\$m	\$m	\$m	\$m	\$m	\$m	\$m	\$m	\$m
	••••	• • • • • • • •		• • • • • • •	• • • • • • • •	• • • • • • •		••••	
CAPITAL ACCOUNT	—	—	—	—	—	—	—	—	_
Credits	_	_	_	_	_	_	_	_	_
Gross acquisitions/disposals of non-produced non-financial assets	_	_	_	_	_	_	_	_	_
Capital transfers	_	_	_	_		_	_	_	_
General government	_	_	_	_	_	_	_	_	_
Debt forgiveness	—	—	—				—		—
Other capital transfers	_	—	—	—	—	_	—	_	_
Other sectors	—	—	—		_	_	—	_	—
Debt forgiveness Other capital transfers	_	_	_	_	_	_	_	_	_
Debits									
		_	_	_	_	_	_	_	_
cross acquisitions/disposals of non-produced non-financial assets	_	_	_	_	_	_	_	-	_
Capital transfers	_	_			_		_	_	_
General government	_	_		_	_	_	_	_	_
Debt forgiveness	_	_	_	_	—	-	-	—	-
Other capital transfers	_	—	—	—	—		<u> </u>	—	—
Other sectors	_	_	_	_	—	_		_	
Debt forgiveness	_	_	—	—	-	—		—	_
Other capital transfers	_	_	_			_	_		

— nil or rounded to zero (including null cells)

(a) For sign conventions, see paragraphs 3 to 5 of the Explanatory Notes.

25

FINANCIAL ACCOUNT(a)(b)

.

	2006-07	2007-08	2008-09	Jun Qtr 2008	Sep Qtr 2008	Dec Qtr 2008	Mar Qtr 2009	Jun Qtr 2009	Sep 20
	\$m	\$m	\$m	\$m	\$m	\$m	\$m	\$m	
	• • • • • • • • •		• • • • • • • •	• • • • • • • •		• • • • • • •		• • • • • • • •	
IRECT INVESTMENT	_	_	_	_	_	—	—	_	
esets	_	_	_	_	_	_	_	_	
Equity and investment fund shares	—	—	—	—	—			—	
Equity other than reinvestment of earnings	—	—	—	—	—			—	
Direct investor in direct investment enterprises Direct investment enterprises in direct investor	_	_	—	_	_		_	_	
(reverse investment)	_	_	_	_	_	_	_	_	
Between fellow enterprises	—	—	—	—	—			—	
Reinvestment of earnings	—	—	—	—	—			—	
Debt instruments	_	_	_	_	_			_	
Direct investor claims on direct investment									
enterprises Direct investment enterprises eleims en direct	—	—	—	—	—	_	_	—	
Direct investment enterprises claims on direct investor (reverse investment)	_	_	_	_	_	_	_	_	
Between fellow enterprises	_	_	_	_	_	_		_	
abilities	_	_	_	_	_	_	_	_	
Equity and investment fund shares	_	_	_	_	_	_	_		
Equity other than reinvestment of earnings	_	_	_	_	_				
Direct investment enterprises to direct investor	_	_	_	—	-	-	-	—	
Direct investor to direct investment enterprises									
(reverse investment)	—	—	—	_	-	—	-		
Between fellow enterprises	_	_	_	_	_	_	_	_	
Reinvestment of earnings	_	-	_	-	-	-	_	_	
Debt instruments	—	—		—	_	-	—	—	
Direct investment enterprises liabilities to direct investor									
Direct investor liabilities to direct investment									
enterprises (reverse investment)	—	—	-	_	_	_	_	_	
Between fellow enterprises	—	-		—	—			—	
RTFOLIO INVESTMENT		—	_	—	—	—	_	—	
sets	—	—	_	_	—		_	—	
Equity and investment fund shares	_	_	_	_	_	_	_	_	
Central bank	_	—	—	_	—			—	
Deposit-taking corporations, except the central									
bank General government	_	_	_	_	—	—	_	_	
Other sectors	_	_	_	_	_	_	_	_	
Debt securities	_	_	_	_	_	_	_	_	
Central bank	_	_	_	_	_			_	
Short-term	_	_	_	_	_	_	_	_	
Long-term	—	—	—	—	—	—	—	—	
Deposit-taking corporations, except the central									
bank	—	—	—	—	—	—	—	—	
Short-term Long-term	_	_	_	_	_		_	_	
-			—	_	_			_	
General government Short-term	_	_	_	_	_	_	_	_	
Long-term	_	_	_	_	_		_	_	
Other sectors	_	_	_	_	_	_	_	_	
Short-term	_	_	_	_	_			_	
Long-term	_	_	_	_	_	_	_		

(a) For sign conventions, see paragraphs 3 to 5 of the Explanatory Notes.

.

of the Explanatory Notes.

	2006-07	2007-08	2008-09	Jun Qtr 2008	Sep Qtr 2008	Dec Qtr 2008	Mar Qtr 2009	Jun Qtr 2009	Sep (200
	\$m	\$m	\$m	\$m	\$m	\$m	\$m	\$m	5
• • • • • • • • • • • • • • • • • • • •			• • • • • • • •	• • • • • • •		• • • • • • •		• • • • • • • •	
abilities	—	—	—	—	—	—	—	—	
Equity and investment fund shares Deposit-taking corporations, except the central bank Other sectors	_	_	_	_	_	_	_	_	
Other sectors	_	_	_	_	_	_	_	_	
Debt securities Central bank Short-term	_	_	_	_	_	_	_	_	
Long-term	_	_	_	_	_	_	_	_	
Deposit-taking corporations, except the central bank	_	_	_	_	_	_	_	_	
Short-term Long-term	_	_	_	_	_	_	_	_	
General government	_	_	_	_	_	_	_	_	
Short-term Long-term	_	_	_	_	_	_	_	Ξ.	
Other sectors	—	—	—	—	_	—	_	_	
Short-term Long-term	_	_	_	_	-	=		Ξ	
ANCIAL DERIVATIVES(c)	—	—	—	—	—	—	_	—	
ets	_	_	_	-	-	-	—		
Central bank Deposit-taking corporations, except the central bank	_ _ ,	Ξ.	_	_	Ξ.	Z	Ξ	=	
General government Other sectors		=		_	-	=	_	_	
bilities		_	-		_	_	_	_	
Central bank Deposit-taking corporations, except the central bank		Ξ	-	_	_	_	_	_	
General government Other sectors			_	_	_	_	_	_	
HER INVESTMENT		_	_	_	_	_	_	_	
ets		_		_		_		_	
Other equity		_	_	_	_	_	_	_	
Currency and deposits	_	_	_	_	_	_	_	_	
Central banks	_	_	_	_	_	_	_	_	
Short-term Long-term	_	_	_	_	_	_	_	_	
Deposit-taking corporations, except the central									
bank Short-term	_	_	_	_	_	_	_	—	
Long-term	_	_	_	_	_	_	_	_	
General government Short-term	—	_	_	—	_	_	_	—	
Long-term	_	_	_	_	_	_	_	_	
Other sectors	_	_	_	_	_	_	_	_	
Short-term Long-term		_	_	_	_	_	_		
Loans	_	_	_	_	_	_	_	_	
Central bank	—	—	—	—	—	—	—	_	
Short-term Long-term		_	_	_	_	_	_	_	

(a) For sign conventions, see paragraphs 3 to 5 of the Explanatory Notes.

of the Explanatory Notes.

(c) Excluding reserves.

	2006-07	2007-08	2008-09	Jun Qtr 2008	Sep Qtr 2008	Dec Qtr 2008	Mar Qtr 2009	Jun Qtr 2009	Sep 20
	\$m	\$m	\$m	\$m	\$m	\$m	\$m	\$m	
			• • • • • • • •	• • • • • • • •		• • • • • • • •		• • • • • • • •	
sets cont.	—	_	_	_	—	_	_	_	
Loans cont.	_	_	_	_	_	_	_	_	
Deposit-taking corporations, except the central									
bank Short torm	_	_	_	_	_	_	_	_	
Short-term Long-term	_	_	_	_	_	_	_	_	
General government	_	_	_				_	_	
Short-term	_	_	_	_	_	_	_	_	
Long-term	—	—	—	—	_	—	—	—	
Other sectors	—	—	—			—	—	—	
Short-term Long-term	_	_	_	_	_	_	_	_	
Insurance, pension, and standardised guarantee									
schemes	_	_	_	_	_	_	_	_	
Central bank	—	_	—			—	—	—	
Deposit-taking corporations, except the central bank									
General government	_	_	_	_	_	_		_	
Other sectors	_	_	_	_	-	—	-	—	
Trade credit and advances	_	_	_	—	-	_	_	_	
Central bank	—	—	—	—	-	—	—	1	
Short-term Long-term	_	_	_						
General government				_				_	
Short-term	_			_			_	_	
Long-term	_	-	-	_	-	—	—	—	
Deposit-taking corporations, except the central									
bank Short-term	-	—	-	_		—	—	—	
Long-term			_	_	_	_	_	_	
Other sectors	_	_	_	_	_	_	_	_	
Short-term	—	_	_			_	_	_	
Long-term	-	—	—			—	—	—	
Other accounts receivable - other assets	_	—	—	_	_	—	—	—	
Central bank Short-term	_	_	_	_	_	_	_	_	
Long-term	_	_	_	_	_	_	_	_	
Deposit-taking corporations, except the central									
bank	_	_	_	_	_	_	_	_	
Short-term	_	_	_	_	_	_	_	—	
Long-term	_	_	_	_	_	_	_	_	
General government Short-term	_	_	_	_	_	_	_	_	
Long-term	_	_	_	_	_	_	_	_	
Other sectors	_	_	_			_	_	_	
Short-term	_	_	_	_	_	_	_	_	
Long-term	—	—	—			—	—	—	
bilities	—	—	—	—	—	—	—	—	
Other equity	_	_	_	_	—	_	_	_	
Currency and deposits	—	—	—	—	—	—	—	—	
Central banks Short-term	—	—	_	—	_	—	_	—	
	_	_	_	_	_	_	_	_	
Long-term	—	—	—	—	—	—	—	—	

(a) For sign conventions, see paragraphs 3 to 5 of the Explanatory Notes.

(b) For information about the quality of data for the latest quarter, see paragraph 7 of the Explanatory Notes.

	2006-07	2007-08	2008-09	Jun Qtr 2008	Sep Qtr 2008	Dec Qtr 2008	Mar Qtr 2009	Jun Qtr 2009	Sep 20
	\$m	\$m	\$m	\$m	\$m	\$m	\$m	\$m	
	• • • • • • • • •		• • • • • • • •	• • • • • • •		• • • • • • • •		• • • • • • •	
bilities cont.	_	_	_	_	_	_	—	_	
Currency and deposits cont.	—	—	—		—	—	—	—	
Deposit-taking corporations, except the central									
bank Short-term	_	_	_	_	_	_	_	_	
Long-term	_	_	_	_	_	_	_	_	
General government	_	_	_		_	_	_	_	
Short-term	—	—	—	—	—	—	—	—	
Long-term	_	_	_		_	_	—	_	
Other sectors Short-term	—	—	—	—	—	—	—	—	
Long-term	_	_	_	_	_	_	_	_	
Loans	_	_	_	_	_	_	_	_	
Central bank	_	_	_	_	_	_	_	_	
IMF credit and loans from IMF	—	—	—	—	—	—	—	-	
Other short-term Other long-term	_	_	_	_	_	_	_	Ξ	
Deposit-taking corporations, except the central									
bank	_	_	_	_	_	_		-	
Short-term	—	—	—	—	-	-	—	—	
Long-term	—	—	—	-	-	—	—	-	
General government	_	_	_	-	-	-	-	—	
Short-term Long-term	_	- E		_	Ξ.	Z		_	
Other sectors	_	_		_	_	_	_	_	
Short-term	_	_	-	_	_	_	_	_	
Long-term		—	-	—	—	—	—	—	
nsurance, pension, and standardised guarantee									
schemes Central bank			_	_	_	_	_	_	
Deposit-taking corporations, except the central		_	_	_	_	_	_	_	
bank	-	—	—	_	_	—	—	_	
General government Other sectors	_	_	_	_	_	_	_	_	
Frade credit and advances		_	_	_	_	_	_	_	
Central bank	_	_	_	_	_	_	_	_	
Short-term	—	—	—		_	—	—	_	
Long-term	—	—	—		—	—	—	—	
General government	—	—	—	—	—	—	—	—	
Short-term Long-term	_	_	_	_	_	_	_	_	
Deposit-taking corporations, except the central									
bank	_	_	_	_	_	_	_	_	
Short-term	—	—	—	_	_	—	—	_	
Long-term	—	—	—	—	—	—	—	—	
Other sectors	_	_	_	_	_	_	_	_	
Short-term Long-term	_	_	_	_	_	_	_	_	
Other accounts payable - other liabilities	_	_	_	_	_	_	_	_	
Central bank	_	_	_	_	_	_	_	_	
Short-term	—	_	—	—	—	—	—	—	
Long-term	_	—	—	—	_	_	—	—	

(a) For sign conventions, see paragraphs 3 to 5 of the Explanatory Notes.

(b) For information about the quality of data for the latest quarter, see paragraph 7 of the Explanatory Notes.

.

	2006-07	2007-08	2008-09	Jun Qtr 2008	Sep Qtr 2008	Dec Qtr 2008	Mar Qtr 2009	Jun Qtr 2009	Sep (200
	\$m	\$m	\$m	\$m	\$m	\$m	\$m	\$m	S
	• • • • • • • • • •	• • • • • • •	• • • • • • • •	• • • • • • • •		• • • • • • •		• • • • • • •	
bilities cont.	_	_	—	—	—	—	—	—	
Other accounts payable - other liabilities cont.	_	—	_	_	—	_	_	—	
Deposit-taking corporations, except the central bank	_	_	_	_	_	_	_	_	
Short-term	_	_	_	_	_	_	_	_	
Long-term	—	—	_	—	—		—	—	
General government	_	_	_	_	_		_	_	
Short-term	—	—	—	—	—	—	—	—	
Long-term	—	—	—	—	—	—	—	—	
Other sectors	—	—	—	—	—	—	—	—	
Short-term Long-term	_	_	_	_	_	_	_	_	
Special drawing rights	_	_	_	_	_		_		
SERVE ASSETS									
		_		_	_	_	_		
Monetary gold Gold bullion	_	_	_	_	_	_	_		
Unallocated gold accounts	_	_	_	_	_	_	_	_	
Special drawing rights	_	_	_	_	_	_		_	
Reserve position in the IMF	_	_	_	_	_	_	_		
Other reserve assets	_	_	_	_	_		_		
Currency and deposits	_	_	_	_	-	_	_		
Claims on monetary authorities	—	—	_	_	—		_	_	
Claims on other entities	—	—	-	—	-	—	—	—	
Securities	—	-	-	—	_	_	_	—	
Debt securities		-			—		—	—	
Short-term Long-term	Z				_	_	_	_	
Equity and investment fund shares			_	_	_	_	_	_	
Financial derivatives									
Other claims	-	_	_	_	_	_	_	_	

.

.

. . .

(a) For sign conventions, see paragraphs 3 to 5 of the Explanatory Notes.

.

(b) For information about the quality of data for the latest quarter, see paragraph 7 of the Explanatory Notes.



FOREIGN ASSETS(a)(b)-September Quarter 2009

CHANGES IN POSITION REFLECTING

.

.

	Position at beginning of period	Transactions	Price changes	Exchange rate changes	Other adjustments	Position at end of period
	\$m	\$m	\$m	\$m	\$m	\$m
		• • • • • • • • • • • • • •		• • • • • • • • • • • •	• • • • • • • • • • • • • • • •	•••••
FOREIGN ASSETS	—	—	—	—	—	_
Direct invesment assets	—	—	_	_	—	_
Equity and investment fund shares Direct investor in direct investment enterprises	_	_	_	_	_	_
Direct investment enterprises in direct investor (reverse investment)	_	_	_	_	_	_
Between fellow enterprises	—	—	—	—	—	—
Debt instruments Direct investor in direct investment	—	—	—	—	—	—
enterprises	_	_	_	_	_	_
Direct investment enterprises in direct investor (reverse investment)	_	_	_	_	_	_
Between fellow enterprises	_	_	_	_	_	-
Portfolio investment assets	—	—	—	_	_	-
Equity and investment fund shares	—	—	—	-	-	+
Central bank Deposit-taking corporations, except	—	—	—	-	-	_
the central bank	—	—	—	—	-	_
General government Other sectors	_	=	_	=		_
Debt securities	_	—	_	_	_	_
Central bank Short-term	_		_	_	_	_
Long-term	-			_	_	_
Deposit-taking corporations, except						
the central bank Short-term			_	_	_	
Long-term	—	_	—	_	—	—
General government	_	—	—	—	—	—
Short-term Long-term	_	_	_	_	_	_
Other sectors	_	_	—	_	_	_
Short-term Long-term	_		_	_	_	_
Financial derivatives assets(c)	_	_	_	_	_	_
Central bank	_	_	_	_	_	_
Deposit-taking corporations, except the						
central bank General government	_	_	_	_	_	
Other sectors	—	—	—	_	—	—
Other investment assets	_	_	_	_	_	_
Other equity	_	—	_	_	—	_
Currency and deposits Central bank	—	—	—	—	—	—
Short-term	_	_	_	_	_	_
Long-term	_	_	_	_	_	_
Deposit-taking corporations, except the central bank	_		_	_		
Short-term	_	_			_	_
Long-term	—	—	—	—	—	—
 nil or rounded to zero (including null cells) (a) For sign conventions, see paragraphs 3 to 5 o 	f the Explanatory No	(b) tes.	of the Explanatory	Notes.	a for the latest quarter, s	ee paragraph 7

(c) Excluding reserves.



CHANGES IN POSITION REFLECTING

	Position at beginning of period	Transactions	Price changes	Exchange rate changes	Other adjustments	Position at end of period
	\$m	\$m	\$m	\$m	\$m	\$m
			• • • • • • • • • • • • •			
Other investment assets cont.	_	_	_	—	_	_
Currency and deposits cont.	—	_	—	—	—	_
General government Short-term	_	_	_	_	_	_
Long-term	—	_	_	_	—	_
Other sectors	—	_	—	—	—	_
Short-term Long-term	_	_	_	_	_	_
Loans	_	_	_	_	_	_
Central bank	—	—	—	—	—	—
Other short-term Other long-term	_	_	_	_	Ξ	_
Deposit-taking corporations, except						
the central bank	—	_	—	—	-	-
Short-term	—	—	—	_		
Long-term	—	—	—	_		
General government Short-term	_		_	_		1
Long-term	_	_	_	_		
Other sectors	_	_	_	—	_	_
Short-term	_	—	—	-	—	_
Long-term	—	—	—	_	—	—
Insurance, pension, and standardised guarantee schemes						
Central bank		Ξ		_	_	_
Deposit-taking corporations, except						
the central bank General government	—		—	—	—	—
Other sectors	1	_	_	_	_	_
Trade credit and advances		_	_	_	_	_
Central bank	_	—	—	—	—	—
Short-term	—	—	—	—	—	—
Long-term	—	—	—	—	—	
General government Short-term	_	_	_	_	_	_
Long-term	—	—	—	—	—	—
Deposit-taking corporations, except						
the central bank	—	—	—	—	—	—
Short-term Long-term	_		_	_	_	
Other sectors	_	_	_	_		_
Short-term	_	_	_	_	_	_
Long-term	—	—	—	—	—	—
Other accounts receivable - other assets	_	_	—	—	_	_
Central bank Short-term	—	—	—	—		—
Long-term	_	_	_	_	_	_
Deposit-taking corporations, except						
the central bank Short-term	_		_	_	_	
Long-term	_	_	_	_	_	_
 nil or rounded to zero (including null cells) 		(b)	For information ab	out the quality of data	a for the latest quarter,	see paragraph 7

(a) For sign conventions, see paragraphs 3 to 5 of the Explanatory Notes.

(b) For information about the quality of data for the latest quarter, see paragraph 7 of the Explanatory Notes.



CHANGES IN POSITION REFLECTING

	Position at beginning of period	Transactions	Price changes	Exchange rate changes	Other adjustments	Position at end of period
	\$m	\$m	\$m	\$m	\$m	\$m
Other investment assets cont.	_	_	_	_	_	_
Other accounts receivable - other assets	_	_	_	_	_	_
General government	_	_	_	_	_	_
Short-term	—	—	_	—	—	—
Long-term	—	—	—	—	—	—
Other sectors Short-term	—	—	_	—	_	_
Long-term	_	_	_	_	_	_
Reserve assets	_	_	_	_	_	_
Monetary gold						
Gold bullion	_	_	_	_	_	_
Unallocated gold accounts	_	_	_	_		-
Special drawing rights	_	_	_	_	_	-
Reserve position in the IMF	_	_	_	—	_	_
Other reserve assets	_	_	_	-	_	
Currency and deposits	—	—	—	—	—	—
Claims on monetary authorities	—	—	—	—	—	-
Claims on other entities	_	_	—	—		
Securities	—	—	_	—	—	_
Debt securities	—	—	—	—	—	—
Short-term	—	—	—	—	—	—
Long-term	_	_	_	_	_	_
Equity and investment fund shares	_		—	—	—	—
Financial derivatives			_	_	_	_
Other claims			_	—	—	—
• • • • • • • • • • • • • • • • • • • •						

— nil or rounded to zero (including null cells)

(a) For sign conventions, see paragraphs 3 to 5 of the Explanatory Notes.

(b) For information about the quality of data for the latest quarter, see paragraph 7 of the Explanatory Notes.

.

.....



FOREIGN LIABILITIES(a)(b)—September Quarter 2009

CHANGES IN POSITION REFLECTING

	Position at beginning of period	Transactions	Price changes	Exchange rate changes	Other adjustments	Position at end of period
	\$m	\$m	\$m	\$m	\$m	\$m
• • • • • • • • • • • • • • • • • • • •				• • • • • • • • • • • •		
FOREIGN LIABILITIES	_	_	_	_	_	_
Direct investment liabilities	_	—	_	—	—	—
Equity and investment fund shares Direct investment enterprises in direct investor Direct investor in direct investment enterprises (reverse investment)	_					
Between fellow enterprises	_	_	_	_	_	_
Debt instruments	_	_	_	_	_	_
Direct investment enterprises in direct investor Direct investor in direct investment enterprises (reverse investment)	_	_	_	_	_	
Between fellow enterprises	—	_	_	_	_	
Portfolio investment liabilities	—	—	—	—	_	-
Equity and investment fund shares Deposit-taking corporations, except the central bank	_	_	_	-	-	-
Other sectors	_	_	_			T I
Debt securities	_	_	_	_	_	
Central bank	—	_	_	—		_
Short-term Long-term	= 1	-	_	_	_	_
Deposit-taking corporations, except the central bank	_		_	_	_	_
Short-term Long-term				_	_	_
General government Short-term	_		_	_	_	_
Long-term	—	_	—	—	—	—
Other sectors Short-term	- T					
Long-term	_	—	—	—	—	—
Financial derivatives liabilities(c)	—	—	—	—	—	—
Central bank Deposit-taking corporations, except the central bank	_	_	_	_	_	_
General government	_	_	_	_	_	_
Other sectors	—	—	—	—	—	—
Other investment liabilities	—	—	—	—	—	—
Other equity	—	—	_	_	_	—
Currency and deposits	_	_	_	_	_	_
Central banks Short-term	_	_	_	_	_	_
Long-term	_	_	_	_	_	_
Deposit-taking corporations, except the central						
bank	—	_	_	_	_	_
Short-term Long-term	_	_	_			_
General government	_	_	_	_	_	_
Short-term	_	_	_	_	_	
Long-term	_	_	_	_	_	_
				•••••		• • • • • • • • • • •
 nil or rounded to zero (including null cells) (a) For sign conventions, see paragraphs 3 to 5 of the Expla 	natory Notes.		information about ne Explanatory Not		for the latest quarter,	see paragraph 7

(a) For sign conventions, see paragraphs 3 to 5 of the Explanatory Notes.

.

of the Explanatory Notes. (c) Excluding reserves.



CHANGES IN POSITION REFLECTING

Other investment liabilities cont. Currency and deposits cont. Other sectors Short-term Long-term Loans Central bank IMF credit and loans from IMF Other short-term Other long-term Deposit-taking corporations, except the central bank Short-term	\$m 	\$m 	\$m 	\$m 	\$m 	\$m
Currency and deposits <i>cont</i> . Other sectors Short-term Long-term Loans Central bank IMF credit and loans from IMF Other short-term Other long-term Deposit-taking corporations, except the central bank					 	
Currency and deposits <i>cont</i> . Other sectors Short-term Long-term Loans Central bank IMF credit and loans from IMF Other short-term Other long-term Deposit-taking corporations, except the central bank						-
Other sectors Short-term Long-term Loans Central bank IMF credit and loans from IMF Other short-term Other long-term Deposit-taking corporations, except the central bank					-	
Short-term Long-term Loans Central bank IMF credit and loans from IMF Other short-term Other long-term Deposit-taking corporations, except the central bank						-
Loans Central bank IMF credit and loans from IMF Other short-term Other long-term Deposit-taking corporations, except the central bank				_	_	
Central bank IMF credit and loans from IMF Other short-term Other long-term Deposit-taking corporations, except the central bank	 	 		_		_
Other short-term Other long-term Deposit-taking corporations, except the central bank			_		_	_
Other long-term Deposit-taking corporations, except the central bank	_	_		_	_	_
bank			_	_	_	_
	_	_	_		_	_
	_	_	_	_	_	
Long-term		_	—	_	-	
General government Short-term	_	_	_	_		
Long-term	_	_	—	_	_	—
Other sectors	_	_	-	_	—	-
Short-term Long-term	_	_	_	_		
Insurance, pension, and standardised guarantee						
schemes Central bank	_	-	-	_	_	_
Deposit-taking corporations, except the central bank				_		_
General government	_		_	_	_	_
Other sectors	—	—	—	—	—	—
Trade credit and advances Central bank	-	_	_	_	_	_
Short-term	-	—	_	_	_	_
Long-term	-	—	_	—	—	_
General government Short-term	_		_	_	_	_
Long-term	_	—	_	_	—	_
Deposit-taking corporations, except the central						
bank Short-term	_		_		_	_
Long-term	_	—	_	_	—	_
Other sectors	_	—	—	—	—	—
Short-term Long-term	_	_	_	_	_	_
Other accounts payable - other liabilities		_	_		_	_
Central bank	_	_	_	_	_	_
Short-term Long-term		_	—	_	—	—
Deposit-taking corporations, except the central	_	_	_	_	_	_
bank		_	_	_	_	_
Short-term	—	—	_	—	—	_
Long-term General government	_	—	_	_	—	_
Short-term	_	_	_	_	_	_
Long-term	—	—	—	—	—	—

(a) For sign conventions, see paragraphs 3 to 5 of the Explanatory Notes.

.

of the Explanatory Notes.



.

CHANGES IN POSITION REFLECTING

	Position at beginning of period	Transactions	Price changes	Exchange rate changes	Other adjustments	Position at end of period
	\$m	\$m	\$m	\$m	\$m	\$m
	• • • • • • • • • • • • •			• • • • • • • • • • • •	• • • • • • • • • • • • •	
Other investment liabilities cont.	_	_	_	_	_	_
Other accounts payable - other liabilities cont.	—	_	_	—	—	_
Other sectors	_	_	_	—	_	_
Short-term	_	_	_	—	_	_
Long-term	_	_	_	_	_	_
Special drawing rights	_	—	_	_	_	_
						• • • • • • • • • •

— nil or rounded to zero (including null cells)

(a) For sign conventions, see paragraphs 3 to 5 of the Explanatory Notes.

(b) For information about the quality of data for the latest quarter, see paragraph 7 of the Explanatory Notes.

.....

LEVELS OF FOREIGN ASSETS(a)(b)

.

	2006-07	2007-08	2008-09	Jun Qtr 2008	Sep Qtr 2008	Dec Qtr 2008	Mar Qtr 2009	Jun Qtr 2009	Sep Qtr 2009
	\$m	\$m	\$m	\$m	\$m	\$m	\$m	\$m	\$m
	• • • • • • •		• • • • • • • •			• • • • • • •		• • • • • • •	
OREIGN ASSETS	_	_	_	_	_	_	_	_	_
Virect investment assets	—	_	_	—	—	_	_	_	—
Equity and investment fund shares Direct investor in direct investment	_	_	_	_	_	_	_	_	_
enterprises Direct investment enterprises in direct investor (reverse investment)	_	_	_	_	_	_	_	_	_
Between fellow enterprises	—	_	_	—	—	_	_	_	—
Debt instruments Direct investor in direct investment	_	_	_	_	_	_	_	_	_
enterprises Direct investment enterprises in	—	_	—	—	—	—	—	_	—
direct investor (reverse investment) Between fellow enterprises	_	_	_	_	_	_	_	_	_
ortofolio investment assets	_	_	_	_	_	_	_	_	_
Equity and investment fund shares	_	_	_	_	_	_	_	_	-
Central bank Deposit-taking corporations, except	_	_	_	_	_	_	_	_	-
the central bank General government	_	_	_	_	_	-			I I
Other sectors	_	_	_	_	_	-	_	—	_
Debt securities	_	_	_	_	_	-		—	—
Central bank Short-term	_	_	Ξ.	_	_				_
Long-term	_	_	=		=	-	-	_	_
Deposit-taking corporations, except the central bank	_	_	_	_	_	_	_	_	_
Short-term Long-term	_			-	=	_	_	_	_
General government		-		_	_	_	_	_	_
Short-term Long-term	-	-	Ξ	_	_	_	_	_	_
Other sectors	_	-	_	—	—	_	_	_	_
Short-term Long-term			_	_	_	_	_	_	_
nancial derivatives assets(c)	_	_	_	_	_	_	_	_	_
Central bank Deposit-taking corporations, except the	_	_	_	_	_	_	_	_	_
central bank	—	_	_	—	—	_	_	_	—
General government Other sectors	_	_	_	_	_	_	_	_	_
her investment assets	_	_	_	_	_	_	_	_	_
Other equity			_	_	_	_	_	_	_
Currency and deposits	_	_	_	_	_	_	_	_	_
Central bank	_	_	_	_	_	_	_	_	_
Short-term Long-term	_	_	_	_	_	_	_	_	_
Deposit-taking corporations, except the central bank	_	_	_	_	_	_	_	_	_
Short-term	_	_	_		_	_	_		_
Long-term General government	_	_	_	_	_	_	_	_	_
Short-term	_	_	_	_	_	_	_	_	_
Long-term	_	_	_	—	_	_	_	_	_
• • • • • • • • • • • • • • • • • • • •	• • • • • • • •		• • • • • • • •			• • • • • • •		• • • • • • • •	
nil or rounded to zero (including null cells) For sign conventions, see paragraphs 3 to 5 o	f the Explana	tory Notes.	(b)	For informat paragraph 7				test quarter,	see

(c) Excluding reserves.

LEVELS OF FOREIGN ASSETS(a)(b) continued

.

	2006-07	2007-08	2008-09	Jun Qtr 2008	Sep Qtr 2008	Dec Qtr 2008	Mar Qtr 2009	Jun Qtr 2009	Sep Qtr 2009
	\$m	\$m	\$m	\$m	\$m	\$m	\$m	\$m	\$m
			• • • • • • • •					• • • • • • • •	
r investment assets cont.	_	_	_	_	—	_	_	_	_
urrency and deposits cont.	—	_	_	—	—	—	_	_	—
Other sectors	—	_	_	—	—	—	_	_	—
Short-term Long-term	_	_	_	_	_	_	_	_	_
oans	_	_	_	_	_	_	_	_	_
Central bank	_	_	_	_	_	_	_	_	_
Other short-term Other long-term	_	_	_	_	_	_	_	_	_
Deposit-taking corporations, except									
the central bank Short-term	_	_	_	_	_	_	_	_	_
Long-term	_	_	_	_	_		_	_	_
General government	_	_	_	_	_	_	_	_	_
Short-term	—	—	—	—	—	—	—	—	-
Long-term Other sectors	_	_	_	_	_	_	_	_	_
Short-term	_	_	_	_	_	_	_	_	Ξ.
Long-term	_	_	_	_	_	-	-	-	-
nsurance, pension, and standardised									
guarantee schemes Central bank	_	_	_	_	_	_	_		
Deposit-taking corporations, except									
the central bank General government	—	—	—	_	—	—	—	_	—
Other sectors	_	_	_			_		_	_
rade credit and advances	_	-	-	-	_	_	_	_	_
Central bank	-	-	-	-	—	_	—	—	—
Short-term Long-term			I I	_	_	_	_	_	_
General government		_	_	_	_	_	_	_	_
Short-term		—	_	_	_	_	_	_	_
Long-term	-	-	_	—	_	_	—	—	—
Deposit-taking corporations, except									
the central bank Short-term	_	_	_	_	_	_	_	_	_
Long-term	—	_	_	_	—	_	—	—	—
Other sectors	_	—	—	—	—		—	_	—
Short-term Long-term	_	_	_	_	_	_	_	_	_
Other accounts receivable - other assets									
Central bank	_	_	_	_	_	_	_	_	_
Short-term	—	—	—	—	—	_	—	—	—
Long-term	_	—	—	_	_	_	_	_	—
Deposit-taking corporations, except the central bank	_	_	_	_	_	_	_	_	_
Short-term	_	_	_	_	_	—	_	_	_
Long-term	_	_	_	_	_	_	_	_	_
General government Short-term	_	_	_	_	_	—	_	_	_
Long-term	_	_	_	_	_	_	_	_	_
Other sectors	_	_	_	_	_	_	_	_	_
Short-term	_	_	_	_	—	—	_	_	_
Long-term	—	_	—	—	_	_	_	—	_

(a) For sign conventions, see paragraphs 3 to 5 of the Explanatory Notes. paragraph 7 of the Explanatory Notes.

.

) For information about the quality of data for the latest quarter, a paragraph 7 of the Explanatory Notes.

LEVELS OF FOREIGN ASSETS(a)(b) continued

.

	2006-07	2007-08	2008-09	Jun Qtr 2008	Sep Qtr 2008	Dec Qtr 2008	Mar Qtr 2009	Jun Qtr 2009	Sep Qtr 2009
	\$m	\$m	\$m	\$m	\$m	\$m	\$m	\$m	\$m
								• • • • • • • •	
Reserve assets	_	_	_	_	_	_	_	_	_
Monetary gold	_	_	—	_	_	_	—	—	_
Gold bullion	—	—	—		—	—	—	—	
Unallocated gold accounts	_	_	_	_	_	_	_	_	_
Special drawing rights	_	_	—	_	_	_	_	_	_
Reserve position in the IMF	—	—	—	—	—	—	—	—	—
Other reserve assets	_	_	_	_	_	_	_	_	_
Currency and deposits	—	—	—	—	—	—	—	—	—
Claims on monetary authorities	—	_	—	—	—	—	—	—	—
Claims on other entities	_		_	_	_	_	_	_	_
Securities	_	_	_	_	_	_	_	_	_
Debt securities	—	—	—	—	—	—	_	—	—
Short-term	—	_	—	—	—	—	—	—	—
Long-term	—	—	—	—	—	—	—	—	—
Equity and investment fund shares	—	_	—		—	_	—	_	—
Financial derivatives	_	_	_	_	_	_	_	_	
Other claims	_	_	—	_	_	_	—	_	-

— nil or rounded to zero (including null cells)

(a) For sign conventions, see paragraphs 3 to 5 of the Explanatory Notes.

(b) For information about the quality of data for the latest quarter, see paragraph 7 of the Explanatory Notes.

LEVELS OF FOREIGN LIABILITIES(a)(b)

	2006-07	2007-08	2008-09	Jun Qtr 2008	Sep Qtr 2008	Dec Qtr 2008	Mar Qtr 2009	Jun Qtr 2009	Sep 20
	\$m	\$m	\$m	\$m	\$m	\$m	\$m	\$m	
						• • • • • • • •		• • • • • • • •	
DREIGN LIABILITIES	—	_	—	—	—	—	—	—	
rect investment liabilities	—	—	—	—	—	—	—	—	
Equity and investment fund shares Direct investment enterprises in direct investor Direct investor in direct investment enterprises	_	_	_	_	_	_	_	_	
(reverse investment) Between fellow enterprises	_	_	_	_	_	_	_	_	
Debt instruments	_	_	_	_	_	_	_	_	
Direct investment enterprises in direct investor Direct investor in direct investment enterprises (reverse investment)	_	_	_	—	_	_	_	_	
Between fellow enterprises	_	_	_	_	_	_	_	_	
rtofolio investment liabilities	_	_	_	_	_	_	_	_	
Equity and investment fund shares Deposit-taking corporations, except the central	—	—	—	_	_	_	_	-	
bank	_	_	_	_	_	_	_	-	
Other sectors	_	—	—	—	—	—	—	—	
Debt securities	_	_	_	_	-	-		—	
Central bank Short-term	_	_	_	_					
Long-term	_	—	—	-	-	—	-	-	
Deposit-taking corporations, except the central bank	_	_	_	_	_	_	_	_	
Short-term	_ 1	—	-	_	—	_	_	_	
Long-term	—	-	-	—	-	—	—	—	
General government Short-term	-	_	-	=	_	_	_	_	
Long-term	—	—	-	_	—	—	—	—	
Other sectors	—	-	_	—	—	—	—	—	
Short-term Long-term			_	_	_	_	_	_	
ancial derivatives liabilities(c)	_	_	_	_	_	_	_	_	
Central bank		_	_	_	_	_	_	_	
Deposit-taking corporations, except the central bank	_	_	_	_	_	_	_	_	
General government	_	—	_	_	_	_	_	_	
Other sectors	_		_	—	—	_	—	—	
ner investment liabilities	—	—	—	—	—	—	—	—	
Other equity	—	_	—	—	—	—	—	—	
Currency and deposits	—	—	—	—	—	—	—	—	
Central bank Short-term	_	_	_	_	_	_	_	_	
Long-term	_		_	_	_	_	_	_	
Deposit-taking corporations, except the central									
bank	—	_	—	—	—	—	—	—	
Short-term	_	_	_	_	_	_	_	_	
Long-term	_	_	_	_	_	_	_	_	
General government Short-term	_	_	_	_	_	_	_	_	
Long-term	_	_	_	_	_	_	_	_	
Other sectors	_	_	_	_	_	_	_	_	
Short-term	_	_	_	_	_	_	_	_	
Long-term	_	_	—	—	—	—	—	—	

.

(a) For sign conventions, see paragraphs 3 to 5 of the Explanatory Notes.

.

(b) For information _____ of the Explanatory Notes. ality

(c) Excluding reserves.

LEVELS OF FOREIGN LIABILITIES (a) (b) continued

	2006-07	2007-08	2008-09	Jun Qtr 2008	Sep Qtr 2008	Dec Qtr 2008	Mar Qtr 2009	Jun Qtr 2009	Sep 20
	\$m	\$m	\$m	\$m	\$m	\$m	\$m	\$m	
er investment lichilities and			• • • • • • • •	• • • • • • •		• • • • • • • •		• • • • • • •	
er investment liabilities cont.	_	_	_	_	_	_	_	_	
Loans Central bank	_	_	_	_	_	_	_	_	
IMF credit and loans from IMF	_	_	_		_	_	_	_	
Other short-term	—	—	—	_	—	—	—	—	
Other long-term	—	_	—	_	_	_	_	_	
Deposit-taking corporations, except the central bank									
Short-term	_	_	_	_	_	_	_	_	
Long-term	_	—	—		_	_	—	_	
General government	_	_	_	_	_	_	_	_	
Short-term	—	—	—		—	—	—	—	
Long-term	_	_	_		_	_	—	_	
Other sectors Short-term	—	—	—		—	_	—	_	
Long-term	_	_	_	_	_	_	_		
Insurance, pension, and standardised guarantee									
schemes	_	_	_	_	_	_	_	_	
Central bank	—	—	—	—	-	-	-	—	
Deposit-taking corporations, except the central bank									
General government	_	_	_						
Other sectors	_	_	_	_	-	-	_	_	
Trade credit and advances	_	_	_	_	_	_	_	_	
Central bank	—	—	-	—	-	—	—	—	
Short-term	—	-	-	—	_	_	—	_	
Long-term		_		_	_	_	_	_	
General government Short-term					_	_	_	_	
Long-term	_	-	_	_	_	_	_	_	
Deposit-taking corporations, except the central									
bank	—	_	_		_	_	—	_	
Short-term	-	_	_	_	—	_	—	_	
Long-term	—	_	—	_	_	_	—	_	
Other sectors Short-term	—	—	—	—	—	—	—	—	
Long-term	_	_	_	_	_	_	_	_	
Other accounts payable—other liabilities	_	_	_	_	_	_	_	_	
Central bank	_	_	_		_	_	_	_	
Short-term	—	—	—	_	—	—	—	—	
Long-term	_	_	_		_	_	—	_	
Deposit-taking corporations, except the central									
bank Short-term	_	_	_	_	_	_	_	_	
Long-term	_	_	_	_	_	_	_	_	
General government	_	_	_	_	_	_	_	_	
Short-term	—	—	—	—	_	—	—	—	
Long-term	—	—	—	—	—	—	—	—	
Other sectors	—	—	—	—	—	—	—	—	
Short-term Long-term		_	_	_	_	_	_	_	
				_	_	_	—	_	
Special drawing rights	_	_	_	_	_	_	_	_	

(a) For sign conventions, see paragraphs 3 to 5 of the Explanatory Notes.

(b) For information about the quality of data for the latest quarter, see paragraph 7 of the Explanatory Notes.



FOREIGN DEBT LEVELS(a)(b)

	2006-07	2007-08	2008-09	Jun Qtr 2008	Sep Qtr 2008	Dec Qtr 2008	Mar Qtr 2009	Jun Qtr 2009	Sep Qtr 2009
	\$m	\$m	\$m	\$m	\$m	\$m	\$m	\$m	\$m
		• • • • • • • •		• • • • • • •	• • • • • • • •	••••		••••	
SSETS	_	_	_	_	_	_	_	_	_
ublic sector	_	_	_	_	_	_	_	_	_
General government	_	_	_	_	_	_	_	_	_
Financial corporations	_	_	_	_	_	_	_	_	_
Central Bank Central Borrowing Authorities	_	_	_	_	_	_	_	_	_
Other financial corporations	np	np	np	np	np	np	np	np	np
Non-financial corporations	np	np	np	np	np	np	np	np	np
ivate sector	_	_	_	_	_	_	_	_	_
Financial corporations	_	_	_	_	_	_	_	_	_
Non-financial corporations	—	—	—	—	—	—	—	—	—
ABILITIES	_	_	—	_	_	_	_	_	—
ublic sector	—	_	_	_	_	_	_	_	
General government	_	_	_	—	_	—	_	_	—
Debt domiciled abroad Debt domiciled in Australia	_	_	_	_	_	_	_	_	
Financial corporations	np	np	np	np	np	np	np	np	np
Central Bank	_	_	_	_	_		_	—	-
Debt domiciled abroad Debt domiciled in Australia	_	_	_	_	_	_	_		Ξ.
Central Borrowing Authorities	_	_	_	_	_	_	_	_	_
Debt domiciled abroad	_	_	_	-	-	_	_	—	—
Debt domiciled in Australia	—	—	-	_	_	—	-	—	—
Other financial corporations Debt domiciled abroad	np	np np	np np	np np	np np	np np	np np	np np	np np
Debt domiciled in Australia	np np	np	np	np	np	np	np	np	np
Non-financial corporations	np	np	np	np	np	np	np	np	np
Debt domiciled abroad Debt domiciled in Australia	np	np	np	np	np	np	np	np	np
ivate sector	np	np	np	np	np	np	np	np	np
	-	_	_	_	_		_	_	
Financial corporations Non-financial corporations	_	_	_	_	_	_	_	_	_
ET FOREIGN DEBT	_	_	_	_	_	_	_	_	_
ublic sector	_	_	_	_	_	_	_	_	_
General government	_	_	_	_	_	_	_	_	_
Financial corporations	np	np	np	np	np	np	np	np	np
Central Bank	—	—		_	—	—	_	—	_
Central Borrowing Authorities Other financial corporations	np	np	np	np	np	np	np	np	np
Non-financial corporations	np	np	np	np	np	np	np	np	np
ivate sector			_	_		_	_		- -
Financial corporations	_	_	_	_	_	_	_	_	_
Non-financial corporations	_	_	_	_	_	_	_	_	_

— nil or rounded to zero (including null cells)

.

np not available for publication but included in totals where applicable, unless otherwise indicated

(a) For sign conventions, see paragraphs 3 to 5 of the Explanatory Notes.
(b) For information about the quality of data for the latest quarter, see paragraph 7 of the Explanatory Notes.

GROSS EXTERNAL DEBT LIABILITIES(a)(b)(c)(d): Levels

	2006–07	2007–08	2008–09	Jun Qtr 2008	Sep Qtr 2008	Dec Qtr 2008	Mar Qtr 2009	Jun Qtr 2009	Sep Qtr 2009
	\$m	\$m	\$m	\$m	\$m	\$m	\$m	\$m	\$m
• • • • • • • • • • • • • • • • • • • •	• • • • • • • •			• • • • • • • •		• • • • • • • •	• • • • • • • • •	• • • • • • • •	• • • • • • •
Direct investment liabilities	_	—	—	_	—	—	—	—	—
External debt liabilities to affiliated enterprises External debt liabilities to direct investors	_	_	_	_	_	_	_	_	_
Other liabilities	_	_	_	_	—	_	_	_	_
General government	_	_	_	_	_	_	_	_	_
Short term Money market instruments	np np	np np	np np	np np	np np	np np	np np	np np	np np
Long term	· 						_		
Bonds and notes	_	_	_	_	_	_	_	_	_
Loans and other liabilities	—	—	—	—	—	_	—	—	—
Financial corporations	_	—	—	—	—	—	—	—	—
Monetary authorities	_	_	_	_	_	_	_	_	—
Short term Currency and deposits	_	_	_	_	_	_	_	_	_
Depository corporations	_	_	_	_			_		_
Short term	_	_	_	_	_	_	_	_	_
Money market instruments	—	—	—	—	—	_	_	-	-
Trade credits Loans and other liabilities	_	_	_	_		_	Z		
Currency and deposits	_	_	_	_	_		7	— —	
Long term	_	_	_	_	-	_	_	_	-
Bonds and notes Loans and other liabilities	_	_	_	_	-	_		-	_
	—				_	_		_	_
Other financial corporations Short term	_	_	2					_	_
Money market instruments	—	_	_	-	_	_	_	_	_
Trade credits		— —	—	—	_	_	_	_	_
Loans and other liabilities		_		_	_	_	_	_	_
Long term Bonds and notes				_	_	_	_	_	_
Trade credits	-	-	_	_	_	_	_	_	_
Loans and other liabilities	-	-	_	_	_	_	_	_	_
Other sectors	—	—	—	—	—	—	—	—	—
Short term Money market instruments	_	_	_	_	_	_	_	_	_
Trade credits	np	np	np	np	np	np	np	np	np
Loans and other liabilities	np	np	np	np	np	np	np	np	np
Long term	—	—	_	_	—	—	—	—	_
Bonds and notes									
Trade credits Loans and other liabilities	np np	np np	np np	np np	np np	np np	np np	np np	np np
ROSS EXTERNAL DEBT(e)				_			_		· _
inancial derivatives liabilities	_	_	_	_	_	_	_	_	_
FOREIGN DEBT LIABILITIES(f)	_	_	_	_	_	_	—	_	_

— nil or rounded to zero (including null cells)

np not available for publication but included in totals where applicable, unless otherwise indicated

(a) Instruments are valued at market value or best available proxy.

(b) Liabilities include accrued interest and exclude equity and financial derivative liabilities.

(c) The short term/long term classification is on an original maturity basis.

(d) For information about the quality of data for the latest quarter, see paragraph7 of the Explanatory Notes.

.

(e) Gross External Debt as defined in External Debt Statistics: Guide for Compilers and Users.

(f) Foreign Debt Liabilities as shown in ABS's International Investment Position.



CURRENCY AND RESIDUAL MATURITY OF FOREIGN DEBT(a)(b)(c)-September Quarter 2009

United UK Australian Pound Swiss States Japanese Reserve Sterling Dollar Dollar Other Total Yen Euro Franc Assets Contractually due for repayment: \$m \$m \$m \$m \$m \$m \$m \$m \$m . . . ASSETS Less than or up to 90 days Greater than 90 days and up to 6 months Greater than 6 months and up to 1 year Greater than 1 year and up to 5 years Greater than 5 years Total LIABILITIES Less than or up to 90 days Greater than 90 days and up to 6 months Greater than 6 months and up to 1 year Greater than 1 year and up to 5 years Greater than 5 years Total — nil or rounded to zero (including null cells) (b) See paragraph 18 of the Explanatory Notes. (c)

(a) For sign conventions, see paragraphs 3 to 5 of the Explanatory Notes.

For information about the quality of data for the latest quarter, see paragraph 7 of the Explanatory Notes.

EXCHANGE RATES(a)

	2006-07	2007-08 2	2008-09	Jun Qtr 2008	Sep Qtr 2008	Dec Qtr 2008	Mar Qtr 2009	Jun Qtr 2009	Sep Qtr 2009
• • • • • • • • • • • • • • • • • • • •	UN	ITS OF F	FOREIGN	I CURRE	NCY PE	R \$A		• • • • • • • •	
End of period									
United States dollar	_	_	_	_	_	_	_	_	_
UK pound sterling	—	—	_	—	_	—	—	_	_
Euro	—	—	—	—	_	—	—	—	_
Japanese yen	_	—	—	—	—	—	—	—	_
Special drawing rights	_	_	_	_	_	—	—	_	_
Period average									
United States dollar	_	_	_	_	_	_	_	_	_
UK pound sterling	_	_	_	_	_	_	_		_
Euro	_	_	_	_	_	_	_	_	_
Japanese yen	_	_	_	_	_	_	_	_	_
Special drawing rights	_	—	—	—	—	—	—	—	_
	TRADE-	WEIGHTE	D INDE	X OF VAL	UE OF	THE \$A	(b)		
End of period	_	_	_	_	_	_	_	_	_
Period average	_	_	_	_	_	_	_	_	-
0									
• • • • • • • • • • • • • • • • • • • •	• • • • • • • • • •				• • • • • • •				
 — nil or rounded to zero (in 	cluding null cel	ls)		(b) Ma	y 1970 = 1	LOO. The Tra	de-weighted	index is re-w	eighted
(a) Exchange rates and the	Trade-weighted	index are pro	vided by	anr	nually on 1	October and	on special o	ccasions if re	quired.

.

. .

the Reserve Bank of Australia in respect of each trading day. Period averages are derived from these rates.

FOREIGN ASSETS AND LIABILITIES(a)(b): **By Industry**(c)

	2006–07	2007–08	2008–09	Jun Qtr 2008	Sep Qtr 2008	Dec Qtr 2008	Mar Qtr 2009	Jun Qtr 2009	Sep Qtr 2009
	\$m	\$m	\$m	\$m	\$m	\$m	\$m	\$m	\$m
	FORE	FIGN AS	SETS - TF	RANSACT	IONS				
T-4-1			0210 11		10110				
Total	_	—	_	—	_			—	_
Mining Manufacturing	—	—	—	—	—	—	—	—	—
Manufacturing Electricity, gas, water and waste services	_	_	_	_	_	_	_	_	_
Wholesale trade	_	_	_	_	_	_	_	_	_
Retail trade	_	_	_	_	_	_	_	_	_
Transport postal and warehousing	_	_	_	_	_	_	_	_	_
Financial and insurance services(d)	_	_	_	_	_	_	_	_	_
Rental, hiring and real estate services	_	_	_	_	_	_	_	_	_
Other industries(e)	_	_	—	—	_	_	_	_	_
Unallocated	np	—	—	—	_	—		—	—
FC	DREIGN A	SSETS	- LEVELS	AT END	OF PERI	•••••			
Total	_	_	_		_	_	_	—	
	_	_	_	_	_	_	_	_	
Mining Manufacturing	—	—	_	—	_	—		—	—
Electricity, gas, water and waste services	_	_	_	_	_	_	_		
Wholesale trade	_	_	_	_	_	_	_		
Retail trade	_	_	_	_	_	_	_	- N	—
Transport postal and warehousing	—	—	—	—	—	—	—	—	_
Financial and insurance services(d)	_	_	_	_	_	-	-	—	—
Rental, hiring and real estate services	_	_	_	—	_	—	_	—	_
Other industries(e) Unallocated	_	_			Ξ.	_	Z		_
	FOREI	GN LIABI	LITIES -	TRANSA	CTIONS —				
lotal									
		_					_		
Mining		-		_	_	_	_	_	_
Mining Manufacturing		Ξ	Ē	=					
Mining Manufacturing Electricity, gas, water and waste services						 	 	 	
Mining Manufacturing Electricity, gas, water and waste services Wholesale trade Retail trade						 	 	 	
Mining Manufacturing Electricity, gas, water and waste services Wholesale trade Retail trade Transport postal and warehousing						 	 	 	
Mining Manufacturing Electricity, gas, water and waste services Wholesale trade Retail trade Transport postal and warehousing Financial and insurance services(d)						 			
Mining Manufacturing Electricity, gas, water and waste services Wholesale trade Retail trade Transport postal and warehousing Financial and insurance services(d) Rental, hiring and real estate services					 				
Mining Manufacturing Electricity, gas, water and waste services Wholesale trade Retail trade Transport postal and warehousing Financial and insurance services(d) Rental, hiring and real estate services Other industries(e)									
Mining Manufacturing Electricity, gas, water and waste services Wholesale trade Retail trade Transport postal and warehousing Financial and insurance services(d) Rental, hiring and real estate services Other industries(e)									
Mining Manufacturing Electricity, gas, water and waste services Wholesale trade Retail trade Fransport postal and warehousing Financial and insurance services(d) Rental, hiring and real estate services Other industries(e) Jnallocated(f)	EIGN LIA	BILITIES			 D OF PE				
Mining Manufacturing Electricity, gas, water and waste services Wholesale trade Retail trade Transport postal and warehousing Financial and insurance services(d) Rental, hiring and real estate services Other industries(e) Unallocated(f)	EIGN LIA	BILITIES			 D OF PE		 		
Mining Manufacturing Electricity, gas, water and waste services Wholesale trade Retail trade Transport postal and warehousing Financial and insurance services(d) Rental, hiring and real estate services Other industries(e) Unallocated(f) FO R FO R	EIGN LIA	BILITIES		 S AT EN	 D OF PE				
Mining Manufacturing Electricity, gas, water and waste services Wholesale trade Retail trade Transport postal and warehousing Financial and insurance services(d) Rental, hiring and real estate services Other industries(e) Unallocated(f) FO R Total Mining	EIGN LIA	BILITIES		S AT EN	 D OF PE 				
Mining Manufacturing Electricity, gas, water and waste services Wholesale trade Retail trade Transport postal and warehousing Financial and insurance services(d) Rental, hiring and real estate services Other industries(e) Unallocated(f) FO R Total Mining Manufacturing	EIGN LIA	BILITIES		S AT EN	 D OF PE 				
Mining Manufacturing Electricity, gas, water and waste services Wholesale trade Retail trade Transport postal and warehousing Financial and insurance services(d) Rental, hiring and real estate services Other industries(e) Unallocated(f) FO R Total Mining Manufacturing Electricity, gas, water and waste services Wholesale trade	EIGN LIA	BILITIES		S AT EN	 D OF PE				
Mining Manufacturing Electricity, gas, water and waste services Wholesale trade Retail trade Transport postal and warehousing Financial and insurance services(d) Rental, hiring and real estate services Other industries(e) Unallocated(f) FO R Total Mining Manufacturing Electricity, gas, water and waste services Wholesale trade Retail trade	EIGN LIA	BILITIES		S AT EN					
Mining Manufacturing Electricity, gas, water and waste services Wholesale trade Retail trade Transport postal and warehousing Financial and insurance services(d) Rental, hiring and real estate services Other industries(e) Unallocated(f) FO R Total Mining Manufacturing Electricity, gas, water and waste services Wholesale trade Retail trade Transport postal and warehousing	EIGN LIA	BILITIES		S AT EN					
Mining Manufacturing Electricity, gas, water and waste services Wholesale trade Retail trade Transport postal and warehousing Financial and insurance services(d) Rental, hiring and real estate services Other industries(e) Unallocated(f) FOR Total Mining Manufacturing Electricity, gas, water and waste services Wholesale trade Retail trade Transport postal and warehousing Financial and insurance services(d)	EIGN LIA	BILITIES		S AT EN					
Mining Manufacturing Electricity, gas, water and waste services Wholesale trade Retail trade Transport postal and warehousing Financial and insurance services(d) Rental, hiring and real estate services Other industries(e) Unallocated(f) FOR Total Mining Manufacturing Electricity, gas, water and waste services Wholesale trade Retail trade Transport postal and warehousing Financial and insurance services(d) Rental, hiring and real estate services	EIGN LIA	BILITIES	S - LEVEL	S AT EN					
Mining Manufacturing Electricity, gas, water and waste services Wholesale trade Retail trade Transport postal and warehousing Financial and insurance services(d) Rental, hiring and real estate services Other industries(e) Unallocated(f) FOR Total Mining Manufacturing Electricity, gas, water and waste services Wholesale trade Retail trade Transport postal and warehousing Financial and insurance services(d) Rental, hiring and real estate services Other industries(e)	EIGN LIA	BILITIES		S AT EN					
Mining Manufacturing Electricity, gas, water and waste services Wholesale trade Retail trade Transport postal and warehousing Financial and insurance services(d) Rental, hiring and real estate services Other industries(e) Unallocated(f) FOR Total Mining Manufacturing Electricity, gas, water and waste services Wholesale trade Retail trade Transport postal and warehousing Financial and insurance services(d) Rental, hiring and real estate services Other industries(e)	EIGN LIA	BILITIES		S AT EN	 D OF PE 				
Mining Manufacturing Electricity, gas, water and waste services Wholesale trade Retail trade Transport postal and warehousing Financial and insurance services(d) Rental, hiring and real estate services Other industries(e) Unallocated(f) FOR Total Mining Manufacturing Electricity, gas, water and waste services Wholesale trade Retail trade Transport postal and warehousing Financial and insurance services(d) Rental, hiring and real estate services Other industries(e) Unallocated(f)	EIGN LIA	BILITIES				 	 		
Mining Manufacturing Electricity, gas, water and waste services Wholesale trade Retail trade Transport postal and warehousing Financial and insurance services(d) Rental, hiring and real estate services Other industries(e) Unallocated(f) FOR Total Mining Manufacturing Electricity, gas, water and waste services Wholesale trade Retail trade Transport postal and warehousing Financial and insurance services(d) Rental, hiring and real estate services Other industries(e) Unallocated(f) — nil or rounded to zero (including null cells)	 								
Mining Manufacturing Electricity, gas, water and waste services Wholesale trade Retail trade Transport postal and warehousing Financial and insurance services(d) Rental, hiring and real estate services Other industries(e) Unallocated(f) FOR Total Mining Manufacturing Electricity, gas, water and waste services Wholesale trade Retail trade Transport postal and warehousing Financial and insurance services(d) Rental, hiring and real estate services Other industries(e) Unallocated(f) — nil or rounded to zero (including null cells) np not available for publication but included ir	 			 See parag Includes R		– – – – – – – – – – – – – – – – – – –			
Total Mining Manufacturing Electricity, gas, water and waste services Wholesale trade Retail trade Transport postal and warehousing Financial and insurance services(d) Rental, hiring and real estate services Other industries(e) Unallocated(f) — nil or rounded to zero (including null cells) np not available for publication but included ir unless otherwise indicated						– – – – – – – e Explanatory and Central B	Notes.		
Mining Manufacturing Electricity, gas, water and waste services Wholesale trade Retail trade Transport postal and warehousing Financial and insurance services(d) Rental, hiring and real estate services Other industries(e) Unallocated(f) FOR Total Mining Manufacturing Electricity, gas, water and waste services Wholesale trade Retail trade Transport postal and warehousing Financial and insurance services(d) Rental, hiring and real estate services Other industries(e) Unallocated(f) — nil or rounded to zero (including null cells) np not available for publication but included ir						– – – – – – – – – – – – – – – – – – –	Notes. orrowing Autl	ding enterpris	ses placed



SELECTED INTERNATIONAL ACCOUNTS RATIOS(a)(b)

	2006-07	2007–08 2	2008–09	Jun Qtr 2008	Sep Qtr 2008	Dec Qtr 2008	Mar Qtr 2009	Jun Qtr 2009	Sep Qtr 2009
		\$	MILLION						
GDP	_	_	_	_	_	_	_	_	nya
	RAT	rios to (GDP (PE	RCENTA	GE)		• • • • • • • •		
Current account	_	_	_	_	_	_	_	_	_
Goods and Services Credits Debits									
Primary income	—	_	_	_	_	_	_	_	_
Net International Investment Position	_	_	_	_	_	_	_	_	_
Net foreign equity Net foreign debt	_	_	_	_	_	_	_	_	_
RATIOS	TO GOOD	S AND SI	ERVICES	CREDIT	S (PERC	ENTAGE)		
Net investment income	_	_	_	_	_	_	_	_	_
Net foreign equity Net foreign debt			_	_	_	-	Ξ	=	Ξ
 nil or rounded to zero (including null cells) 							• • • • • • • •		

nya not yet available

(a) Derived from current price original data. The net international investment position ratios are derived from the net foreign liabilities at the end of the period and GDP for the year ended with that period. Other ratios use only data for the year ended with the period shown.

(b) Annualised ratios using quarterly GDP have been suppressed. Refer to page 5 for more information.

	2006-07	2007-08	2008-09	Jun Qtr 2008	Sep Qtr 2008	Dec Qtr 2008	Mar Qtr 2009	Jun Qtr 2009	Sep Qtr 2009
	\$m	\$m	\$m	\$m	\$m	\$m	\$m	\$m	\$m
	• • • • • • • •			•••••	• • • • • • •	• • • • • • • •	• • • • • • • •	• • • • • • •	
		BALANC	E OF PA	YMENIS					
CURRENT ACCOUNT	—	—	—	—	—	—	—	—	—
Goods and Services	_	_	_	_	_	_	_	_	_
Credits Debits	—	—	_	_	—	—	—	—	—
Goods	_	_	_	_	_	_	_	_	_
Credits	_	—	_	_	_	—	—	_	_
Debits	_	—	_	—	_	—	_	_	_
Services Credits	_	_	_	_	_	_	_	_	_
Debits	_	_	_	_	_	_	_	_	_
rimary income	_	_	_	_	_	_	_	_	_
Credits	—	_	_	_	_	_	_	_	_
Debits	_	—	_	_	_	—	_	_	_
econdary income Credits	_	_	_	_	_	_	_	_	
Debits	_	_	_	_	_	_	_	_	_
APITAL AND FINANCIAL ACCOUNT	_			-	-		_	_	
		_	_	_	_				
apital account Gross acquisitions/disposals of	_	_	_	_	_	-		-	—
non-produced non-financial assets	_		_		_	_	_	_	_
Credits	—	_	_	—	_	—	—	- 1	_
Debits	—	—	-		-		—	_	—
Capital transfers Credits	_	_	—			_	_	_	_
Debits	_		_	2		_	_	_	_
nancial account	_		_			_	_	_	_
Direct investment		—	_	_	_	_	_	_	_
Assets	1	—	—	—	_	_	_	_	_
Liabilities	_	_	-	_	_	_	_	_	_
Portfolio investment Assets	—		_	_	_	_	_	_	_
Liabilities	_	_	_	_	_	_	_	_	_
Financial derivatives	_	_	_	_	_	_	_	_	_
Assets	—	—	—	—	—	—	—	—	—
Liabilities	_	_	_	—	_	_	_	_	_
Other investment Assets	_	_	_	_	_	_	_	_	_
Liabilities	_	_	_	_	_	_	_	_	_
Reserve assets	_	_	_	_	_	_	_	_	_
ET ERRORS AND OMISSIONS	_	_	_	_	_	_	_	_	_
		ATIONAL	INVEST						
et International Investment Position	_	_	_	_	_	_	_	_	_
Net foreign equity	_	_	_	_	_	_	_	_	_
Net foreign debt	—	—	—	_	—	—	—	—	—
et international investment transactions				_	_	_	_	_	
	_	_	_		_	_	_	_	_
Net foreign equity transactions Net foreign debt transactions	_	_	_	_	_	_	_	_	_
 nil or rounded to zero (including null cells) 			(b)				s issue of this		
) For sign conventions, see paragraphs 3 to	5 of the Expla	anatory Notes			ing estimate		the previous		

CURRENT ACCOUNT

CAPITAL AND FINANCIAL

ACCOUNT

	CONNENT	URRENT ACCOUNT						ACCOUN			
	Current account	Goods and services	Goods and services credits	Goods and services debits	Primary income	Primary income credits	Primary income debits	Secondary income	Capital account	Financial account	N ERRO A OMISSIO
	\$m	\$m	\$m	\$m	\$m	\$m	\$m	\$m	\$m	\$m	
		• • • • • • • •					• • • • • • •	• • • • • • • • • •			
993–94 994–95	_	_	_	_	_	_	_	_	_	_	
995–96	_	_	_	_	_		_	_	_	_	
96-97	_	_	—	_	—	—	—	_	_	_	
997–98 998–99	—	—	—	—	—	—	—	—	—	—	
99–99	_	_	_	_	_	_	_	_	_	_	
000-01	_		_	_	_		_	_	_	_	
001-02	_	_	—	_	—	—	—	_	_	_	
)02–03)03–04	—		—	—	—		—	—	—	—	
)03–04)04–05	_	_	_	_	_	_	_	_	_		
05-06	_	_	_	_	_	_	_	_	_	_	
06–07	—	—	—	—	—	—	—	—	—	-	
007-08	_	_	_	_	_	_	_	_	_		
008-09	_	_	_	_	—	_	_	_		—	
002-03											
December March	_	_	_	_	_	_	_				
June	_	_	_	_		_	_	_	_		
03–04											
September	_	_	_	_	_	_	_	_	_	_	
December	—	_	—	_	-	_	-	_	_	—	
March	—	—	—	Ţ	-	-	—	—	—	—	
June	_	_	_	-	—		_	_	_	_	
04–05											
September December	_					_	_	_	_	_	
March	_	1		_	_	_	_	_	_	_	
June	—	_	—		-	_	_	—	—	_	
05–06											
September	—	<u> </u>	_	_	_	_	_	—	—	—	
December	—	-	—	—	—	—	—	—	—	—	
March June	_	_	_	_	_	_	_	—	—	_	
	_	_	_	_	_	_	_	_	_	_	
06–07 September	_	_	_	_	_	_	_	_	_	_	
December	_	_	_	_	_	_	_	_	_	_	
March	_	_	_	_	_	_	_	_	_	_	
June	—	_	—	—	—		—	—	—	—	
07–08											
September	_	_	—	—	_	_	_	_	_	_	
December	—	_	—	—			—	—	_	_	
March June	_	_	_	_	_	_	_	_	_	_	
	_			—	_	_		—		—	
08–09 September	_		_	_	_	_		_	_	_	
December	_	_	_	_	_	_	_	_	_	_	
March	_	_	_	_	_	_	_	_	_	_	
June	_	_	—	—	—	—	—	_	_	—	
09–10											
September	_	_	_	_	_	_	_		_	_	

— nil or rounded to zero (including null cells)

(a) For sign conventions, see paragraphs 3 to 5 of the Explanatory Notes.

BALANCE OF PAYMENTS, Historical Summary(a): Seasonally Adjusted Goods Goods and Goods and Primary Primary Primary Current and services services income income Secondary credits debits credits debits account services income income \$m \$m \$m \$m \$m \$m \$m \$m 1999-2000 December March ____ _ _ _ _ _ June 2000-01 September December March _ _ _ June 2001-02 September December _ March June 2002-03 September December March _ June 2003-04 September December _ _ _ _ _ March June 2004-05 September December March June 2005–06 September December March June 2006-07 September December March June 2007-08 September December _ _ _ _ _ March _

2009-10 September nil or rounded to zero (including null cells)

_

June 2008-09 September December March

June

.

(a) For sign conventions, see paragraphs 3 to 5 of the

Explanatory Notes.

_

.

	NET INTERNATIONAL INVESTMENT POSITION			FOREIGN ASSETS			Foreign liabilities		
							FUREI	AIN LIABIL	ES
	Total	Net Foreign Equity	Net Foreign Debt	Total	Equity	Debt	Total	Equity	Debt
	\$m	\$m	\$m	\$m	\$m	\$m	\$m	\$m	\$m
1000 04									
1993–94 1994–95	_	_	_	_	_	_	_	_	_
L995–96	_	_	_	_	_	_	_	_	_
L996–97	_	_	_	_	_	_	_	_	_
.997–98	—	—	—	—	—	—	—	—	—
.998–99 .999–2000	_	_	_	_	_	_	_	_	_
2000-01	_	_	_	_	_	_	_	_	_
2001-02	_	_	_	_	_	_	_	_	_
002–03	_	_	—	_	_	_	_	_	_
003-04	—	—	—	—	—	—	—	—	—
004–05 005–06	_	—	—	—	—	—	—	—	_
2005-06	_	_	_	_	_	_	_	_	_
2007-08	_	_	_	_	_	_	_	_	_
008–09	_	_	_	_	_	_	_	_	_
002-03									
December	_	—	_	_	_	_	_	—	_
March	—	—	—	—	—	—	—	-	_
June	_	—	—	—	—	—	—	—	_
003–04									
September	_	—	—	_	—	-	—		-
December March	_	_	_	_					
June	_	_				2		_	_
004-05									
September	_		_			_	_	_	_
December		_	_	—			_	_	_
March	- 1	—		-	—	—	—	—	_
June	-	—	—	-	—	—	—	—	—
005-06									
September	-	_	—	_	—	—	—	—	—
December Mareh	-	_	—	—	—	—	_	—	—
March June	_	_	_	_	_	_	_	_	_
006-07									
September	_	_	_	_	_	_	_	_	_
December	_	_	_	_	_	_	_	_	_
March	_	_	_	_	_	_	_	_	—
June	—	—	—	—	—	—	—	—	—
007–08									
September	—	—	—	—	—	—	—	—	_
December Mareh	_	—	—	—	—	—	_	—	—
March June	_	_	_	_	_	_	_	_	_
	_	_	_		_		_	_	
008–09 September		_		_		_			
December	_	_	_	_	_	_	_	_	_
March	_	_	_	_	_	_	_	_	_
June	_	_	_	_	_	_	_	_	—
2009–10									
September	_	_	_	_	_	_	_	_	_

— nil or rounded to zero (including null cells)

(a) For sign convention, see paragraphs 3 to 5 of the Explanatory Notes.

(b) For information about the quality of data for the latest quarter, see paragraph 7 of the Explanatory Notes.

EXPLANATORY NOTES

INTRODUCTION	1 This publication presents comprehensive details of Australia's international accounts: its balance of payments and international investment position statistics.
	2 The conceptual framework used in Australia's balance of payments and international investment position statistics is based on the Fifth edition of the International Monetary Fund's <i>Balance of Payments Manual</i> (BPM5, 1993). Descriptions of the underlying concepts and structure of the balance of payments and international investment position, and the sources, methods and terms used in compiling the estimates are presented in <i>Balance of Payments and International Investment Position, Australia: Concepts, Sources and Methods</i> (cat. no. 5331.0), which was released on 22 September, 1998.
SIGN CONVENTION	3 In keeping with balance of payments conventions, credit entries are shown without sign and debit items are shown as negative entries. However, references to debit items in Key points and Analysis and comments are made without regard to sign.
	4 International investment position statistics follow the balance of payments sign convention. For foreign liabilities, position data and any transaction increase or other flow increase in liabilities is shown without sign. A negative sign for transactions and other flows in liabilities denotes a fall in liabilities. For foreign assets, position data and any transaction increase or other flow increase in assets is shown with a negative sign. Transactions and other flows in assets shown without sign denote a decrease in assets.
	5 Movements over time are expressed as percentage changes. A minus sign means a decrease in credit entries, a decrease in debit entries, a decrease in a surplus or an increase in a deficit. The absence of a sign means an increase in credit entries, an increase in debit entries, an increase in a surplus or a decrease in a deficit.
ACCURACY AND RELIABILITY	6 The transactions recorded in the balance of payments are of many different kinds, and therefore the compilation of balance of payments and international investment position estimates entails the use of a very wide range of statistical data of varying degrees of accuracy and timeliness.
	7 Care should be exercised in the use and interpretation of estimates in this publication. While every effort is made to ensure the accuracy and reliability of estimates; for the latest quarter estimates for the non-goods items are based on preliminary data from providers (using careful estimates where exact figures are unavailable) and fewer survey responses than subsequent estimates. Also, detailed investigations into reported data may be ongoing. As late returns are received, investigations are finalised and more accurate data come to hand, revisions will be made to improve the quality of these estimates.
SEASONAL ADJUSTMENT	8 The quarterly current account series in this publication are affected to some extent by seasonal influences and it is useful to recognise and take account of this element of variation.
	9 The seasonally adjusted statistics in this publication use the concurrent seasonal adjustment technique and Autoregressive Integrated Moving Average (ARIMA) Modelling to estimate factors for the current and previous quarters. Under concurrent seasonal adjustment, the estimates of seasonal factors are fine tuned as new original estimates become available each period. The seasonally adjusted estimates are subject to revisions at each reference quarter as the estimates of seasonal factors are improved. For more information on seasonal adjustment methods, see <i>Information Paper: An Introductory Course on Time Series Analysis, Jan 2005</i> (cat. no. 1346.0.55.001), <i>Time Series Analysis Frequently Asked Questions, 2003</i> (cat. no. 1346.0.55.002), alternatively contact the

Assistant Director, Time Series Analysis on (02) 6252 6345 or e-mail <time.series.analysis@abs.gov.au>.

.

.

EXPLANATORY NOTES continued

SEASONAL ADJUSTMENT **10** ARIMA modelling relies on the characteristics of the series being analysed to project continued future period data. ARIMA modelling is used on a case-by-case basis where it results in reduced revisions to seasonally adjusted series when subsequent data become available. The projected values are temporary, intermediate values, that are only used internally to improve the estimation of the seasonal factors. The projected data do not affect the original estimates and are discarded at the end of the seasonal adjustment process. The ARIMA model is assessed as part of the annual re-analysis and, following the 2008 annual re-analysis, 45 of the 54 directly seasonally adjusted trade in goods and services time series use an ARIMA model. For more information on the details of ARIMA modelling see Feature article: Use of ARIMA modelling to reduce revisions in the October 2004 issue of Australian Economic Indicators (cat. no. 1350.0). TREND ESTIMATES **11** The trend estimates are derived by applying a 7-term Henderson moving average to the seasonally adjusted series. The 7-term Henderson average (like all Henderson averages) is symmetric, but as the end of a time series is approached, asymmetric forms of the average are applied. While the asymmetric weights enable trend estimates for recent quarters to be produced, it does result in revisions to the estimates for the most recent three quarters as additional observations become available. There may also be revisions because of changes in the original data and as a result of the re-estimation of the seasonal factors. For more information on trend estimates methods, see Information Paper: A Guide to Interpreting Time Series - Monitoring Trends (cat. no. 1349.0), alternatively contact the Assistant Director, Time Series Analysis on (02) 6252 6345 or e-mail <time.series.analysis@abs.gov.au>. CHAIN VOLUME MEASURES **12** To enable analysis of the movement of goods and services in 'real' terms, estimates of chain volume measures are compiled and published each quarter. Chain volume measures are derived by deflating the original current price series by specially compiled measures of price change. The reference year for chain volume measures is the year prior to the latest complete financial year incorporated in this issue. The reference year is updated with the release of each September quarter issue of this publication. Prior to the reference year chain volume measures are non-additive, in that the component chain volume measures of an aggregate will not add through to the chain volume measure of the total aggregate. For more information on chain volume measures refer to the ABS publication Information Paper: Australian National Accounts, Introduction of Chain Volume and Price Indexes (cat. no. 5248.0), which was released on 19 March, 1998. INDEXES **13** The quarterly implicit price deflators (IPDs) are derived by dividing current price IMPLICIT PRICE DEFLATOR estimates by the corresponding chain volume measures. Movements in IPDs can be (IPD) greatly affected by changes in the physical composition of the aggregates and their components. The quarterly IPDs derived from seasonally adjusted data are preferred to those using original data because the seasonal adjustment process removes some of the seasonal changes in the composition of this series. However, the seasonal adjustment process itself is also a possible source of distortion. TERMS OF TRADE **14** There are several ways of measuring the terms of trade. In the relevant Time Series Spreadsheets associated with this publication, the following index is used: $\frac{implicit price deflator for the credit item}{implicit price deflator for the debit item} x100$ Quarterly estimates of the terms of trade shown in table 6 of this publication are derived from seasonally adjusted data. CHAIN LASPEYRES **15** The chain Laspeyres indexes are derived by combining individual component prices with weights which reflect the average relative importance of the components in the previous year. These are then indexed to the relevant reference year. For all periods since the latest reference year, reference year weights are used.

EXPLANATORY NOTES continued

 FOREIGN DEBT
 16 Foreign debt levels as recorded in tables 30, 31 and 32 in this publication between direct investors and direct investment enterprises are recorded on a gross basis for assets and liabilities.

17 In table 32 'currency' refers to the currency in which assets or liabilities are likely to be repaid, while 'residual maturity' refers to the time remaining until an asset or liability is due to be fully repaid. Reserve assets are not allocated by currency. All reserve assets are allocated to the repayment category 'less than or equal to 90 days' although a range of maturities may be involved.

INDUSTRY DATA**18** The industry categories shown are based on the Australian and New Zealand
Standard Industrial Classification (ANZSIC), 1993 (1292.0). Industry statistics should be
treated with some caution as they do not necessarily reflect the industry of the end use
of the funds. First, the statistical unit (that is, the unit of observation and classification)
generally consists of all enterprises in an enterprise group within a single resident
institutional sector. The industry of this statistical unit, which may cover a broad range of
activities, is determined on the basis of the predominant activity of the unit as a whole
which may be quite different from the industry in which funds are used. Second,
financial enterprises such as trading and merchant banks, may borrow funds as principals
and then on-lend to clients in other industries.

COMMODITY BREAKDOWNS OF GENERAL MERCHANDISE **19** Commodity breakdowns of general merchandise credits are provided in table 7 (at current prices), 9 (at current prices, seasonally adjusted), 11 (chain volume measures, seasonally adjusted) and 13 (implicit price deflators, seasonally adjusted). The groupings shown are based on the United Nations' *Standard International Trade Classification*.

20 Commodity breakdowns of general merchandise debits are provided in table 8 (at current prices), 10 (at current prices, seasonally adjusted), 12 (chain volume measures, seasonally adjusted) and 14 (implicit price deflators, seasonally adjusted). The three broad end-use categories - *Consumption goods, Capital goods and Intermediate and other merchandise goods* - are based on United Nations' *Classification of Broad Economic Categories* (BEC), but differ from the BEC to the extent that intermediate goods are combined with other merchandise goods. These broad end-use categories are further divided into a total of 25 SITC based commodity groupings.

21 For more information on the commodity classification of general merchandise debits and a detailed concordance between balance of payments general merchandise debits end-use categories, commodity groups, BEC and SITC, Rev 4, refer to the ABS Information Paper: Impact of introducing Revision 4 of the *Standard International Trade Classification, 2008* (cat. no. 5368.0.55.010).

22 The tourism related services memorandum items provide timely indicators of the movements in tourism related activities, not an absolute measure of the level of these activities. These series are not compiled on a Balance of Payments conceptual basis. However, they do provide a reasonable approximation of world tourism related activities.

23 The memorandum items have been derived by re-aggregating relevant components of the international trade in services series of the balance of payments accounts. The tourism related indicator has been derived by combining total travel services (business, education-related and other personal travel) and passenger transportation services (which includes agency fees and commission receipts for air transport).

24 Discrepancies may occur between totals in this publication and the same aggregates from other sources, and between sums of component items and totals due to rounding.

25 Users may also wish to refer to the following publications which can be downloaded free of charge from the ABS web site: *International Trade in Goods and Services, Australia* (cat. no. 5368.0) - monthly

ROUNDING

RELATED PRODUCTS AND SERVICES

TOURISM RELATED SERVICES

EXPLANATORY NOTES continued

RELATED PRODUCTS AND SERVICES continued

- International Merchandise Imports, Australia (cat. no. 5439.0) monthly
- International Trade Price Indexes (cat. no. 6457.0) quarterly
- International Investment Position, Australia: Supplementary Country Statistics (cat. no. 5352.0) - annual
- Foreign Currency Exposure, Australia (cat. no. 5308.0) irregular, issued on 22 November 2005
- Balance of Payments and International Investment Position, Australia: Concepts, Sources and Methods (cat. no. 5331.0)
- Information Paper: Quality of Australian Balance of Payments Statistics (cat. no. 5342.0), issued on 20 February 1996

26 Estimates for periods prior to those shown in this publication are available from Time Series Spreadsheets. Detailed data on exports and imports of goods, including dissections by commodity and country of origin, are also available from Time Series Spreadsheets on a recorded trade basis (see tables 12 to 15 and 31 to 37 of 5368.0 or tables released with 5439.0). If more detailed data is required it can be obtained by contacting the Client Service telephone number shown on the back of this publication. There may be a charge for this information, depending on the volume of data requested.

APPENDIX RELATED ARTICLES

Article	Source	Is
vestment		
Foreign ownership of equity	5302.0	Sep qtr 2007
Kangaroo bonds	1301.0	2006
Foreign currency exposure	5308.0	Mar qtr 2005
Gross external debt	5302.0	Sep qtr 2003
llance of payments International comparison of balance of payments statistics	5363.0	1998–99
lerchandise trade	5505.0	1330-33
	E268 0 EE 006	2007 08
Characteristics of Australian Exporters	5368.0.55.006	2007–08
Export and import invoice currencies, 2006	5368.0	Dec 2007
100 years of international trade statistics	5368.0	Oct 2007
New methodology for deriving counts of Australian exports	5368.0	Feb 2006
Australia's Importers, 2003–04	5368.0	Nov 2004
Australia's Exporters, 2003–04	5368.0	Oct 2004
Australia's trade with the USA	5368.0	Mar 2004
Foreign ownership of Australian exporters and importers	5496.0.55.001	2002-03
Major commodities traded by Australia, 1991 to 2000	5422.0	Dec qtr 2000
rade in services		
International trade in services by partner country, 2006, preliminary	5368.0	Dec 2006
Changes to International trade in services statistics, August 2006	5368.0	Aug 2006
	5368.0	-
Changes to International trade in services travel statistics Finance	5508.0	Aug 2005
Impact of the farm season on Australian production in 2002–03 and	1001.0	
2003–04	1301.0	2005
Recent trends in construction and first home buyers finance	5609.0	Mar 2002
Household sector data in the financial accounts	5232.0	Mar qtr 2002
echnical information		
Changes to International Trade in Goods Industry Statistics, July 2009	5368.0.55.011	Dec 2008
Technical note 1 - Income on debt	5302.0	Jun qtr 2008
Technical note 2 - Use of CDI data	5302.0	Jun qtr 2008
Impact of introducing Revision 4 of the Standard International Trade		
Classification	5368.0.55.010	2008
Changes to international trade statistics July 2008	5368.0.55.009	2007-08
Introduction of revised international standards in ABS economic statistics		
in 2009	5310.0.55.001	2007
Changes on 1 January 2007 to Statistical Codes in the AHECC and the		
Customs Tariff	1233.0.55.001	Nov 2006
ABS implementation in January 2007 of revisions to international trade		
classifications, 2007	5368.0.55.005	June 2006
Revised treatment of Goods for Processing in Merchandise Trade and		
Balance of Payments Statistics	5368.0	May 2006
Impact of Customs and ABS changes on import statistics from October		
2005	5439.0	Oct 2005
ABS management of the impact of the implementation of the imports		
component of the New Customs System	5439.0	Aug 2005
Changes to country and port classifications	5368.0	May 2003
Implementation of New Customs Systems	5368.0	Aug 2004
		•
The effect of customs changes on export statistics		
The effect of customs changes on export statistics Data confidentiality	5422.0 5422.0	Jun qtr 2002 Dec qtr 1999

sangle only

FOR MORE INFORMATION .

INTERNET	www.abs.gov.au	the ABS website is the best place for
	data from our pub	lications and information about the ABS.

INFORMATION AND REFERRAL SERVICE

	Our consultants can help you access the full range of information published by the ABS that is available free of charge from our website. Information tailored to your needs can also be requested as a 'user pays' service. Specialists are on hand to help you with analytical or methodological advice.
PHONE	1300 135 070
EMAIL	client.services@abs.gov.au
FAX	1300 135 211
POST	Client Services, ABS, GPO Box 796, Sydney NSW 2001

FREE ACCESS TO STATISTICS

All statistics on the ABS website can be downloaded free of charge.

WEB ADDRESS

.

www.abs.gov.au

© Commonwealth of Australia 2009 Produced by the Australian Bureau of Statistics

.