



AUSTRALIA

EMBARGO: 11.30AM (CANBERRA TIME) THURS 24 FEB 2011

CONTENTS

page	
lotes	
ist of tables	

CHAPTERS

1	Introduction	4
2	Summary, Australia	9
3	Summary, states and territories 2	29

ADDITIONAL INFORMATION

Explanatory Notes	50
Appendix 1: List of Supplementary Data Cubes	59
Appendix 2: Method of Proceeding Classification	60
Appendix 3: Australian Standard Offence Classification (2008)	61
Glossary	65

INQUIRIES

For further information about these and related statistics, contact the National Information and Referral Service on 1300 135 070 or Paul Romanis on Melbourne (03) 9615 7362.

NOTES

ABOUT THIS PUBLICATION	This publication presents statistics relating to offenders who were proceeded against by police during the period 1 July 2009 to 30 June 2010, for all states and territories. These statistics describe the characteristics of the offender, including the principal offence for which offenders are proceeded against. Data are also presented on the number of police-initiated court and non-court actions against offenders.
CHANGES IN THIS ISSUE	Prior to this 2009–10 publication, data for most Victorian penalty/infringement notices were not available as these data are collected and held by a third party (not Victoria Police) and were unable to be matched with offender data maintained by Victoria Police. As such, in preceding publications Victoria reported a lower offender rate than most other jurisdictions for a number of offences. This data has now been supplied with respect to the 2008–09 and 2009–10 years, and has been included in this publication. Caution should be exercised when comparing this year's publication with previous versions.
INTERPRETATION OF RESULTS	The statistics contained in this publication are derived from administrative systems maintained by state and territory police. Data have been compiled according to national standards in order to maximise consistency between the states and territories. The Explanatory Notes, Appendices and Glossary provide detailed information on the data sources, counting rules and terminology, classifications and other technical aspects associated with this collection.
ROUNDING	Discrepancies may occur between sums of component items and totals across tables due to rounding and randomisation.
INFORMATION ON ABS CRIME AND JUSTICE	More information about ABS activities in the field of crime and justice statistics is available from the Crime and Justice theme page on the ABS website. Details of other ABS publications relating to crime and justice statistics can be found in paragraph 60 of the Explanatory Notes.
ACKNOWLEDGEMENTS	The ABS acknowledges the valuable contribution of the Board of Management of the National Crime Statistics Unit (NCSU) and the staff of the various agencies that provide statistics that are presented in this publication.

Trevor Sutton Acting Australian Statistician

LIST OF TABLES

SUMMARY, AUSTRALIA

page

2.1	Offenders, Principal offence by sex – 2008–09 to 2009–10 17
2.2	Offenders, Age by sex – 2008–09 to 2009–10 19
2.3	Offenders, Principal offence by age – 2008–09 to 2009–10 20
2.4	Offender rate, Principal offence by age – 2008–09 to 2009–10 22
2.5	Youth offenders, Principal offence by age – 2008–09 to 2009–10 24
2.6	Youth offender rate, Principal offence by age – 2008–09 to 2009–10 26
2.7	Police proceedings - Combined selected states and territories,
	principal offence by method of proceeding – 2008–09 to 2009–10 28

SUMMARY, STATES AND TERRITORIES

3.1	Offenders, Principal offence by states and territories
3.2	Offenders, Sex by states and territories – 2008–09 to 2009–10 37
3.3	Offenders, Age by states and territories
3.4	Offenders, Number of times proceeded against by police by selected
	states and territories – 2008–09 to 2009–10 39
3.5	Youth offenders, Age by states and territories – 2008–09 to 2009–10 40
3.6	Youth offenders, Principal offence by states and territories 41
3.7	Selected offenders, Principal offence and Indigenous status by
	selected states and territories 42
3.8	Selected offenders, Age and Indigenous status by selected states and
	territories
3.9	Offenders, Number of times proceeded against by police by
	Indigenous status – selected states and territories – 2008–09 to
	2009–10
3.10	Police proceedings - Court actions, principal offence by selected
	states and territories – 2008–09 to 2009–10

.

CHAPTER 1

INTRODUCTION

INTRODUCTION

This chapter provides an introduction to the Recorded Crime – Offenders statistical collection and how it fits within the criminal justice system. Chapter 2 presents a national view of offenders proceeded against by police during the period 1 July 2009 to 30 June 2010. Chapter 3 presents selected data about offenders for each of the respective states and territories, including data relating to Aboriginal and Torres Strait Islander offenders, which are only available/identified for New South Wales, Queensland, South Australia and the Northern Territory.

CRIMINAL JUSTICEThe levels and effects of criminal activity within the community and the perceptions thatSYSTEMpeople hold of their safety are issues that impact directly on the quality of people's lives.The criminal justice system is society's formal response to crime. Key functions of the
criminal justice system include administering justice, preventing crime and promoting
personal and community safety, including confidence in law and order.

A key policy driver in the area of crime and justice is the need for effective and efficient administration of justice. Australian states and territories are primarily responsible for the direct provision of services, such as dealing with offenders via the criminal justice system through the administration of state and territory laws and correctional services.

Criminal justice statistical information is useful to decision-making, research, policy development and implementation in criminal justice, as well as the community as a whole. The availability of nationally comparable data that covers the criminal justice system is critical in providing an evidence base to benchmark and analyse the relative effectiveness and efficiencies of the system. This information is a critical factor in developing and evaluating responses to crime, establishing whether different responses are required for different population groups, determining best practice and developing strategies to enhance community safety.

Nationally comparable data can provide an evidence base to address key policy questions such as:

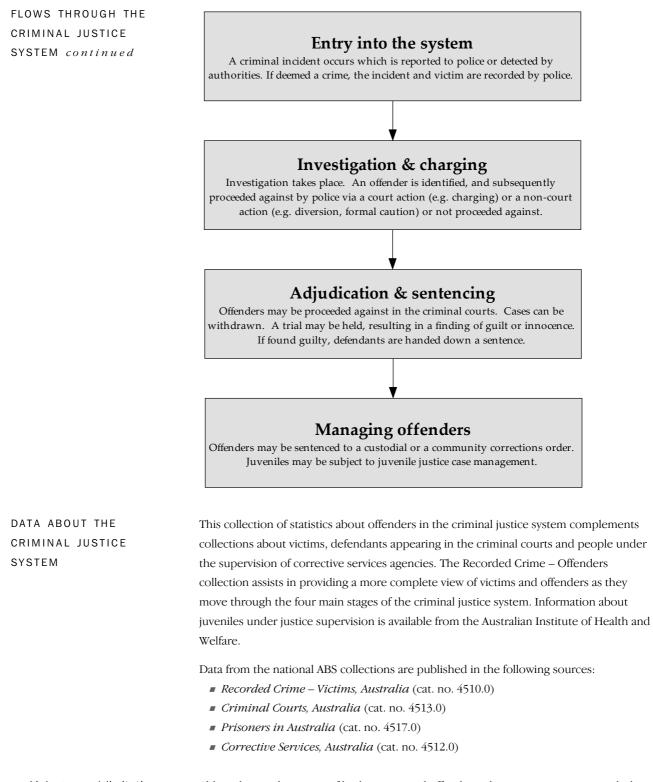
- What is the prevalence of crime in Australian society?
- How effective is the criminal justice system as a whole in reducing crime?
- What are the characteristics of the victims and offenders who come into contact with the criminal justice system?
- What are the characteristics of vulnerable groups in Australian society?
- How many offenders return to the system? Who are they?

MEASURING CRIME AND CRIMINAL OFFENDING

Crime is a product of the surrounding social environment and its occurrence is influenced by the complex interplay of environmental, social and person-level factors, as well as the policies of particular governments. These contextual factors interact in the lead-up to, commission of, and consequences of a criminal event.

Victimisation	Concepts relating to crime and justice can be challenging to measure and there are a number of ways information can be generated. Not all of the characteristics of crime can be measured adequately from data sourced from administrative agencies; alternative sources such as survey data collected from households or case studies can provide a more in-depth understanding of the complex factors related to crime.
	Data about crime victimisation are also measured via ABS household surveys which collect direct reports from members of the public about their experiences of a selected range of personal and household crimes. Crime victimisation surveys generally produce higher victimisation rates than data sourced from police agencies.
	Administrative data, whilst useful, do have some limitations. Administrative crime victimisation data are based on reported incidents to police agencies, however not all crimes come to the attention of police. The type of offence committed, the victim's perception of its seriousness and the police's ability to take action influence whether an incident is reported. Some offences are also very difficult to detect.
	Neither administrative data nor survey data provide a definitive measure of crime victimisation, but together these sources provide a more comprehensive picture of crime victimisation than either measure alone.
FLOWS THROUGH THE CRIMINAL JUSTICE SYSTEM	The criminal justice system can be considered as a complex series of stages, each comprising one or more particular processes that together make up the justice system as a whole. The justice system can operate in both a sequential and consequential manner. Offenders and defendants generally move through the system in one direction, however alternative pathways for offenders through the system may be offered via diversionary programs.
	The ABS national statistical collections sourced from police, criminal courts and corrective services administrative agencies provide a snapshot of victims and offenders flowing through the four main stages or processes of the criminal justice system. These stages include: 'Entry into the criminal justice system'; 'Investigation and charging'; 'Adjudication and sentencing' and 'Managing offenders' which are illustrated in the following diagram. A more detailed diagram of the flows through the criminal justice system can be found in the ABS <i>National Criminal Justice Statistical</i>

Framework, (cat. no. 4525.0).



Linkages and limitations Although snapshot views of both victims and offenders who come into contact with the criminal justice system are available, the data sourced from these collections are not inter-linked and therefore not strictly comparable across the collections. They do not, for instance, enable the matching of a victim, offender or a specific incident through the criminal justice system. It is currently not possible to identify the same offender moving through the justice system nationally across the police, courts and corrective services sectors due to limitations in the availability of unique person identifiers.

Linkages and limitations continued

There are strong links between victims and offenders recorded by police in their administrative systems as once a victim is recorded by police an investigation may ensue which could result, although not always, in an offender being proceeded against by police. However, a number of limitations exist between the offenders collection and data from the Recorded Crime – Victims collection:

- data cannot be directly linked;
- the counting units vary as the concept of a principal offence is not applied in the victims collection. Victims may be counted more than once if multiple offences reside in different ASOC divisions;
- the reference period used in the victims collection is based on a calendar year, while the offenders collection is based on a financial year;
- police may detect offending without a victim reporting a crime, or in the instances of 'victimless' crime, such as illicit drug offences or regulatory offences. These are excluded from the victims collection; and
- statistics about victims of assault are not strictly comparable across the jurisdictions in the victims collection. As a result, comparisons should not be made using assault counts from both collections. For more information about the victims collection, refer to *Recorded Crime – Victims, Australia* (cat no. 4510.0).

Despite these differences, broad comparisons can be made between the two collections.

RECORDED CRIME -OFFENDERS COLLECTION

Data from this collection was first published for the 2007–08 reference period. The collection provides a measure of the number of alleged offenders who come into contact with the criminal justice system at an early stage of the process - that is, the 'Investigation and charging' stage. Following the recording of a crime as reported by a victim or detected by a police officer, the criminal incident moves to an investigation phase. Decisions are made as to whether or not an alleged offender will be proceeded against by police.

This publication presents statistics about alleged offenders aged 10 years and over who were proceeded against by police during the period 1 July 2009 to 30 June 2010, for all states and territories.

The statistics are based on data extracted from the administrative records of state and territory police agencies. National statistics require a level of uniformity when compiling data from different states and territories and data from the Recorded Crime – Offenders collection have been compiled according to national standards and classifications (see Explanatory Notes, paragraphs 19–21).

Responsibility for policing largely resides with individual Australian state and territory governments, therefore different legislative offences and practices may exist across jurisdictions. National standards and classifications are used to produce comparable data about offenders across jurisdictions, however, there will be genuine differences in data across jurisdictions for some offence types as the data largely reflects the administrative processes of police agencies in dealing with alleged offenders. Furthermore, the range of court and non-court actions available to police when proceeding against offenders may vary across jurisdictions. For more information about the differences across jurisdictions refer to paragraphs 33–53 of the Explanatory Notes.

CHAPTER 1 · INTRODUCTION

Offender counts	For the data relating to the profile of offenders, an offender is only counted once regardless of how many times he or she may have been dealt with by police during the reference period. For example, if an offender committed an offence on two different dates during the financial year and police proceeded against the offender for each separate incident, the offender would only be counted once.
Police proceeding counts	Data relating to police proceedings represent a count for each separate occasion on which police initiate legal action against an offender. Offenders may therefore be counted more than once during the reference period.
Principal offence	The offence categories referred to in this publication relate to an offender's most serious offence, known as the 'principal' offence. For example, an offender committing multiple offences within the same incident (e.g. assault and theft) only on one occasion during the reference period would be assigned a principal offence based on the most serious offence type using an ordinal ranking from the <i>National Offence Index (NOI) 2009</i> . In this instance, the principal offence would be assault. The same method applies to offenders committing multiple offences on different dates during the financial year. All offences committed by the offender during the financial year are reviewed and one principal offence is assigned to each offender based on the most serious offence. Offence information is presented for all divisions of the 2008 edition of ASOC, with the exception of Division 14 - <i>traffic and vebicle regulatory offences</i> ; subdivision 041 - <i>dangerous or negligent operation of a vebicle</i> and Group 1523 - <i>breach of bail</i> . For further information about the scope, methodology, classification of offences and definitions used in this publication see Explanatory Notes paragraphs 3–6, 8–17 and 18–21, and the Glossary.

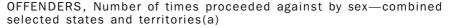
CHAPTER **2**

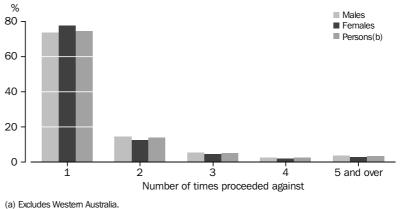
SUMMARY, AUSTRALIA

INTRODUCTION	 This chapter presents national statistics about alleged offenders aged 10 years and over who were proceeded against by police during the period 1 July 2009 to 30 June 2010. The statistics provide a profile of the principal offence for which an offender was proceeded against by police and the characteristics of the offender (age and sex). National data on the number of times an offender was proceeded against, and police-initiated court and non-court proceedings, are not available due to the proceedings data from Western Australia not being of suitable quality for publishing (see Explanatory Notes paragraph 44). Certain offences are excluded from the Recorded Crime - Offenders collection. For further information about the scope and counting methodology of the collection refer to paragraphs 3–6 and 8–17 of the Explanatory Notes.
OFFENDERS	There were a total of 375,259 offenders proceeded against by police in Australia during 2009–10. This was a 5% (17,123) increase over the 358,136 offenders that police proceeded against in 2008–09. The rate of offenders dealt with by police in 2009–10 was 1,940 offenders per 100,000 people aged 10 years and over; an increase on the 2008-09 rate of 1,896 offenders per 100,000 people aged 10 years and over. The number of female offenders increased by 4,915 (or 6%, to 84,072 female offenders) between 2008–09 and 2009–10, compared with an increase of 12,127 (or 4%, to 290,442 male offenders) in the number of male offenders. Males accounted for more than three out of every four offenders (77%) in 2009-10.
Repeat offenders	The following analysis on repeat offenders is based on the aggregate data for all jurisdictions, except Western Australia. National data are not available for police proceedings counts. For more information see Explanatory Notes paragraph 44. The majority of offenders (75%) were proceeded against by police only once during 2009–10, with a further 14% of offenders proceeded against on two occasions and 5% on three occasions. Three percent of offenders had been proceeded against on five or more separate occasions during 2009–10. These proportions were very similar to those in 2008–09. There were proportionally more male offenders than female offenders who were proceeded against on two or more occasions during 2009-10; 26% compared to 22% respectively.

.

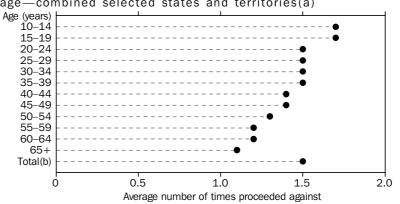
Repeat offenders continued





(b) Includes offenders with unknown sex.

Offenders aged 10 to 14 and 15 to 19 years had the highest average number of times proceeded against by police, both at 1.7 times per offender. After this age group, the average number of times that an offender was proceeded against by police during 2009–10 generally decreased as an offender's age increased. Offenders aged 65 years and over had the lowest average number of times proceeded against by police, at 1.1 times per offender.



OFFENDERS, Average number of times proceeded against by age—combined selected states and territories(a)

(a) Excludes Western Australia.

(b) Includes offenders with unknown age.

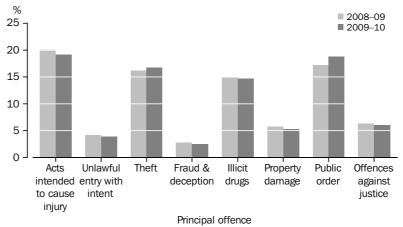
PRINCIPAL OFFENCE

Nationally, the most prevalent principal offences for offenders were: acts intended to cause injury (19% of all offenders), public order offences (19%), theft (17%) and illicit drugs (15%). With the exception of public order offences which increased from 17% to 19%, there has been minimal change in the distribution of the main principal offence types across the offender populations between 2008–09 and 2009–10.

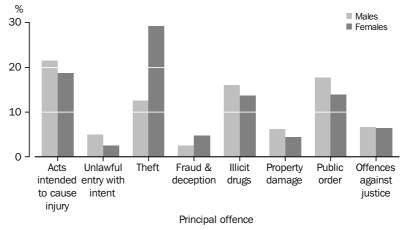
PRINCIPAL OFFENCE

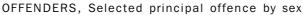
continued

OFFENDERS, Selected principal offence



Public order offences and acts intended to cause injury were the main principal offences for male offenders (both 20%), followed by illicit drug offences (15%). Female offenders were most commonly proceeded against for theft as their principal offence (30%), followed by acts intended to cause injury (18%) and public order offences (15%). Higher proportions of female offenders than male offenders recorded principal offences of theft (30% compared to 13%) and fraud and deception (4% compared to 2%).

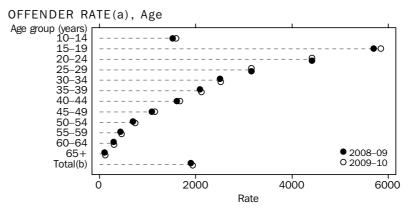




Offending rates peaked in the 15 to 19 year age group with a rate of 5,840 offenders per 100,000 persons aged 15 to 19 years in 2009–10. After the age of 15 to 19 years, offending rates decreased in a consistent manner as the offender's age increased. Between 2008–09 and 2009–10, offender rates increased across most age groups, with the exception of 20–24 years (down to 4,411 from 4,416 in 2008–09) and 25–29 years (down to 3,157 from 3,158).

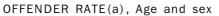
Sex

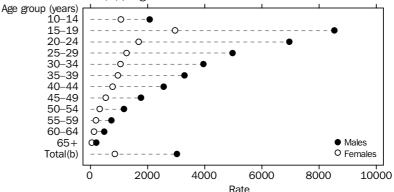
AGE continued



(a) Rate per 100,000 population (see Explanatory Notes paragraphs 22–24).(b) Includes offenders with an unknown age.

For all age groups, males had higher rates of offending than females. Males aged 15 to 19 years had the highest rate at 8,538 offenders per 100,000 males aged 15 to 19 years. The highest rate for females was also for those aged 15 to 19 years at 2,970 offenders per 100,000 females aged 15 to 19 years. Offending rates increased for all age groups in both sexes with the exception of those aged 20–24 years and 25–29 years for males, and for those aged 30–34 years for females.





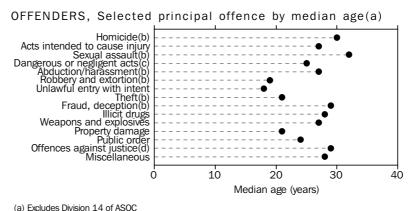
(a) Rate per 100,000 population (see Explanatory Notes paragraphs 22–24).(b) Includes offenders with an unknown age.

Although offender rates decreased for both males and females after the age of 15 to 19 years, for all subsequent age groups the offender rates for males were at least three times higher than those for females. For offenders aged 50 years and over, the ratio of male to female offender rates progressively increased until offender rates of males aged 65 years and over were nearly five times higher than those for females aged 65 years and over.

In addition to overall offender rates varying by age, the type of principal offence that an offender was proceeded against by police varied by age as well. Based on the median age of offenders by each principal offence type, offenders were younger for the offences of unlawful entry with intent (median age 18 years), robbery (median age 19 years) and theft and property damage (median age of 21 years for both offence types). Whereas offenders were older for the offences of sexual assault (median age 32 years), homicide

AGE continued

(median age 30 years) and fraud and offences against justice/government (median age 29 years for both offence types).



(a) Excludes Division 14 of ASOC (b) Includes related offences.

(c) Excludes dangerous or negligent operation of a vehicle.

(d) Excludes breach of bail.

YOUTH OFFENDERSThe number of offenders aged 10 to 19 years proceeded against by police increased by
4% (4,254) between 2008–09 and 2009–10 to 109,979 offenders. Youth offenders
comprised nearly a third (29%) of the total offender population, well above this age
group's proportion in the overall Australian population (15%). The over-representation
of youth as offenders is reflected in the youth offender rate of 3,785 offenders per
100,000 persons aged 10 to 19 years.

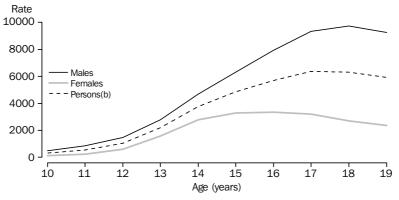
Offender rates increased in each age from 10 years (314 offenders per 100,000 persons aged 10 years) up until the offender rates peaked at 17 years of age (6,361 offenders per 100,000 persons aged 17 years). The sharpest increase was observed between those aged 11 years and 13 years where the offender rate more than quadrupled, from 543 offenders per 100,000 persons aged 11 years to 2,207 offenders per 100,000 persons aged 13 years.

Sex

Of the offenders aged 10 to 19 years, the peak offender rate for females was much lower than for males, and occurred at an earlier age. The peak offending rate for females was at age 16 years (3,338 female offenders per 100,000 females aged 16 years), which was almost four times higher than the rate for all female offenders (862 female offenders per 100,000 females aged 10 and over). For males, the peak offending rate was at age 18 years (9,719 male offenders per 100,000 males aged 18 years), which was more than three times higher than the rate of all male offenders (3,029 male offenders per 100,000 males aged 10 and over).

Sex continued

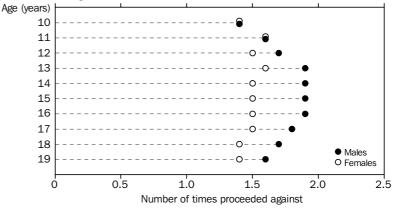
YOUTH OFFENDER RATE(a), Age and sex



(a) Rate per 100,000 population aged 10 to 19 years (see Explanatory Notes paragraphs 22–24).
 (b) Includes offenders with an unknown sex.

Repeat OffendersThe following analysis on repeat offenders is based on the aggregate data for all
jurisdictions, except Western Australia. National data are not available for police
proceedings counts. For more information see Explanatory Notes paragraph 44.

In addition to young male offenders having higher rates of offending than female offenders, young male offenders were also proceeded against by police on average more often than young female offenders for each individual year of age, with the exception of those aged 10 and 11 years where both males and females were proceeded against by police 1.4 times (10 year olds) and 1.6 times (11 year olds). The average number of times proceeded against for a male offender peaked at 1.9 proceedings per offender, for the ages of 13, 14, 15 and 16 years. For females the highest average was 1.6 proceedings per female offender at the ages of 11 and 13 years.



YOUTH OFFENDERS, Age and sex by average number of times proceeded against—combined selected states and territories(a)

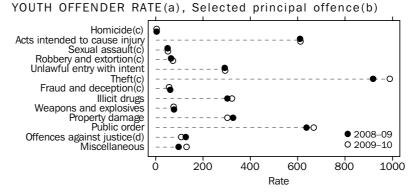
(a) Excludes Western Australia.

Principal Offence

The predominant principal offences for youth offenders were theft (26%) followed by public order offences (18%) and acts intended to cause injury (16%). Between 2008–09 and 2009–10, the largest increases in youth offending rates were for the principal offences of theft (an increase of 70 offenders per 100,000 persons aged 10 to 19 years), miscellaneous offences (an increase of 33 offenders per 100,000 persons aged 10 to 19 years), and public order offences (an increase of 30 offenders per 100,000 persons aged 10 to 19 years). During this same period, decreased rates of youth offending were most

Principal Offence continued

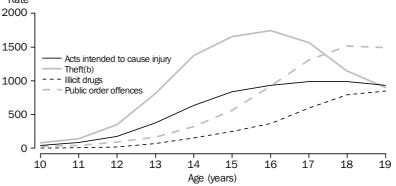
evident for property damage and environmental pollution (a decrease of 23 offenders per 100,000 persons aged 10 to 19 years) and offences against justice (a decrease of 19 offenders per 100,000 persons aged 10 to 19 years).



(a) Rate per 100,000 persons aged 10 to 19 years (see Explanatory Notes paragraphs 22–24).
(b) Excludes Divisions 4, 5 and 14 of ASOC.
(c) Includes related offences.

(d) Excludes breach of bail.

The impact of age on patterns of youth offending is further illustrated by the following graph. From the age of 12 years there was a noticeable increase in the rate at which theft was the predominant principal offence, peaking at the age of 16 years. By the age of 18 years, public order offences had overtaken both theft and acts intended to cause injury as the most prevalent principal offence. The rate at which youth were proceeded against by police for illicit drug offences continued to increase for each year of age from 10 to 19 years, whereas offending rates for the other three offences all peaked and started to decrease prior to the age of 19 years.



YOUTH OFFENDER RATE(a), Selected principal offence by age Rate

(a) Rate per 100,000 population (see Explanatory Notes paragraphs 22–24).(b) Includes related offences.

POLICE PROCEEDINGS

An offender may be proceeded against more than once by police during the reference period. Police proceedings represent a count for each separate occasion on which police initiate a legal action against an offender. Depending on the type of offence committed, police will either initiate a court or non-court action. Court actions largely comprise the laying of charges against an alleged offender that must be answered in court. Offenders may be taken into custody, granted bail or issued with a summons for these charges pending an appearance in court. It should be noted that not all court proceedings

POLICE PROCEEDINGS continued

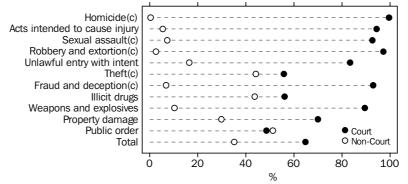
initiated by police will proceed to a criminal court. The proceeding may be withdrawn or changed from a court to a non-court action at a later stage of the investigation.

Non-court actions comprise legal actions such as informal or formal cautions/warnings, conferencing, counselling such as drug diversionary schemes, or the issuing of penalty or infringement notices, which do not require an appearance at court.

The following analysis on police proceedings is based on the aggregate data for all jurisdictions, except Western Australia. National data are not available for police proceedings counts. For more information see Explanatory Notes paragraph 44.

Excluding Western Australia, there were 486,042 police-initiated proceedings during 2009–10, an increase of 6% (25,598) from 2008–09. The majority (65%) of proceedings related to police-initiated court actions against offenders during 2009–10, however there was an increase in the proportion of police proceedings that were non-court actions from 32% in 2008–09 to 35% in 2009–10. The proportion of non-court actions in both years have increased following the revisions to Victorian data to include penalty/infringement notices not stored on the Victorian Police's information system that were previously unavailable (refer to Explanatory Notes paragraphs 37-38).

POLICE PROCEEDINGS. Combined selected states and territories by selected principal offence(a)(b)



(a) Excludes Western Australia.

(b) Excludes Divisions 04, 05, 14, 15 and 16 of ASOC. (c) Includes related offences.

2008–09			2009-10		
Males	Females	Persons(b)	Males	Females	Persons(b)
		•••••			• • • • • • •
NUMB	ER				
r713	r105	r818	751	133	886
r57 334	r14 574	r71 972	56 721	15 130	71 916
r6 115	r220	r6 343	6 141	233	6 378
r1 376	r295	r1 672	1 534	333	1870
r2 815	r594	r3 422	3 063	717	3 787
r3 255	r583	r3 841	3 425	526	3 952
r13 084	r2 020	r15 111	12 720	2 042	14 785
r34 822	r22 978	r57 907	37 510	25 590	63 204
r6 308	r3 588	r9 915	6 134	3 298	9 448
r42 682	r10 627	r53 456	44 380	10 688	55 240
r7 814	859	r8 681	7 514	837	8 359
r17 152	r3 485	r20 670	16 409	3 445	19 890
r49 799	r11 485	r61 439	57 567	12 675	70 420
r17 513	r4 979	r22 541	17 541	4 909	22 484
r14 769	r1 954	r16 771	16 212	2 673	18 975
r 278 315	r 79 157	r 358 136	290 442	84 072	375 259
PROPORTI	ON (%)				
r0.3	r0.1	r0.2	0.3	0.2	0.2
r20.6	r18.4	r20.1	19.5	18.0	19.2
r2.2	r0.3	r1.8	2.1	0.3	1.7
r0.5	r0.4	r0.5	0.5	0.4	0.5
r1.0	r0.8	r1.0	1.1	0.9	1.0
r1.2	r0.7	r1.1	1.2	0.6	1.1
r4.7	r2.6	r4.2	4.4	2.4	3.9
r12.5	r29.0	r16.2	12.9	30.4	16.8
r2.3	r4.5	r2.8	2.1	3.9	2.5
r15.3	r13.4	r14.9	15.3	12.7	14.7
r2.8	1.1	r2.4	2.6	1.0	2.2
		r5.8	5.6	4.1	5.3
r6.2	r4.4	10.0		. – .	18.8
r6.2 r17.9	r4.4 r14.5	r17.2	19.8	15.1	
			19.8 6.0	15.1 5.8	
r17.9	r14.5	r17.2			6.0
r17.9 r6.3	r14.5 r6.3	r17.2 r6.3	6.0	5.8	6.0 5.1
r17.9 r6.3 r5.3	r14.5 r6.3 r2.5 100.0	r17.2 r6.3 r4.7 100.0	6.0 5.6	5.8 3.2 100.0	6.0 5.1 100.0
r17.9 r6.3 r5.3 100.0	r14.5 r6.3 r2.5 100.0	r17.2 r6.3 r4.7 100.0	6.0 5.6 100.0	5.8 3.2 100.0	6.0 5.1 100.0
r17.9 r6.3 r5.3 100.0	r14.5 r6.3 r2.5 100.0 (c) South A	r17.2 r6.3 r4.7 100.0 Australian data area	6.0 5.6 100.0	5.8 3.2 100.0	6.0 5.1 100.0
r17.9 r6.3 r5.3 100.0	r14.5 r6.3 r2.5 100.0 (c) South A	r17.2 r6.3 r4.7 100.0 Australian data area	6.0 5.6 100.0	5.8 3.2 100.0	10
r17.9 r6.3 r5.3 100.0	r14.5 r6.3 r2.5 100.0 (c) South A paragra (d) Australi	r17.2 r6.3 r4.7 100.0	6.0 5.6 100.0 e overstated (see I	5.8 3.2 100.0 Explanatory No	6. 5. 100. otes
	2008–09 <i>Males</i> NUMB r713 r57 334 r6 115 r1 376 r2 815 r3 255 r13 084 r34 822 r6 308 r42 682 r7 814 r17 152 r49 799 r17 513 r14 769 r278 315 PROPORTI r0.3 r20.6 r2.2 r0.5 r1.0 r1.2 r4.7 r12.5 r2.3 r15.3	2008–09 Males Females r713 r105 r57 334 r14 574 r6 115 r220 r1 376 r295 r2 815 r594 r3 255 r583 r13 084 r2 020 r34 822 r22 978 r6 308 r3 588 r42 682 r10 627 r7 814 859 r17 152 r3 485 r49 799 r11 485 r17 513 r4 979 r14 769 r1 954 r278 315 r79 157 PROPORTION (%) r0.3 r0.5 r0.4 r1.2 r0.7 r4.7 r2.6 r12.5 r29.0 r2.3 r4.5 r15.3 r13.4	Males Females Persons(b) NUMBER r713 r105 r818 r57 334 r14 574 r71 972 r6 115 r200 r6 343 r1 376 r295 r1 672 r2 815 r594 r3 422 r3 255 r583 r3 841 r13 084 r2 020 r15 111 r34 822 r22 978 r57 907 r6 308 r3 588 r9 915 r42 682 r10 627 r53 456 r7 814 859 r8 681 r17 152 r3 485 r20 670 r49 799 r11 485 r61 439 r17 513 r4 979 r22 541 r14 769 r1 954 r16 771 r278 315 r79 157 r358 136 PROPORTION (%) r0.3 r0.1 r0.2 r20.6 r18.4 r20.1 r2.2 r0.3 r1.8 r0.5 r0.4 r0.5 r1.0 r0.5 r1.0 <td< td=""><td>Males Females Persons(b) Males NUMBER r713 r105 r818 751 r57 334 r14 574 r71 972 56 721 r6 115 r220 r6 343 6 141 r1 376 r295 r1 672 1 534 r2 815 r594 r3 422 3 063 r3 255 r583 r3 841 3 425 r13 084 r2 020 r15 111 12 720 r34 822 r22 978 r57 907 37 510 r6 308 r3 588 r9 915 6 134 r42 682 r10 627 r53 456 44 380 r7 814 859 r8 681 7 514 r17 152 r3 485 r20 670 16 409 r49 799 r11 485 r61 439 57 567 r17 1513 r4 979 r22 541 17 541 r14 769 r1 954 r16 771 16 212 r278 315 r79 157 r358 136 290 442 PROPORTION (%) <td< td=""><td>2008-09 2009-10 Males Females Persons(b) Males Females r713 r105 r818 751 133 r57 334 r14 574 r71 972 56 721 15 130 r6 115 r220 r6 343 6 141 233 r1 376 r295 r1 672 1 534 333 r2 815 r594 r3 422 3 063 717 r3 255 r583 r3 841 3 425 526 r13 084 r2 020 r15 111 12 720 2 042 r34 822 r22 978 r57 907 37 510 25 590 r6 638 r3 588 r9 915 6 134 3 298 r42 682 r10 627 r53 456 44 380 10 688 r7 814 859 r8 681 7 514 837 r17 152 r3 485 r20 670 16 409 3 445 r49 799 r11 485 r61 439 57 567 12 675 r17 513 r4 979</td></td<></td></td<>	Males Females Persons(b) Males NUMBER r713 r105 r818 751 r57 334 r14 574 r71 972 56 721 r6 115 r220 r6 343 6 141 r1 376 r295 r1 672 1 534 r2 815 r594 r3 422 3 063 r3 255 r583 r3 841 3 425 r13 084 r2 020 r15 111 12 720 r34 822 r22 978 r57 907 37 510 r6 308 r3 588 r9 915 6 134 r42 682 r10 627 r53 456 44 380 r7 814 859 r8 681 7 514 r17 152 r3 485 r20 670 16 409 r49 799 r11 485 r61 439 57 567 r17 1513 r4 979 r22 541 17 541 r14 769 r1 954 r16 771 16 212 r278 315 r79 157 r358 136 290 442 PROPORTION (%) <td< td=""><td>2008-09 2009-10 Males Females Persons(b) Males Females r713 r105 r818 751 133 r57 334 r14 574 r71 972 56 721 15 130 r6 115 r220 r6 343 6 141 233 r1 376 r295 r1 672 1 534 333 r2 815 r594 r3 422 3 063 717 r3 255 r583 r3 841 3 425 526 r13 084 r2 020 r15 111 12 720 2 042 r34 822 r22 978 r57 907 37 510 25 590 r6 638 r3 588 r9 915 6 134 3 298 r42 682 r10 627 r53 456 44 380 10 688 r7 814 859 r8 681 7 514 837 r17 152 r3 485 r20 670 16 409 3 445 r49 799 r11 485 r61 439 57 567 12 675 r17 513 r4 979</td></td<>	2008-09 2009-10 Males Females Persons(b) Males Females r713 r105 r818 751 133 r57 334 r14 574 r71 972 56 721 15 130 r6 115 r220 r6 343 6 141 233 r1 376 r295 r1 672 1 534 333 r2 815 r594 r3 422 3 063 717 r3 255 r583 r3 841 3 425 526 r13 084 r2 020 r15 111 12 720 2 042 r34 822 r22 978 r57 907 37 510 25 590 r6 638 r3 588 r9 915 6 134 3 298 r42 682 r10 627 r53 456 44 380 10 688 r7 814 859 r8 681 7 514 837 r17 152 r3 485 r20 670 16 409 3 445 r49 799 r11 485 r61 439 57 567 12 675 r17 513 r4 979

(e) Includes offenders with an unknown principal offence.

2.1 OFFENDERS, Principal offence by sex — 2008–09 to 2009–10(a) *continued*

	2008–09			2009–10		
Principal offence	Males	Females	Persons(b)	Males	Females	Persons(b)
0	FFENDER	RATE(c)				
Homicide and related offences	r7.6	r1.1	r4.3	7.8	1.4	4.6
Acts intended to cause injury	r613.0	r152.9	r381.1	591.5	155.1	371.7
Sexual assault and related offences	r65.4	r2.3	r33.6	64.0	2.4	33.0
Dangerous or negligent acts endangering persons	r14.7	r3.1	r8.9	16.0	3.4	9.7
Abduction/harassment/other offences against the person	r30.1	r6.2	r18.1	31.9	7.3	19.6
Robbery, extortion and related offences	r34.8	r6.1	r20.3	35.7	5.4	20.4
Unlawful entry with intent	r139.9	r21.2	r80.0	132.7	20.9	76.4
Theft and related offences	r372.3	r241.1	r306.6	391.2	262.3	326.7
Fraud, deception and related offences	r67.4	r37.6	r52.5	64.0	33.8	48.8
Illicit drug offences(d)	r456.3	r111.5	r283.1	462.8	109.5	285.5
Prohibited/regulated weapons and explosives offences	r83.5	9.0	r46.0	78.4	8.6	43.2
Property damage and environmental pollution	r183.4	r36.6	r109.5	171.1	35.3	102.8
Public order offences(e)	r532.4	r120.5	r325.3	600.4	129.9	364.0
Offences against justice(d)	r187.2	r52.2	r119.4	182.9	50.3	116.2
Miscellaneous offences	r157.9	r20.5	r88.8	169.1	27.4	98.1
Total(f)	r 2 975.5	r 830.5	r 1 896.4	3 029.0	861.7	1 939.8
r revised		(d) South A	ustralian data are	overstated (see E	Explanatory N	otes

.

.

(a) Excludes Division 14, Subdivision 041 and Group 1523 of the ASOC (see Appendix 3).

(b) Includes offenders with an unknown sex.

(c) Rate per 100,000 population aged 10 years and over (see Explanatory Notes paragraphs 22–24).

paragraph 46). (e) Australian Capital Territory data are understated (see Explanatory Notes paragraph 53).

(f) Includes offenders with an unknown principal offence.

.

2.2

OFFENDERS, Age by sex — 2008-09 to 2009-10

	2008–09			2009–10		
Age group (years)	Males	Females	Persons(a)	Males	Females	Persons(a)
		• • • • • • • • • • • • • • • • • • •	NUMBER			
10–14	r14 412	r6 965	r21 417	14 942	7 333	22 319
15–19	r63 762	r20 425	r84 306	65 894	21 665	87 658
20–24	r55 678	r12 614	r68 406	58 479	13 360	71 965
25–29	r39 185	r9 518	r48 786	41 326	10 184	51 618
30–34	r29 186	r7 879	r37 128	30 102	8 061	38 220
35–39	r25 757	r7 691	r33 503	26 424	7 848	34 316
40–44	r18 803	r5 587	r24 439	19 628	6 089	25 777
45–49	r13 041	r3 895	r16 961	13 767	4 331	18 143
50–54	r7 814	r2 153	r9 992	8 437	2 392	10 865
55–59	r4 513	r1 118	r5 647	4 808	1 298	6 131
60–64	r2 749	r630	r3 383	2 896	733	3 643
65 years and over	r2 540	r605	r3 156	2 888	698	3 605
Total(b)	r 278 315	r 79 157	r 358 136	290 442	84 072	375 259
Mean age	r28.3	r27.5	r28.1	28.4	27.7	28.2
Median age	r25.0	r24.0	r25.0	25.0	24.0	25.0
			ORTION (%)		
10–14	r5.2	r8.8	r6.0	5.1	8.7	5.9
15–19	r22.9	r25.8	r23.5	22.7	25.8	23.4
20-24	r20.0	r15.9	r19.1	20.1	15.9	19.2
25–29	r14.1	r12.0	r13.6	14.2	12.1	13.8
30–34	r10.5	r10.0	r10.4	10.4	9.6	10.2
35–39	r9.3	r9.7	r9.4	9.1	9.3	9.1
40-44	r6.8	r7.1	r6.8	6.8	7.2	6.9
45–49	r4.7	r4.9	r4.7	4.7	5.2	4.8
50–54	r2.8	r2.7	r2.8	2.9	2.8	2.9
55–59	r1.6	r1.4	r1.6	1.7	1.5	1.6
60–64	r1.0	r0.8	r0.9	1.0	0.9	1.0
65 years and over	r0.9	r0.8	r0.9	1.0	0.8	1.0
Total(b)	100.0	100.0	100.0	100.0	100.0	100.0
			NDER RATE	= (c)		
				. ,		
10–14	r2 001.2	r1 019.3	r1 526.0	2 074.2	1 071.9	1 589.1
15–19	r8 379.2	r2 838.7	r5 694.5	8 538.2	2 970.3	5 839.5
20–24		r1 667.4	r4 415.5	6 966.9	1 686.4	4 410.7
25–29	r5 008.7	r1 248.0	r3 157.7	4 982.9	1 263.7	3 156.6
30–34	r3 937.3	r1 064.4	r2 506.1	3 961.4	1 062.5	2 516.8
35–39	r3 229.7	r952.9	r2 087.9	3 290.1	964.2	2 122.0
40-44	r2 485.9	r731.1	r1 607.2	2 561.2	786.2	1 672.9
45-49	r1 687.4	r495.0	r1 087.4	1 765.6	546.0	1 153.4
50-54	r1 107.7	r299.7	r701.8	1 171.7	325.3	746.5
55–59	r702.3	r171.4	r436.1	738.0	195.5	466.0
60–64	r478.8	r109.7	r294.5	487.3	122.8	305.9
65 years and over	r194.3	r38.6	r109.9	213.5	43.4	121.7
Total(b)	r 2 975.5	r 830.5	r 1 896.4	3 029.0	861.7	1 939.8

r revised

(a) Includes offenders with an unknown sex.

(b) Includes offenders with an unknown age.

(c) Rate per 100,000 population (see Explanatory Notes paragraphs 22–24).

Notes paragraph 46).

.

2.3 OFFENDERS, Principal offence by age — 2008-09 to 2009-10(a)

AGE GROUP (YEARS)

	10–14	15–19	20–24	25–29	30–34	35–39
Principal offence						
20	08-09					
Homicide and related offences	r9	r134	r158	r137	r85	r98
Acts intended to cause injury	r3 585	r14 012	r12 611	r10 049	r8 783	r8 439
Sexual assault and related offences	r436	r1 051	r744	r660	r594	r653
Dangerous or negligent acts endangering persons	r119	r390	r330	r242	r184	r148
Abduction/harassment/other offences against the person	r208	r673	r601	r474	r422	r424
Robbery, extortion and related offences	r363	r1 541	r721	r463	r287	r225
Unlawful entry with intent	r2 909	r5 523	r2 087	r1 544	r1 231	r899
Theft and related offences	r7 342	r19 145	r8 490	r5 881	r4 602	r4 093
Fraud, deception and related offences	r126	r1 646	r1 842	r1 677	r1 323	r1 210
Illicit drug offences(b)	r606	r8 125	r11 793	r9 066	r6 991	r6 200
Prohibited/regulated weapons and explosives offences	r378	r1 890	r1 478	r1 168	r923	863
Property damage and environmental pollution	r2 910	r6 521	r3 948	r2 234	r1 543	r1 325
Public order offences(c)	r1 820	r16 576	r15 249	r9 084	r5 492	r4 428
Offences against justice(b)	r141	r3 539	r4 913	r3 465	r2 703	r2 617
Miscellaneous offences	r237	r2 586	r2 726	r2 188	r1 617	r1 595
Total(d)	r 21 417	r 84 306	r 68 406	r 48 786	r 37 128	r 33 503
• • • • • • • • • • • • • • • • • • • •						
20	09-10					
Homicide and related offences	6	113	167	156	99	84
Acts intended to cause injury	3 726	14 065	12 298	10 117	8 342	8 419
Sexual assault and related offences	485	1 025	752	647	571	641
Dangerous or negligent acts endangering persons	143	437	352	248	222	184
Abduction/harassment/other offences against the person	227	773	657	521	416	436
Robbery, extortion and related offences	377	1 738	673	422	276	203
Unlawful entry with intent	3 132	5 409	1 949	1 402	1 113	902
Theft and related offences	7 844	20 886	9 396	6 565	4 917	4 184
Fraud, deception and related offences	130	1 541	1 781	1 541	1 295	1 096
Illicit drug offences(b)	721	8 665	11 886	9 293	7 172	6 105
Prohibited/regulated weapons and explosives offences	418	1 791	1 384	1 088	918	758
Property damage and environmental pollution	2 651	6 182	3 780	2 219	1 470	1 301
Public order offences(c)	1 839	17 568	18 041	10 941	6 534	5 210
Offences against justice(b)	124	3 020	4 820	3 481	2 720	2 768
Miscellaneous offences	313	3 478	3 290	2 494	1 817	1 760
Total (d)	22 319	87 658	71 965	51 618	38 220	34 316
r revised	(c) A	Australian Ca	pital Territor	y data are ur	nderstated (see
(a) Excludes Division 14, Subdivision 041 and Group 1523 of		Explanatory N				
the ASOC (see Appendix 3).		ncludes offer	. –		rincipal offe	nce.
(b) South Australian data are overstated (see Explanatory						
Notos paragraph (6)						

20 ABS • RECORDED CRIME - OFFENDERS • 4519.0 • 2009-10

2.3 OFFENDERS, Principal offence by age — 2008–09 to 2009–10(a) *continued*

AGE GROUP (YEARS)	continued
••••••	•••••••••••••••••••••••••••••••••••••••

	40–44	45–49	50–54	55–59	60–64 a	65 years and over	Total(b)
Principal offence							
2	008-09						
Homicide and related offences	r56	r43	r33	r19	r15	r31	r818
Acts intended to cause injury	r6 168	r3 979	r2 102	r1 147	r614	r478	r71 972
Sexual assault and related offences	r587	r453	342	r278	r222	r323	r6 343
Dangerous or negligent acts endangering persons	r110	r53	r37	r32	15	r12	r1 672
Abduction/harassment/other offences against the person	r284	r168	r88	r42	21	r17	r3 422
Robbery, extortion and related offences	r128	63	31	12	7	r—	r3 841
Unlawful entry with intent	r495	r257	r92	r39	21	12	r15 111
Theft and related offences	r2 759	r2 022	r1 276	r822	r632	r780	r57 907
Fraud, deception and related offences	r792	r579	r350	r192	r97	r78	r9 915
Illicit drug offences(c)	r4 482	r3 218	r1 773	742	r288	r152	r53 456
Prohibited/regulated weapons and explosives offences	r639	r498	318	r203	160	161	r8 681
Property damage and environmental pollution	r923	r564	r320	r177	r92	r102	r20 670
Public order offences(d)	r3 452	r2 267	r1 380	r813	r400	r312	r61 439
Offences against justice(c)	r2 013	r1 413	836	r438	r262	r197	r22 541
Miscellaneous offences	r1 357	r1 235	r911	r628	r502	r453	r16 771
Total (e)	r 24 439	r 16 961	r 9 992	r 5 647	r 3 383	r 3 156	r 358 136
2	009-10						
Homicide and related offences	79	69	33	32	16	32	886
Acts intended to cause injury	6 208	4 098	2 202	1 167	696	574	71 916
Sexual assault and related offences	561	476	371	270	198	381	6 378
Dangerous or negligent acts endangering persons	123	80	42	20	10	9	1 870
Abduction/harassment/other offences against the person	332	211	105	59	29	21	3 787
Robbery, extortion and related offences	123	72	40				
Unlawful entry with intent		12	40	13	8	7	3 952
	447	245	40 111	13 50	8 15		3 952 14 787
Theft and related offences	447 3 128					7	
Theft and related offences Fraud, deception and related offences		245	111	50	15	7 12	14 787
	3 128	245 2 148	111 1 420	50 992	15 746	7 12 899	14 787 63 203
Fraud, deception and related offences	3 128 772	245 2 148 548	111 1 420 347	50 992 187	15 746 126	7 12 899 80	14 787 63 203 9 447
Fraud, deception and related offences Illicit drug offences(c)	3 128 772 4 690	245 2 148 548 3 355	111 1 420 347 1 916	50 992 187 878	15 746 126 335	7 12 899 80 205	14 787 63 203 9 447 55 240
Fraud, deception and related offences Illicit drug offences(c) Prohibited/regulated weapons and explosives offences	3 128 772 4 690 649	245 2 148 548 3 355 505	111 1 420 347 1 916 304	50 992 187 878 211	15 746 126 335 155	7 12 899 80 205 177	14 787 63 203 9 447 55 240 8 359
Fraud, deception and related offences Illicit drug offences(c) Prohibited/regulated weapons and explosives offences Property damage and environmental pollution	3 128 772 4 690 649 915	245 2 148 548 3 355 505 622	111 1 420 347 1 916 304 366	50 992 187 878 211 183	15 746 126 335 155 88	7 12 899 80 205 177 101	14 787 63 203 9 447 55 240 8 359 19 890
Fraud, deception and related offences Illicit drug offences(c) Prohibited/regulated weapons and explosives offences Property damage and environmental pollution Public order offences(d)	3 128 772 4 690 649 915 3 930	245 2 148 548 3 355 505 622 2 745	111 1 420 347 1 916 304 366 1 654	50 992 187 878 211 183 926	15 746 126 335 155 88 484	7 12 899 80 205 177 101 398	14 787 63 203 9 447 55 240 8 359 19 890 70 420
Fraud, deception and related offences Illicit drug offences(c) Prohibited/regulated weapons and explosives offences Property damage and environmental pollution Public order offences(d) Offences against justice(c)	3 128 772 4 690 649 915 3 930 2 127	245 2 148 548 3 355 505 622 2 745 1 519	111 1 420 347 1 916 304 366 1 654 884	50 992 187 878 211 183 926 485	15 746 126 335 155 88 484 280	7 12 899 80 205 177 101 398 248	14 787 63 203 9 447 55 240 8 359 19 890 70 420 22 484
Fraud, deception and related offences Illicit drug offences(c) Prohibited/regulated weapons and explosives offences Property damage and environmental pollution Public order offences(d) Offences against justice(c) Miscellaneous offences	3 128 772 4 690 649 915 3 930 2 127 1 472 25 777	245 2 148 548 3 355 505 622 2 745 1 519 1 266 18 143	111 1 420 347 1 916 304 366 1 654 884 951 10 865	50 992 187 878 211 183 926 485 582 6 131	15 746 126 335 155 88 484 280 410 3 643	7 12 899 80 205 177 101 398 248 418 3 605	14 787 63 203 9 447 55 240 8 359 19 890 70 420 22 484 18 975
Fraud, deception and related offences Illicit drug offences(c) Prohibited/regulated weapons and explosives offences Property damage and environmental pollution Public order offences(d) Offences against justice(c) Miscellaneous offences Total (e)	3 128 772 4 690 649 915 3 930 2 127 1 472 25 777	245 2 148 548 3 355 505 622 2 745 1 519 1 266 18 143	111 1 420 347 1 916 304 366 1 654 884 951 10 865	50 992 187 878 211 183 926 485 582 6 131	15 746 126 335 155 88 484 280 410 3 643	7 12 899 80 205 177 101 398 248 418 3 605	14 787 63 203 9 447 55 240 8 359 19 890 70 420 22 484 18 975 375 259
Fraud, deception and related offences Illicit drug offences(c) Prohibited/regulated weapons and explosives offences Property damage and environmental pollution Public order offences(d) Offences against justice(c) Miscellaneous offences Total (e)	3 128 772 4 690 649 915 3 930 2 127 1 472 25 777	245 2 148 548 3 355 505 622 2 745 1 519 1 266 18 143	111 1 420 347 1 916 304 366 1 654 884 951 10 865	50 992 187 878 211 183 926 485 582 6 131	15 746 126 335 155 88 484 280 410 3 643	7 12 899 80 205 177 101 398 248 418 3 605	14 787 63 203 9 447 55 240 8 359 19 890 70 420 22 484 18 975 375 259
Fraud, deception and related offences Illicit drug offences(c) Prohibited/regulated weapons and explosives offences Property damage and environmental pollution Public order offences(d) Offences against justice(c) Miscellaneous offences Total (e) — nil or rounded to zero (including null cells)	3 128 772 4 690 649 915 3 930 2 127 1 472 25 777 (c)	245 2 148 548 3 355 505 622 2 745 1 519 1 266 18 143 South Au paragraph	111 1 420 347 1 916 304 366 1 654 884 951 10 865	50 992 187 878 211 183 926 485 582 6 131 ta are over	15 746 126 335 155 88 484 280 410 3 643 ••••••••••••••••••••••••••••••••••••	7 12 899 80 205 177 101 398 248 418 3 605	14 787 63 203 9 447 55 240 8 359 19 890 70 420 22 484 18 975 375 259 tory Notes
Fraud, deception and related offences Illicit drug offences(c) Prohibited/regulated weapons and explosives offences Property damage and environmental pollution Public order offences(d) Offences against justice(c) Miscellaneous offences Total (e) — nil or rounded to zero (including null cells) r revised (a) Excludes Division 14, Subdivision 041 and Group 1523 of the	3 128 772 4 690 649 915 3 930 2 127 1 472 25 777 (c)	245 2 148 548 3 355 505 622 2 745 1 519 1 266 18 143 South Au paragraph Australian	111 1 420 347 1 916 304 366 1 654 884 951 10 865 stralian dat 1 46).	50 992 187 878 211 183 926 485 582 6 131 a are over	15 746 126 335 155 88 484 280 410 3 643 ••••••••••••••••••••••••••••••••••••	7 12 899 80 205 177 101 398 248 418 3 605	14 787 63 203 9 447 55 240 8 359 19 890 70 420 22 484 18 975 375 259 tory Notes
Fraud, deception and related offences Illicit drug offences(c) Prohibited/regulated weapons and explosives offences Property damage and environmental pollution Public order offences(d) Offences against justice(c) Miscellaneous offences Total (e) — nil or rounded to zero (including null cells) r revised	3 128 772 4 690 649 915 3 930 2 127 1 472 25 777 (c)	245 2 148 548 3 355 505 622 2 745 1 519 1 266 18 143 South Au paragraph Australian Explanato	111 1 420 347 1 916 304 366 1 654 884 951 10 865 stralian dat n 46).	50 992 187 878 211 183 926 485 582 6 131 ta are over	15 746 126 335 155 88 484 280 410 3 643 ••••••••••••••••••••••••••••••••••••	7 12 899 80 205 177 101 398 248 418 3 605 • e Explanat	14 787 63 203 9 447 55 240 8 359 19 890 70 420 22 484 18 975 375 259 tory Notes ee

2.4 OFFENDER RATE(a), Principal offence by age—2008–09 to 2009–10(b)

AGE GROUP (YEARS)

	10–14	15–19	20–24	25–29	30–34	35–39	40–44
Principal offence							
	2008-2	009					
Homicide and related offences	r0.6	r9.1	r10.2	r8.9	r5.7	r6.1	r3.7
Acts intended to cause injury	r255.4	r946.4	r814.0	r650.4	r592.8	r525.9	r405.6
Sexual assault and related offences	r31.1	r71.0	r48.0	r42.7	r40.1	r40.7	r38.6
Dangerous or negligent acts endangering persons	r8.5	r26.3	r21.3	r15.7	r12.4	r9.2	r7.2
Abduction/harassment/other offences against the person	r14.8	r45.5	r38.8	r30.7	r28.5	r26.4	r18.7
Robbery, extortion and related offences	r25.9	r104.1	r46.5	r30.0	r19.4	r14.0	r8.4
Unlawful entry with intent	r207.3	r373.1	r134.7	r99.9	r83.1	r56.0	r32.6
Theft and related offences	r523.1	r1 293.2	r548.0	r380.6	r310.6	r255.1	r181.4
Fraud, deception and related offences	r9.0	r111.2	r118.9	r108.5	r89.3	r75.4	r52.1
Illicit drug offences(c)	r43.2	r548.8	r761.2	r586.8	r471.9	r386.4	r294.7
Prohibited/regulated weapons and explosives offences	r26.9	r127.7	r95.4	r75.6	r62.3	53.8	r42.0
Property damage and environmental pollution	r207.3	r440.5	r254.8	r144.6	r104.2	r82.6	r60.7
Public order offences(d) Offences against justice(c)	r129.7 r10.0	r1 119.6 r239.0	r984.3 r317.1	r588.0 r224.3	r370.7 r182.4	r276.0 r163.1	r227.0 r132.4
Miscellaneous offences	r16.9	r239.0 r174.7	r176.0	r141.6	r102.4	r99.4	r89.2
Miscellaneous offences	110.9	11/4./	1170.0	1141.0	1109.1	199.4	109.2
Total (e)	r 1 526.0	r 5 694.5	r 4 415.5	r 3 157.7	r 2 506.1	r 2 087.9	r 1 607.2
			• • • • • • • •	•••••	• • • • • • •	• • • • • • • •	
	2009-	10					
	2009-	10					
Homicide and related offences	0.4	7.5	10.2	9.5	6.5	5.2	5.1
Acts intended to cause injury	0.4 265.3	7.5 937.0	753.7	618.7	6.5 549.3	5.2 520.6	402.9
Acts intended to cause injury Sexual assault and related offences	0.4 265.3 34.5	7.5 937.0 68.3	753.7 46.1	618.7 39.6	549.3 37.6	520.6 39.6	402.9 36.4
Acts intended to cause injury Sexual assault and related offences Dangerous or negligent acts endangering persons	0.4 265.3 34.5 10.2	7.5 937.0 68.3 29.1	753.7 46.1 21.6	618.7 39.6 15.2	549.3 37.6 14.6	520.6 39.6 11.4	402.9 36.4 8.0
Acts intended to cause injury Sexual assault and related offences Dangerous or negligent acts endangering persons Abduction/harassment/other offences against the person	0.4 265.3 34.5 10.2 16.2	7.5 937.0 68.3 29.1 51.5	753.7 46.1 21.6 40.3	618.7 39.6 15.2 31.9	549.3 37.6 14.6 27.4	520.6 39.6 11.4 27.0	402.9 36.4 8.0 21.5
Acts intended to cause injury Sexual assault and related offences Dangerous or negligent acts endangering persons Abduction/harassment/other offences against the person Robbery, extortion and related offences	0.4 265.3 34.5 10.2 16.2 26.8	7.5 937.0 68.3 29.1 51.5 115.8	753.7 46.1 21.6 40.3 41.2	618.7 39.6 15.2 31.9 25.8	549.3 37.6 14.6 27.4 18.2	520.6 39.6 11.4 27.0 12.6	402.9 36.4 8.0 21.5 8.0
Acts intended to cause injury Sexual assault and related offences Dangerous or negligent acts endangering persons Abduction/harassment/other offences against the person Robbery, extortion and related offences Unlawful entry with intent	0.4 265.3 34.5 10.2 16.2 26.8 223.0	7.5 937.0 68.3 29.1 51.5 115.8 360.3	753.7 46.1 21.6 40.3 41.2 119.5	618.7 39.6 15.2 31.9 25.8 85.7	549.3 37.6 14.6 27.4 18.2 73.3	520.6 39.6 11.4 27.0 12.6 55.8	402.9 36.4 8.0 21.5 8.0 29.0
Acts intended to cause injury Sexual assault and related offences Dangerous or negligent acts endangering persons Abduction/harassment/other offences against the person Robbery, extortion and related offences Unlawful entry with intent Theft and related offences	0.4 265.3 34.5 10.2 16.2 26.8 223.0 558.5	7.5 937.0 68.3 29.1 51.5 115.8 360.3 1 391.4	753.7 46.1 21.6 40.3 41.2 119.5 575.9	618.7 39.6 15.2 31.9 25.8 85.7 401.5	549.3 37.6 14.6 27.4 18.2 73.3 323.8	520.6 39.6 11.4 27.0 12.6 55.8 258.7	402.9 36.4 8.0 21.5 8.0 29.0 203.0
Acts intended to cause injury Sexual assault and related offences Dangerous or negligent acts endangering persons Abduction/harassment/other offences against the person Robbery, extortion and related offences Unlawful entry with intent Theft and related offences Fraud, deception and related offences	0.4 265.3 34.5 10.2 16.2 26.8 223.0 558.5 9.3	7.5 937.0 68.3 29.1 51.5 115.8 360.3 1 391.4 102.7	753.7 46.1 21.6 40.3 41.2 119.5 575.9 109.2	618.7 39.6 15.2 31.9 25.8 85.7 401.5 94.2	549.3 37.6 14.6 27.4 18.2 73.3 323.8 85.3	520.6 39.6 11.4 27.0 12.6 55.8 258.7 67.8	402.9 36.4 8.0 21.5 8.0 29.0 203.0 50.1
Acts intended to cause injury Sexual assault and related offences Dangerous or negligent acts endangering persons Abduction/harassment/other offences against the person Robbery, extortion and related offences Unlawful entry with intent Theft and related offences Fraud, deception and related offences Illicit drug offences(c)	0.4 265.3 34.5 10.2 16.2 26.8 223.0 558.5 9.3 51.3	7.5 937.0 68.3 29.1 51.5 115.8 360.3 1 391.4 102.7 577.2	753.7 46.1 21.6 40.3 41.2 119.5 575.9 109.2 728.5	618.7 39.6 15.2 31.9 25.8 85.7 401.5 94.2 568.3	549.3 37.6 14.6 27.4 18.2 73.3 323.8 85.3 472.3	520.6 39.6 11.4 27.0 12.6 55.8 258.7 67.8 377.5	402.9 36.4 8.0 21.5 8.0 29.0 203.0 50.1 304.4
Acts intended to cause injury Sexual assault and related offences Dangerous or negligent acts endangering persons Abduction/harassment/other offences against the person Robbery, extortion and related offences Unlawful entry with intent Theft and related offences Fraud, deception and related offences Illicit drug offences(c) Prohibited/regulated weapons and explosives offences	0.4 265.3 34.5 10.2 26.8 223.0 558.5 9.3 51.3 29.8	7.5 937.0 68.3 29.1 51.5 115.8 360.3 1 391.4 102.7 577.2 119.3	753.7 46.1 21.6 40.3 41.2 119.5 575.9 109.2 728.5 84.8	618.7 39.6 15.2 31.9 25.8 85.7 401.5 94.2 568.3 66.5	549.3 37.6 14.6 27.4 18.2 73.3 323.8 85.3 472.3 60.5	520.6 39.6 11.4 27.0 12.6 55.8 258.7 67.8 377.5 46.9	402.9 36.4 8.0 21.5 8.0 29.0 203.0 50.1 304.4 42.1
Acts intended to cause injury Sexual assault and related offences Dangerous or negligent acts endangering persons Abduction/harassment/other offences against the person Robbery, extortion and related offences Unlawful entry with intent Theft and related offences Fraud, deception and related offences Illicit drug offences(c) Prohibited/regulated weapons and explosives offences Property damage and environmental pollution	0.4 265.3 34.5 10.2 26.8 223.0 558.5 9.3 51.3 29.8 188.8	7.5 937.0 68.3 29.1 51.5 115.8 360.3 1 391.4 102.7 577.2 119.3 411.8	753.7 46.1 21.6 40.3 41.2 119.5 575.9 109.2 728.5 84.8 231.7	618.7 39.6 15.2 31.9 25.8 85.7 401.5 94.2 568.3 66.5 135.7	549.3 37.6 14.6 27.4 18.2 73.3 323.8 85.3 472.3 60.5 96.8	520.6 39.6 11.4 27.0 12.6 55.8 258.7 67.8 377.5 46.9 80.5	402.9 36.4 8.0 21.5 8.0 29.0 203.0 50.1 304.4 42.1 59.4
Acts intended to cause injury Sexual assault and related offences Dangerous or negligent acts endangering persons Abduction/harassment/other offences against the person Robbery, extortion and related offences Unlawful entry with intent Theft and related offences Fraud, deception and related offences Illicit drug offences(c) Prohibited/regulated weapons and explosives offences Property damage and environmental pollution Public order offences(d)	0.4 265.3 34.5 10.2 26.8 223.0 558.5 9.3 51.3 29.8 188.8 130.9	7.5 937.0 68.3 29.1 51.5 115.8 360.3 1 391.4 102.7 577.2 119.3 411.8 1 170.3	753.7 46.1 21.6 40.3 41.2 119.5 575.9 109.2 728.5 84.8 231.7 1 105.7	618.7 39.6 15.2 31.9 25.8 85.7 401.5 94.2 568.3 66.5 135.7 669.1	549.3 37.6 14.6 27.4 18.2 73.3 323.8 85.3 472.3 60.5 96.8 430.3	520.6 39.6 11.4 27.0 12.6 55.8 258.7 67.8 377.5 46.9 80.5 322.2	402.9 36.4 8.0 21.5 8.0 29.0 203.0 50.1 304.4 42.1 59.4 255.1
Acts intended to cause injury Sexual assault and related offences Dangerous or negligent acts endangering persons Abduction/harassment/other offences against the person Robbery, extortion and related offences Unlawful entry with intent Theft and related offences Fraud, deception and related offences Illicit drug offences(c) Prohibited/regulated weapons and explosives offences Property damage and environmental pollution Public order offences(d) Offences against justice(c)	0.4 265.3 34.5 10.2 26.8 223.0 558.5 9.3 51.3 29.8 188.8 130.9 8.8	7.5 937.0 68.3 29.1 51.5 115.8 360.3 1 391.4 102.7 577.2 119.3 411.8 1 170.3 201.2	753.7 46.1 21.6 40.3 41.2 119.5 575.9 109.2 728.5 84.8 231.7 1 105.7 295.4	618.7 39.6 15.2 31.9 25.8 85.7 401.5 94.2 568.3 66.5 135.7 669.1 212.9	549.3 37.6 14.6 27.4 18.2 73.3 323.8 85.3 472.3 60.5 96.8 430.3 179.1	520.6 39.6 11.4 27.0 12.6 55.8 258.7 67.8 377.5 46.9 80.5 322.2 171.2	402.9 36.4 8.0 21.5 8.0 29.0 203.0 50.1 304.4 42.1 59.4 255.1 138.0
Acts intended to cause injury Sexual assault and related offences Dangerous or negligent acts endangering persons Abduction/harassment/other offences against the person Robbery, extortion and related offences Unlawful entry with intent Theft and related offences Fraud, deception and related offences Illicit drug offences(c) Prohibited/regulated weapons and explosives offences Property damage and environmental pollution Public order offences(d)	0.4 265.3 34.5 10.2 26.8 223.0 558.5 9.3 51.3 29.8 188.8 130.9	7.5 937.0 68.3 29.1 51.5 115.8 360.3 1 391.4 102.7 577.2 119.3 411.8 1 170.3	753.7 46.1 21.6 40.3 41.2 119.5 575.9 109.2 728.5 84.8 231.7 1 105.7	618.7 39.6 15.2 31.9 25.8 85.7 401.5 94.2 568.3 66.5 135.7 669.1	549.3 37.6 14.6 27.4 18.2 73.3 323.8 85.3 472.3 60.5 96.8 430.3	520.6 39.6 11.4 27.0 12.6 55.8 258.7 67.8 377.5 46.9 80.5 322.2	402.9 36.4 8.0 21.5 8.0 29.0 203.0 50.1 304.4 42.1 59.4 255.1
Acts intended to cause injury Sexual assault and related offences Dangerous or negligent acts endangering persons Abduction/harassment/other offences against the person Robbery, extortion and related offences Unlawful entry with intent Theft and related offences Fraud, deception and related offences Illicit drug offences(c) Prohibited/regulated weapons and explosives offences Property damage and environmental pollution Public order offences(d) Offences against justice(c)	0.4 265.3 34.5 10.2 26.8 223.0 558.5 9.3 51.3 29.8 188.8 130.9 8.8	7.5 937.0 68.3 29.1 51.5 115.8 360.3 1 391.4 102.7 577.2 119.3 411.8 1 170.3 201.2	753.7 46.1 21.6 40.3 41.2 119.5 575.9 109.2 728.5 84.8 231.7 1 105.7 295.4	618.7 39.6 15.2 31.9 25.8 85.7 401.5 94.2 568.3 66.5 135.7 669.1 212.9	549.3 37.6 14.6 27.4 18.2 73.3 323.8 85.3 472.3 60.5 96.8 430.3 179.1	520.6 39.6 11.4 27.0 12.6 55.8 258.7 67.8 377.5 46.9 80.5 322.2 171.2	402.9 36.4 8.0 21.5 8.0 29.0 203.0 50.1 304.4 42.1 59.4 255.1 138.0
Acts intended to cause injury Sexual assault and related offences Dangerous or negligent acts endangering persons Abduction/harassment/other offences against the person Robbery, extortion and related offences Unlawful entry with intent Theft and related offences Fraud, deception and related offences Illicit drug offences(c) Prohibited/regulated weapons and explosives offences Property damage and environmental pollution Public order offences(d) Offences against justice(c) Miscellaneous offences	0.4 265.3 34.5 10.2 26.8 223.0 558.5 9.3 51.3 29.8 188.8 130.9 8.8 22.3	7.5 937.0 68.3 29.1 51.5 115.8 360.3 1 391.4 102.7 577.2 119.3 411.8 1 170.3 201.2 231.7 5 839.5	753.7 46.1 21.6 40.3 41.2 119.5 575.9 109.2 728.5 84.8 231.7 1 105.7 295.4 201.6 4 410.7	618.7 39.6 15.2 31.9 25.8 85.7 401.5 94.2 568.3 66.5 135.7 669.1 212.9 152.5	549.3 37.6 14.6 27.4 18.2 73.3 323.8 85.3 472.3 60.5 96.8 430.3 179.1 119.7 2 516.8	520.6 39.6 11.4 27.0 12.6 55.8 258.7 67.8 377.5 46.9 80.5 322.2 171.2 108.8 2 122.0	402.9 36.4 8.0 21.5 8.0 29.0 203.0 50.1 304.4 42.1 59.4 255.1 138.0 95.5
Acts intended to cause injury Sexual assault and related offences Dangerous or negligent acts endangering persons Abduction/harassment/other offences against the person Robbery, extortion and related offences Unlawful entry with intent Theft and related offences Fraud, deception and related offences Illicit drug offences(c) Prohibited/regulated weapons and explosives offences Property damage and environmental pollution Public order offences(d) Offences against justice(c) Miscellaneous offences	0.4 265.3 34.5 10.2 16.2 26.8 223.0 558.5 9.3 51.3 29.8 188.8 130.9 8.8 22.3 1 589.1	7.5 937.0 68.3 29.1 51.5 115.8 360.3 1 391.4 102.7 577.2 119.3 411.8 1 170.3 201.2 231.7 5 839.5	753.7 46.1 21.6 40.3 41.2 119.5 575.9 109.2 728.5 84.8 231.7 1 105.7 295.4 201.6 4 410.7	618.7 39.6 15.2 31.9 25.8 85.7 401.5 94.2 568.3 66.5 135.7 669.1 212.9 152.5 3 156.6	549.3 37.6 14.6 27.4 18.2 73.3 323.8 85.3 472.3 60.5 96.8 430.3 179.1 119.7 2 516.8	520.6 39.6 11.4 27.0 12.6 55.8 258.7 67.8 377.5 46.9 80.5 322.2 171.2 108.8 2 122.0	402.9 36.4 8.0 21.5 8.0 29.0 203.0 50.1 304.4 42.1 59.4 255.1 138.0 95.5
Acts intended to cause injury Sexual assault and related offences Dangerous or negligent acts endangering persons Abduction/harassment/other offences against the person Robbery, extortion and related offences Unlawful entry with intent Theft and related offences Fraud, deception and related offences Illicit drug offences(c) Prohibited/regulated weapons and explosives offences Property damage and environmental pollution Public order offences(d) Offences against justice(c) Miscellaneous offences	0.4 265.3 34.5 10.2 16.2 26.8 223.0 558.5 9.3 51.3 29.8 188.8 130.9 8.8 22.3 1 589.1	7.5 937.0 68.3 29.1 51.5 115.8 360.3 1 391.4 102.7 577.2 119.3 411.8 1 170.3 201.2 231.7 5 839.5	753.7 46.1 21.6 40.3 41.2 119.5 575.9 109.2 728.5 84.8 231.7 1 105.7 295.4 201.6 4 410.7	618.7 39.6 15.2 31.9 25.8 85.7 401.5 94.2 568.3 66.5 135.7 669.1 212.9 152.5 3 156.6	549.3 37.6 14.6 27.4 18.2 73.3 323.8 85.3 472.3 60.5 96.8 430.3 179.1 119.7 2 516.8	520.6 39.6 11.4 27.0 12.6 55.8 258.7 67.8 377.5 46.9 80.5 322.2 171.2 108.8 2 122.0	402.9 36.4 8.0 21.5 8.0 29.0 203.0 50.1 304.4 42.1 59.4 255.1 138.0 95.5
Acts intended to cause injury Sexual assault and related offences Dangerous or negligent acts endangering persons Abduction/harassment/other offences against the person Robbery, extortion and related offences Unlawful entry with intent Theft and related offences Fraud, deception and related offences Illicit drug offences(c) Prohibited/regulated weapons and explosives offences Property damage and environmental pollution Public order offences(d) Offences against justice(c) Miscellaneous offences Total (e)	0.4 265.3 34.5 10.2 16.2 26.8 223.0 558.5 9.3 51.3 29.8 188.8 130.9 8.8 22.3 1 589.1	7.5 937.0 68.3 29.1 51.5 115.8 360.3 1 391.4 102.7 577.2 119.3 411.8 1 170.3 201.2 231.7 5 839.5 (c) South A paragra	753.7 46.1 21.6 40.3 41.2 119.5 575.9 109.2 728.5 84.8 231.7 1 105.7 295.4 201.6 4 410.7 Australian arm	618.7 39.6 15.2 31.9 25.8 85.7 401.5 94.2 568.3 66.5 135.7 669.1 212.9 152.5 3 156.6	549.3 37.6 14.6 27.4 18.2 73.3 323.8 85.3 472.3 60.5 96.8 430.3 179.1 119.7 2 516.8 (see Explan	520.6 39.6 11.4 27.0 12.6 55.8 258.7 67.8 377.5 46.9 80.5 322.2 171.2 108.8 2 122.0 atory Notes	402.9 36.4 8.0 21.5 8.0 29.0 203.0 50.1 304.4 42.1 59.4 255.1 138.0 95.5 1 672.9

(b) Excludes Division 14, Subdivision 041 and Group 1523 of the ASOC (see Appendix 3).

(e) Includes offenders with an unknown principal offence.

.

2.4 OFFENDER RATE(a), Principal offence by age—2008–09 to 2009–10(b) *continued*

AGE GROUP (YEARS) continued

	45–49	50–54	55–59	60–64	65 years and over	Total(c)
Principal offence						
• • • • • • • • • • • • • • • • • • • •						
2008	8-2009					
Homicide and related offences	r2.8	r2.3	r1.5	r1.3	r1.1	r4.3
Acts intended to cause injury	r255.1	r147.6	r88.6	r53.5	r16.6	r381.1
Sexual assault and related offences	r29.0	24.0	r21.5	r19.3	r11.2	r33.6
Dangerous or negligent acts endangering persons	r3.4	r2.6	r2.5	1.3	r0.4	r8.9
Abduction/harassment/other offences against the person	r10.8	r6.2	r3.2	1.8	r0.6	r18.1
Robbery, extortion and related offences	4.0	2.2	0.9	0.6	r—	r20.3
Unlawful entry with intent	r16.5	r6.5	r3.0	1.8	r0.4	r80.0
Theft and related offences	r129.6	r89.6	r63.5	r55.0	r27.2	r306.6
Fraud, deception and related offences	r37.1	r24.6 r124.5	r14.8	r8.4	r2.7 r5.3	r52.5
Illicit drug offences(d)	r206.3 r31.9	r124.5 22.3	57.3 r15.7	r25.1 13.9	r5.3 5.6	r283.1 r46.0
Prohibited/regulated weapons and explosives offences Property damage and environmental pollution	r36.2	r22.5	r13.7	r8.0	r3.6	r109.5
Public order offences(e)	r145.3	r96.9	r62.8	r34.8	r10.9	r325.3
Offences against justice(d)	r90.6	58.7	r33.8	r22.8	r6.9	r119.4
Miscellaneous offences	r79.2	r64.0	r48.5	r43.7	r15.8	r88.8
	113.2	104.0	140.0	145.7	115.0	100.0
Total (f)	r 1 087.4	r 701.8	r 436.1	r 294.5	r 109.9	r 1 896.4
				• • • • • •		
	9-10			• • • • • •		
		2.3	2.4	1.3	1.1	4.6
200	9-10					
200 Homicide and related offences)9-10 4.4	2.3	2.4	1.3	1.1	4.6
200 Homicide and related offences Acts intended to cause injury	9-10 4.4 260.5	2.3 151.3	2.4 88.7	1.3 58.4	1.1 19.4	4.6 371.7
200 Homicide and related offences Acts intended to cause injury Sexual assault and related offences	9-10 4.4 260.5 30.3	2.3 151.3 25.5	2.4 88.7 20.5	1.3 58.4 16.6	1.1 19.4 12.9	4.6 371.7 33.0
200 Homicide and related offences Acts intended to cause injury Sexual assault and related offences Dangerous or negligent acts endangering persons	99-10 4.4 260.5 30.3 5.1	2.3 151.3 25.5 2.9	2.4 88.7 20.5 1.5	1.3 58.4 16.6 0.8	1.1 19.4 12.9 0.3	4.6 371.7 33.0 9.7
200 Homicide and related offences Acts intended to cause injury Sexual assault and related offences Dangerous or negligent acts endangering persons Abduction/harassment/other offences against the person	09-10 4.4 260.5 30.3 5.1 13.4	2.3 151.3 25.5 2.9 7.2	2.4 88.7 20.5 1.5 4.5	1.3 58.4 16.6 0.8 2.4	1.1 19.4 12.9 0.3 0.7	4.6 371.7 33.0 9.7 19.6
200 Homicide and related offences Acts intended to cause injury Sexual assault and related offences Dangerous or negligent acts endangering persons Abduction/harassment/other offences against the person Robbery, extortion and related offences	09-10 4.4 260.5 30.3 5.1 13.4 4.6	2.3 151.3 25.5 2.9 7.2 2.7	2.4 88.7 20.5 1.5 4.5 1.0	1.3 58.4 16.6 0.8 2.4 0.7	1.1 19.4 12.9 0.3 0.7 0.2	4.6 371.7 33.0 9.7 19.6 20.4
200 Homicide and related offences Acts intended to cause injury Sexual assault and related offences Dangerous or negligent acts endangering persons Abduction/harassment/other offences against the person Robbery, extortion and related offences Unlawful entry with intent	09-10 4.4 260.5 30.3 5.1 13.4 4.6 15.6	2.3 151.3 25.5 2.9 7.2 2.7 7.6	2.4 88.7 20.5 1.5 4.5 1.0 3.8	1.3 58.4 16.6 0.8 2.4 0.7 1.3	1.1 19.4 12.9 0.3 0.7 0.2 0.4	4.6 371.7 33.0 9.7 19.6 20.4 76.4
200 Homicide and related offences Acts intended to cause injury Sexual assault and related offences Dangerous or negligent acts endangering persons Abduction/harassment/other offences against the person Robbery, extortion and related offences Unlawful entry with intent Theft and related offences	09-10 4.4 260.5 30.3 5.1 13.4 4.6 15.6 136.6	2.3 151.3 25.5 2.9 7.2 2.7 7.6 97.6	2.4 88.7 20.5 1.5 4.5 1.0 3.8 75.4	1.3 58.4 16.6 0.8 2.4 0.7 1.3 62.6	1.1 19.4 12.9 0.3 0.7 0.2 0.4 30.4	4.6 371.7 33.0 9.7 19.6 20.4 76.4 326.7
200 Homicide and related offences Acts intended to cause injury Sexual assault and related offences Dangerous or negligent acts endangering persons Abduction/harassment/other offences against the person Robbery, extortion and related offences Unlawful entry with intent Theft and related offences Fraud, deception and related offences	09-10 4.4 260.5 30.3 5.1 13.4 4.6 15.6 136.6 34.8	2.3 151.3 25.5 2.9 7.2 2.7 7.6 97.6 23.8	2.4 88.7 20.5 1.5 4.5 1.0 3.8 75.4 14.2	1.3 58.4 16.6 0.8 2.4 0.7 1.3 62.6 10.6	1.1 19.4 12.9 0.3 0.7 0.2 0.4 30.4 2.7	4.6 371.7 33.0 9.7 19.6 20.4 76.4 326.7 48.8
200 Homicide and related offences Acts intended to cause injury Sexual assault and related offences Dangerous or negligent acts endangering persons Abduction/harassment/other offences against the person Robbery, extortion and related offences Unlawful entry with intent Theft and related offences Fraud, deception and related offences Illicit drug offences(d) Prohibited/regulated weapons and explosives offences Property damage and environmental pollution	09-10 4.4 260.5 30.3 5.1 13.4 4.6 15.6 136.6 34.8 213.3 32.1 39.5	2.3 151.3 25.5 2.9 7.2 2.7 7.6 97.6 23.8 131.6 20.9 25.1	2.4 88.7 20.5 1.5 1.0 3.8 75.4 14.2 66.7 16.0 13.9	1.3 58.4 16.6 0.8 2.4 0.7 1.3 62.6 10.6 28.1 13.0 7.4	$1.1 \\ 19.4 \\ 12.9 \\ 0.3 \\ 0.7 \\ 0.2 \\ 0.4 \\ 30.4 \\ 2.7 \\ 6.9 \\ 6.0 \\ 3.4$	4.6 371.7 33.0 9.7 19.6 20.4 76.4 326.7 48.8 285.5 43.2 102.8
200 Homicide and related offences Acts intended to cause injury Sexual assault and related offences Dangerous or negligent acts endangering persons Abduction/harassment/other offences against the person Robbery, extortion and related offences Unlawful entry with intent Theft and related offences Fraud, deception and related offences Illicit drug offences(d) Prohibited/regulated weapons and explosives offences Property damage and environmental pollution Public order offences(e)	09-10 4.4 260.5 30.3 5.1 13.4 4.6 15.6 136.6 34.8 213.3 32.1 39.5 174.5	2.3 151.3 25.5 2.9 7.2 2.7 7.6 97.6 23.8 131.6 20.9 25.1 113.6	2.4 88.7 20.5 1.5 1.0 3.8 75.4 14.2 66.7 16.0 13.9 70.4	1.3 58.4 16.6 0.8 2.4 0.7 1.3 62.6 10.6 28.1 13.0 7.4 40.6	$1.1 \\ 19.4 \\ 12.9 \\ 0.3 \\ 0.7 \\ 0.2 \\ 0.4 \\ 30.4 \\ 2.7 \\ 6.9 \\ 6.0 \\ 3.4 \\ 13.4$	4.6 371.7 33.0 9.7 19.6 20.4 76.4 326.7 48.8 285.5 43.2 102.8 364.0
200 Homicide and related offences Acts intended to cause injury Sexual assault and related offences Dangerous or negligent acts endangering persons Abduction/harassment/other offences against the person Robbery, extortion and related offences Unlawful entry with intent Theft and related offences Fraud, deception and related offences Illicit drug offences(d) Prohibited/regulated weapons and explosives offences Property damage and environmental pollution Public order offences(e) Offences against justice(d)	09-10 4.4 260.5 30.3 5.1 13.4 4.6 136.6 34.8 213.3 32.1 39.5 174.5 96.6	$\begin{array}{c} 2.3\\ 151.3\\ 25.5\\ 2.9\\ 7.2\\ 2.7\\ 7.6\\ 97.6\\ 23.8\\ 131.6\\ 20.9\\ 25.1\\ 113.6\\ 60.7 \end{array}$	$\begin{array}{c} 2.4\\ 88.7\\ 20.5\\ 1.5\\ 4.5\\ 1.0\\ 3.8\\ 75.4\\ 14.2\\ 66.7\\ 16.0\\ 13.9\\ 70.4\\ 36.9\end{array}$	1.3 58.4 16.6 0.8 2.4 0.7 1.3 62.6 10.6 28.1 13.0 7.4 40.6 23.5	$1.1 \\ 19.4 \\ 12.9 \\ 0.3 \\ 0.7 \\ 0.2 \\ 0.4 \\ 30.4 \\ 2.7 \\ 6.9 \\ 6.0 \\ 3.4 \\ 13.4 \\ 8.4$	4.6 371.7 33.0 9.7 19.6 20.4 76.4 326.7 48.8 285.5 43.2 102.8 364.0 116.2
200 Homicide and related offences Acts intended to cause injury Sexual assault and related offences Dangerous or negligent acts endangering persons Abduction/harassment/other offences against the person Robbery, extortion and related offences Unlawful entry with intent Theft and related offences Fraud, deception and related offences Illicit drug offences(d) Prohibited/regulated weapons and explosives offences Property damage and environmental pollution Public order offences(e)	09-10 4.4 260.5 30.3 5.1 13.4 4.6 15.6 136.6 34.8 213.3 32.1 39.5 174.5	2.3 151.3 25.5 2.9 7.2 2.7 7.6 97.6 23.8 131.6 20.9 25.1 113.6	2.4 88.7 20.5 1.5 1.0 3.8 75.4 14.2 66.7 16.0 13.9 70.4	1.3 58.4 16.6 0.8 2.4 0.7 1.3 62.6 10.6 28.1 13.0 7.4 40.6	$1.1 \\ 19.4 \\ 12.9 \\ 0.3 \\ 0.7 \\ 0.2 \\ 0.4 \\ 30.4 \\ 2.7 \\ 6.9 \\ 6.0 \\ 3.4 \\ 13.4$	4.6 371.7 33.0 9.7 19.6 20.4 76.4 326.7 48.8 285.5 43.2 102.8 364.0
200 Homicide and related offences Acts intended to cause injury Sexual assault and related offences Dangerous or negligent acts endangering persons Abduction/harassment/other offences against the person Robbery, extortion and related offences Unlawful entry with intent Theft and related offences Fraud, deception and related offences Illicit drug offences(d) Prohibited/regulated weapons and explosives offences Property damage and environmental pollution Public order offences(e) Offences against justice(d)	09-10 4.4 260.5 30.3 5.1 13.4 4.6 136.6 34.8 213.3 32.1 39.5 174.5 96.6	$\begin{array}{c} 2.3\\ 151.3\\ 25.5\\ 2.9\\ 7.2\\ 2.7\\ 7.6\\ 97.6\\ 23.8\\ 131.6\\ 20.9\\ 25.1\\ 113.6\\ 60.7 \end{array}$	$\begin{array}{c} 2.4\\ 88.7\\ 20.5\\ 1.5\\ 4.5\\ 1.0\\ 3.8\\ 75.4\\ 14.2\\ 66.7\\ 16.0\\ 13.9\\ 70.4\\ 36.9\end{array}$	1.3 58.4 16.6 0.8 2.4 0.7 1.3 62.6 10.6 28.1 13.0 7.4 40.6 23.5	$1.1 \\ 19.4 \\ 12.9 \\ 0.3 \\ 0.7 \\ 0.2 \\ 0.4 \\ 30.4 \\ 2.7 \\ 6.9 \\ 6.0 \\ 3.4 \\ 13.4 \\ 8.4$	4.6 371.7 33.0 9.7 19.6 20.4 76.4 326.7 48.8 285.5 43.2 102.8 364.0 116.2
200 Homicide and related offences Acts intended to cause injury Sexual assault and related offences Dangerous or negligent acts endangering persons Abduction/harassment/other offences against the person Robbery, extortion and related offences Unlawful entry with intent Theft and related offences Fraud, deception and related offences Illicit drug offences(d) Prohibited/regulated weapons and explosives offences Property damage and environmental pollution Public order offences(e) Offences against justice(d) Miscellaneous offences	09-10 4.4 260.5 30.3 5.1 13.4 4.6 136.6 34.8 213.3 32.1 39.5 174.5 96.6 80.5 1 153.4	2.3 151.3 25.5 2.9 7.2 2.7 7.6 97.6 23.8 131.6 20.9 25.1 113.6 60.7 65.3 746.5	2.4 88.7 20.5 1.5 4.5 1.0 3.8 75.4 14.2 66.7 16.0 13.9 70.4 36.9 44.2 466.0	1.3 58.4 16.6 0.8 2.4 0.7 1.3 62.6 10.6 28.1 13.0 7.4 40.6 23.5 34.4 305.9	1.1 19.4 12.9 0.3 0.7 0.2 0.4 30.4 2.7 6.9 6.0 3.4 13.4 8.4 14.1 121.7	4.6 371.7 33.0 9.7 19.6 20.4 76.4 326.7 48.8 285.5 43.2 102.8 364.0 116.2 98.1 1 939.8
200 Homicide and related offences Acts intended to cause injury Sexual assault and related offences Dangerous or negligent acts endangering persons Abduction/harassment/other offences against the person Robbery, extortion and related offences Unlawful entry with intent Theft and related offences Fraud, deception and related offences Illicit drug offences(d) Prohibited/regulated weapons and explosives offences Property damage and environmental pollution Public order offences(e) Offences against justice(d) Miscellaneous offences	09-10 4.4 260.5 30.3 5.1 13.4 4.6 15.6 136.6 136.6 34.8 213.3 32.1 39.5 174.5 96.6 80.5 1 153.4	2.3 151.3 25.5 2.9 7.2 2.7 7.6 97.6 23.8 131.6 20.9 25.1 113.6 60.7 65.3 746.5	2.4 88.7 20.5 1.5 4.5 1.0 3.8 75.4 14.2 66.7 16.0 13.9 70.4 36.9 44.2 466.0	1.3 58.4 16.6 0.8 2.4 0.7 1.3 62.6 10.6 28.1 13.0 7.4 40.6 23.5 34.4 305.9	1.1 19.4 12.9 0.3 0.7 0.2 0.4 30.4 2.7 6.9 6.0 3.4 13.4 8.4 14.1 121.7	4.6 371.7 33.0 9.7 19.6 20.4 76.4 326.7 48.8 285.5 43.2 102.8 364.0 116.2 98.1 1 939.8
200 Homicide and related offences Acts intended to cause injury Sexual assault and related offences Dangerous or negligent acts endangering persons Abduction/harassment/other offences against the person Robbery, extortion and related offences Unlawful entry with intent Theft and related offences Fraud, deception and related offences Illicit drug offences(d) Prohibited/regulated weapons and explosives offences Property damage and environmental pollution Public order offences(e) Offences against justice(d) Miscellaneous offences	09-10 4.4 260.5 30.3 5.1 13.4 4.6 15.6 136.6 136.6 34.8 213.3 32.1 39.5 174.5 96.6 80.5 1 153.4 (c) Inc	2.3 151.3 25.5 2.9 7.2 2.7 7.6 97.6 23.8 131.6 20.9 25.1 113.6 60.7 65.3 746.5	2.4 88.7 20.5 1.5 4.5 1.0 3.8 75.4 14.2 66.7 16.0 13.9 70.4 36.9 44.2 466.0	1.3 58.4 16.6 0.8 2.4 0.7 1.3 62.6 10.6 28.1 13.0 7.4 40.6 23.5 34.4 305.9	1.1 19.4 12.9 0.3 0.7 0.2 0.4 30.4 2.7 6.9 6.0 3.4 13.4 8.4 14.1 121.7	4.6 371.7 33.0 9.7 19.6 20.4 76.4 326.7 48.8 285.5 43.2 102.8 364.0 116.2 98.1 1 939.8
 Homicide and related offences Acts intended to cause injury Sexual assault and related offences Dangerous or negligent acts endangering persons Abduction/harassment/other offences against the person Robbery, extortion and related offences Unlawful entry with intent Theft and related offences Fraud, deception and related offences Illicit drug offences(d) Prohibited/regulated weapons and explosives offences Property damage and environmental pollution Public order offences(e) Offences against justice(d) Miscellaneous offences Total(f)	09-10 4.4 260.5 30.3 5.1 13.4 4.6 15.6 136.6 136.6 34.8 213.3 32.1 39.5 174.5 96.6 80.5 1153.4 (c) Inc (d) So	2.3 151.3 25.5 2.9 7.2 2.7 7.6 97.6 23.8 131.6 20.9 25.1 113.6 60.7 65.3 746.5	2.4 88.7 20.5 1.5 4.5 1.0 3.8 75.4 14.2 66.7 16.0 13.9 70.4 36.9 44.2 466.0 ders with an are overs	1.3 58.4 16.6 0.8 2.4 0.7 1.3 62.6 10.6 28.1 13.0 7.4 40.6 23.5 34.4 305.9	1.1 19.4 12.9 0.3 0.7 0.2 0.4 30.4 2.7 6.9 6.0 3.4 13.4 8.4 14.1 121.7	4.6 371.7 33.0 9.7 19.6 20.4 76.4 326.7 48.8 285.5 43.2 102.8 364.0 116.2 98.1 1 939.8

paragraphs 22–24).Explanatory Notes paragraph 53).(b) Excludes Division 14, Subdivision 041 and Group 1523Explanatory Notes paragraph 53).(f) Includes offenders with an unknown principal offence.

.

2.5 YOUTH OFFENDERS(a), Principal offence by age — 2008-09 to 2009-10(b)

Principal offence	10	11	12	13	14	15
200	8-09					
Homicide and related offences	_	_	r3	_	7	12
Acts intended to cause injury	r94	r203	r434	r1 019	r1 835	r2 347
Sexual assault and related offences	r12	r33	r71	r125	r195	r205
Dangerous or negligent acts endangering persons	3	8	27	40	41	57
Abduction/harassment/other offences against the person	r8	r8	r35	r56	r101	r112
Robbery, extortion and related offences	4	r8	r29	r93	r229	r342
Unlawful entry with intent	r189	r282	r448	r822	r1 168	r1 392
Theft and related offences	r195	r364	r795	r2 188	r3 800	r4 499
Fraud, deception and related offences	r3	r5	r15	r29	r74	r147
Illicit drug offences(c)	r8	24	r56	r135	383	r604
Prohibited/regulated weapons and explosives offences	16	r23	54	r94	r191	r307
Property damage and environmental pollution	r193	r308	r438	r769	r1 202	r1 322
Public order offences(d)	r53	r86	r204	r458	r1 019	r1 716
Offences against justice(c)	r—	r11	19	37	r73	r144
Miscellaneous offences	10	r17	r31	r42	r137	r241
Total (e)	r 793	r 1 395	r 2 689	r 5 982	r 10 558	r 13 588
200	9-10					
Homicide and related offences	_	_	3	4		5
Acts intended to cause injury	117	240	490	1 063	1 816	2 437
Sexual assault and related offences	11	27	80	133	234	218
Dangerous or negligent acts endangering persons	7	12	18	50	56	82
Abduction/harassment/other offences against the person	8	15	32	58	114	130
Robbery, extortion and related offences	5	13	29	88	242	350
Unlawful entry with intent	202	327	465	858	1 280	1 347
Theft and related offences	228	401	979	2 301	3 935	4 801
Fraud, deception and related offences	3	3	11	35	79	142
Illicit drug offences(c)	9	21	52	190	449	720
Prohibited/regulated weapons and explosives offences	20	23	39	98	238	286
Property damage and environmental pollution	167	272	407	731	1074	1 256
Public order offences(d)	77	116	252	466	928	1 643
Offences against justice(c)	6	7	10	35	66	153
Miscellaneous offences	7	19	30	61	196	397
Total(e)	871	1 510	2 921	6 227	10 792	14 097
• • • • • • • • • • • • • • • • • • • •						
 — nil or rounded to zero (including null cells) 	(c)	South Aust	ralian data a	are overstate	ed (see Expla	natory
r revised		Notes para	graph 46).			
(a) Persons aged 10–19 years of age.	(d)			tory data are	e understated	(see
(b) Excludes Division 14, Subdivision 041 and Group 1523 of			/ Notes para			
the ASOC (see Appendix 3).	(e)				n principal of	fanas

.

YOUTH OFFENDERS(a), Principal offence by age - 2008-09 to 2009-10(b)

ringing offered	16	17	18	19	Youth	Al offenders(c)
rincipal offence	10				Unenders	Unenders(C)
• • • • • • • • • • • • • • • • • • • •	2008-09		• • • • • • • •			
omicide and related offences	r17	31	r41	r33	r144	r819
cts intended to cause injury	r2 613	r2 865	3 196	r2 991	r17 597	r71 972
xual assault and related offences	r214	r232	r210	r190	r1 487	r6 343
ngerous or negligent acts endangering persons	r85	63	r106	79	r509	r1 672
duction/harassment/other offences against the person	r150	138	r126	r147	r881	r3 422
obbery, extortion and related offences	r314	r380	r286	r219	r1 904	r3 841
nlawful entry with intent	r1 366	r1 178	r918	669	r8 432	r15 111
eft and related offences	r4 636	r4 047	r3 327	r2 636	r26 487	r57 907
aud, deception and related offences	r270	r397	r413	r419	r1 772	r9 915
cit drug offences(d)	r964	r1 559	r2 368	r2 630	r8 731	r53 456
ohibited/regulated weapons and explosives offences	r358	r376	r453	r396	r2 268	r8 681
operty damage and environmental pollution	r1 350	r1 394	r1 348	r1 107	r9 431	r20 670
blic order offences(e)	r2 832	r4 027	r4 214	r3 787	r18 396	r61 439
fences against justice(d)	r328	r747	r1 072	r1 248	r3 679	r22 540
scellaneous offences	r401	r528	r725	r691	r2 823	r16 771
al(f)	r 16 116	r 18 192	r 18 992	r 17 418	r 105 723	r 358 13 6
	2009-10)				
micide and related offences	13	30	36	29	120	887
ts intended to cause injury	2 722	2 939	3 017	2 950	17 791	71 916
xual assault and related offences	221	199	196	191	1 510	6 378
ingerous or negligent acts endangering persons	87	76	87	105	580	1870
duction/harassment/other offences against the person	158	173	163	149	1 000	3 787
obbery, extortion and related offences	400	393	345	250	2 115	3 952
nlawful entry with intent	1341	1 201	833	687	8 541	14 787
eft and related offences	5 100	4 653	3 493	2 839	28 730	63 203
aud, deception and related offences	250	403	349	397	1 672	9 448
cit drug offences(d)	1070	1 776	2 417	2 682	9 386	55 240
phibited/regulated weapons and explosives offences	355	387	390	373	2 209	8 359
operty damage and environmental pollution	1 258	1 290	1 2 4 1	1 137	8 833	19 890
Iblic order offences(e)	2 704	3 885	4 626	4 710	19 407	70 420
fences against justice(d)	273	604	920	1070	3 144	22 484
scellaneous offences	557	678	972	874	3 791	18 975
tal(f)	16 721	18 913	19 271	18 656	109 979	375 261
	•••••		• • • • • • • •	• • • • • • • •	• • • • • • • •	• • • • • • • •
revised	(d)	South Aust	tralian data ar	re overstated	(see Explanate	ory Notes
Persons aged 10–19 years of age.		paragraph	46).			
Excludes Division 14, Subdivision 041 and Group 1523 of the	(e)	Australian	Capital Territo	ory data are u	nderstated (se	e Explanatory
ASOC (see Appendix 3).	(-)	Notes para				1
ASUC (see Addendix 3).						

2.6 YOUTH OFFENDER RATE(a), Principal offence by age — 2008-09 to 2009-10(b)

10	11	12	10			
• • • • • • •		12	13	14	15	10
	••••••			• • • • • • • • • •		• • • • • • •
	2008-	-09				
_	_	r1.1	_	2.4	4.2	r5.8
r34.2	r73.3	r155.2	r358.8	r638.6	r813.8	r897.:
r4.4	r11.9	r25.4	r44.0	r67.9	r71.1	r73.
1.1	2.9	9.7	14.1	14.3	r19.8	r29.
						r51.
						r107.
						r469.
						r1 591.
						r92.
r2.9	8.7	r20.0	r47.5	133.3	r209.4	r331.
						r122
						r463
						r972
						r112
3.6	r6.1	r11.1	r14.8	r47.7	r83.6	r137
r 288.1	r 503.4	r 961.4	r 2 106.2	r 3 674.2	r 4 711.7	r 5 532
_	_	1.1	1.4	_	1.7	4.
42.1	86.3	175.1	376.7	633.5	838.7	929
4.0	9.7	28.6	47.1	81.6	75.0	75.
2.5	4.3	6.4	17.7	19.5	28.2	29
2.9	5.4	11.4	20.6	39.8	44.7	54
1.8	4.7	10.4	31.2	84.4	120.4	136
72.7	117.6	166.2	304.0	446.6	463.6	458.
82.1	144.2	349.9	815.3	1 372.8	1 652.2	1 741
1.1	1.1	3.9	12.4	27.6	48.9	85
3.2	7.6	18.6	67.3	156.6	247.8	365.
7.2	8.3	13.9	34.7	83.0	98.4	121.
	97.8	145.5		374.7		429
27.7	41.7	90.1	165.1	323.8	565.4	923
2.2	2.5	3.6	12.4	23.0	52.7	93.
2.5	6.8	10.7	21.6	68.4	136.6	190.
313.6	542.9	1 044.0	2 206.5	3 765.0	4 851.3	5 710.
• • • • • • •	• • • • • • • •	• • • • • • • • •	• • • • • • • • •	• • • • • • • • • •		• • • • • • •
		(c) South A	ustralian data a	re overstated (se	ee Explanatory N	lotes
		paragrap	oh 46).			
s (see Explai	natory			ory data are und	lerstated (see E)	kplanatory
in 1500 of t	ha 1500		01	on unknown	noinal offense	
	r4.4 1.1 r2.9 1.5 r68.7 r70.8 r1.1 r2.9 5.8 r70.1 r19.3 3.6 r 288.1 42.1 4.0 2.5 2.9 1.8 72.7 82.1 1.1 3.2 7.2 60.1 27.7 2.5 313.6 s (see Explantion of the second seco	r4.4 r11.9 1.1 2.9 r2.9 r2.9 1.5 r2.9 r68.7 r101.8 r70.8 r131.3 r1.1 1.8 r2.9 8.7 5.8 r8.3 r70.1 r111.1 r19.3 r31.0 - r4.0 3.6 r6.1 r288.1 r503.4 2009 42.1 86.3 4.0 9.7 2.5 4.3 2.9 5.4 1.8 4.7 72.7 117.6 82.1 144.2 1.1 1.1 3.2 7.6 7.2 8.3 60.1 97.8 27.7 41.7 2.5 6.8 313.6 542.9	r34.2 r73.3 r155.2 r4.4 r11.9 r25.4 1.1 2.9 9.7 r2.9 r2.9 r12.5 1.5 r2.9 r10.4 r68.7 r101.8 r160.2 r70.8 r131.3 r284.2 r1.1 1.8 r5.4 r2.9 8.7 r20.0 5.8 r8.3 19.3 r70.1 r111.1 r156.6 r19.3 r31.0 r72.9 - r4.0 6.8 3.6 r6.1 r11.1 r288.1 r503.4 r961.4 2009-10 - - - - 1.1 4.0 9.7 28.6 2.5 4.3 6.4 2.9 5.4 11.4 1.8 4.7 10.4 72.7 117.6 166.2 82.1 144.2 349.9 1.1 1.1 3.9 3.2 7.6 18.6 7.2 <td>r34.2r73.3r155.2r358.8r4.4r11.9r25.4r44.01.12.99.714.1r2.9r2.9r12.5r19.71.5r2.9r10.4r32.7r68.7r101.8r160.2r289.4r70.8r131.3r284.2r70.4r1.11.8r5.4r10.2r2.98.7r20.0r47.55.8r8.319.3r33.1r70.1r111.1r156.6r270.8r19.3r31.0r72.9r161.3-r4.06.813.03.6r6.1r11.1r14.8r288.1r503.4r961.4r2106.22009-101.11.442.186.3175.1376.74.09.728.647.12.54.36.417.72.95.411.420.61.84.710.431.272.7117.6166.2304.082.1144.2349.9815.31.11.13.912.43.27.618.667.37.28.313.934.760.197.8145.5259.027.741.790.1165.12.22.53.612.42.56.810.721.6313.6542.91044.02 206.5(c)South Australian data a paragraph 46).s (</td> <td>r34.2r73.3r155.2r358.8r638.6r4.4r11.9r25.4r44.0r67.91.12.99.714.114.3r2.9r2.9r12.5r19.7r35.11.5r2.9r10.4r32.7r79.7r68.7r101.8r160.2r289.4r406.5r70.8r131.3r284.2r770.4r1322.4r1.11.8r5.4r10.2r289.4r40.1r1.8r5.4r10.2r28.4r40.3r33.1r66.5r70.1r111.1r156.6r270.8r13.0r72.9r161.3r354.6-r4.06.813.0r25.43.6r6.1r11.1r14.8r47.7r288.1r50.4r961.4r2 106.2r3 674.2C2009-101.11.44.36.417.719.5137.52.95.411.420.63.9.81.84.710.43.1284.472.7117.6166.2304.0446.682.114.2349.9815.31372.81.11.13.91.2.424.52.95.414.66.197.8142.2349.9815.31372.81.11.13.27.63.66.7.3156.67.27.28.3<</td> <td>r34.2 r73.3 r155.2 r358.8 r638.6 r813.8 r4.4 r11.9 r25.4 r44.0 r67.9 r71.1 1.1 2.9 9.7 14.1 14.3 r19.8 r2.9 r2.9 r12.5 r19.7 r35.1 r38.8 1.5 r2.9 r10.4 r32.7 r79.7 r11.86 r68.7 r10.8 r160.2 r289.4 r406.5 r482.7 r70.8 r131.3 r284.2 r770.4 r1322.4 r1560.0 r1.1 1.8 r5.4 r10.2 r25.8 r51.0 r29 8.7 r20.0 r47.5 133.3 r209.4 r5.8 r8.3 19.3 r33.1 r66.5 r106.5 r70.1 r111.1 r15.6 r27.8 r485.4 r47.7 r19.3 r31.0 r72.9 r161.3 r354.6 r595.0 - r4.0 6.8 13.0 r25.4 r4711.7 r288.1 r503.4 r961.4 r2106.2 r3 674.2 r4 711.7</td>	r34.2r73.3r155.2r358.8r4.4r11.9r25.4r44.01.12.99.714.1r2.9r2.9r12.5r19.71.5r2.9r10.4r32.7r68.7r101.8r160.2r289.4r70.8r131.3r284.2r70.4r1.11.8r5.4r10.2r2.98.7r20.0r47.55.8r8.319.3r33.1r70.1r111.1r156.6r270.8r19.3r31.0r72.9r161.3-r4.06.813.03.6r6.1r11.1r14.8r288.1r503.4r961.4r2106.22009-101.11.442.186.3175.1376.74.09.728.647.12.54.36.417.72.95.411.420.61.84.710.431.272.7117.6166.2304.082.1144.2349.9815.31.11.13.912.43.27.618.667.37.28.313.934.760.197.8145.5259.027.741.790.1165.12.22.53.612.42.56.810.721.6313.6542.91044.02 206.5(c)South Australian data a paragraph 46).s (r34.2r73.3r155.2r358.8r638.6r4.4r11.9r25.4r44.0r67.91.12.99.714.114.3r2.9r2.9r12.5r19.7r35.11.5r2.9r10.4r32.7r79.7r68.7r101.8r160.2r289.4r406.5r70.8r131.3r284.2r770.4r1322.4r1.11.8r5.4r10.2r289.4r40.1r1.8r5.4r10.2r28.4r40.3r33.1r66.5r70.1r111.1r156.6r270.8r13.0r72.9r161.3r354.6-r4.06.813.0r25.43.6r6.1r11.1r14.8r47.7r288.1r50.4r961.4r2 106.2r3 674.2C2009-101.11.44.36.417.719.5137.52.95.411.420.63.9.81.84.710.43.1284.472.7117.6166.2304.0446.682.114.2349.9815.31372.81.11.13.91.2.424.52.95.414.66.197.8142.2349.9815.31372.81.11.13.27.63.66.7.3156.67.27.28.3<	r34.2 r73.3 r155.2 r358.8 r638.6 r813.8 r4.4 r11.9 r25.4 r44.0 r67.9 r71.1 1.1 2.9 9.7 14.1 14.3 r19.8 r2.9 r2.9 r12.5 r19.7 r35.1 r38.8 1.5 r2.9 r10.4 r32.7 r79.7 r11.86 r68.7 r10.8 r160.2 r289.4 r406.5 r482.7 r70.8 r131.3 r284.2 r770.4 r1322.4 r1560.0 r1.1 1.8 r5.4 r10.2 r25.8 r51.0 r29 8.7 r20.0 r47.5 133.3 r209.4 r5.8 r8.3 19.3 r33.1 r66.5 r106.5 r70.1 r111.1 r15.6 r27.8 r485.4 r47.7 r19.3 r31.0 r72.9 r161.3 r354.6 r595.0 - r4.0 6.8 13.0 r25.4 r4711.7 r288.1 r503.4 r961.4 r2106.2 r3 674.2 r4 711.7

(b) Excludes Division 14, Subdivision 041 and Group 1523 of the ASOC (e) Includes offenders with an unknown principal offence. (see Appendix 3).

.

2.6

YOUTH OFFENDER RATE(a), Principal offence by age - 2008-09 to 2009-10(b)

	AGE (YEARS)	continued			
				Youth	All
rincipal offence	17	18	19	offenders	offenders(c)
	2008-0	9			
micide and related offences	10.5	r13.6	r10.9	r5.0	r4.3
s intended to cause injury	r969.1	1 061.1	r983.9	r610.2	r381.1
al assault and related offences	r78.5	r69.7	r62.5	r51.6	r33.6
ngerous or negligent acts endangering	110.0	105.1	102.0	101.0	100.0
ersons	21.3	r35.2	26.0	r17.6	r8.9
duction/harassment/other offences against					
he person	46.7	r41.8	r48.4	r30.5	r18.1
bery, extortion and related offences	r128.5	r95.0	r72.0	r66.0	r20.3
awful entry with intent	r398.4	r304.8	220.1	r292.4	r80.0
ft and related offences	r1 368.9	r1 104.6	r867.2	r918.4	r306.6
ud, deception and related offences	r134.3	r137.1	r137.8	r61.4	r52.5
it drug offences(d)	r527.3	r786.2	r865.2	r302.7	283.1
nibited/regulated weapons and explosives					
fences	r127.2	r150.4	r130.3	r78.6	r46.0
pperty damage and environmental pollution	r471.5	r447.6	r364.2	r327.0	r109.5
blic order offences(e)	r1 362.1	r1 399.1	r1 245.8	r637.9	r325.3
nces against justice(d)	r252.7	r355.9	r410.5	r127.6	r119.4
cellaneous offences	r178.6	r240.7	r227.3	r97.9	r88.8
al(f)	r 6 153.3	r 6 305.7	r 5 729.9	r 3 665.9	r 1 896.4
	2009-1	0			
nicide and related offences	10.1	11.8	9.2	4.1	4.6
intended to cause injury	988.4	989.4	935.1	612.3	371.7
ual assault and related offences	66.9	64.3	60.5	52.0	33.0
gerous or negligent acts endangering					
ersons	25.6	28.5	33.3	20.0	9.7
uction/harassment/other offences against					
e person	58.2	53.5	47.2	34.4	19.6
bery, extortion and related offences	132.2	113.1	79.2	72.8	20.4
awful entry with intent	403.9	273.2	217.8	293.9	76.4
ft and related offences	1 564.8	1 145.6	900.0	988.8	326.7
ud, deception and related offences	135.5	114.5	125.8	57.5	48.8
t drug offences(d)	597.3	792.7	850.2	323.0	285.5
hibited/regulated weapons and explosives					
ffences	130.1	127.9	118.2	76.0	43.2
perty damage and environmental pollution	433.8	407.0	360.4	304.0	102.8
lic order offences(e)	1 306.5	1 517.1	1 493.1	667.9	364.0
ences against justice(d)	203.1	301.7	339.2	108.2	116.2
cellaneous offences	228.0	318.8	277.1	130.5	98.1
tal(f)	6 360.5	6 320.1	5 913.9	3 785.0	1 939.8
	• • • • • • • • • • • •	• • • • • • • • •		• • • • • • • • •	• • • • • • • • •
revised	(d)	South Austra	lian data are ov	erstated (see l	Explanatory
Rate per 100,000 population aged 10–19 year	ars (see	Notes paragr	aph 46).		
Explanatory Notes paragraphs 22–24).	(e)	Australian Ca	pital Territory da	ata are unders	tated (see
· · · · · · · · · · · · · · · · · · ·	1502		lotes paragraph		
 Excludes Division 14, Subdivision 041 and Gro 	up 1523	Explanatory r	iotes paragraph	55).	

(f) Includes offenders with an unknown principal offence.

(c) Includes offenders with an unknown age.

of the ASOC (see Appendix 3).

ABS • RECORDED CRIME - OFFENDERS • 4519.0 • 2009-10 27

.

POLICE PROCEEDINGS — COMBINED SELECTED STATES AND TERRITORIES(a),

2.7 Principal offence by method of proceeding — 2008–09 to 2009–10(b)

	NUMBER			PROPORTION (%)			
	Court action	Non-court action	<i>Total</i> (c)	Court action	Non-court action	Total(c)	
Principal offence							
• • • • • • • • • • • • • • • • • • • •	2008-0	9					
	2000 0	, ,					
Homicide and related offences	r748	3	r751	r99.6	r0.4	100.0	
Acts intended to cause injury	r68 015	r3 876	r71 891	r94.6	r5.4	100.0	
Sexual assault and related offences	r5 372	425	r5 797	r92.7	r7.3	100.0	
Dangerous or negligent acts endangering persons	r1 695	r262	r1 957	r86.6	r13.4	100.0	
Abduction/harassment/other offences against the person	r2 418	r193	r2 611	r92.6	r7.4	100.0	
Robbery, extortion and related offences	r3 763	r122	r3 885	r96.9	r3.1	100.0	
Unlawful entry with intent	r17 974	r3 222	r21 196	r84.8	r15.2	100.0	
Theft and related offences	r49 802	r37 154	r86 956	r57.3	r42.7	100.0	
Fraud, deception and related offences	r10 093	r883	r10 976	r92.0	r8.0	100.0	
Illicit drug offences(d)	r35 600	r26 458	r62 058	r57.4	r42.6	100.	
Prohibited/regulated weapons and explosives offences	r8 836	r917	r9 753	r90.6	r9.4	100.	
Property damage and environmental pollution	r20 860	r8 354	r29 214	r71.4	r28.6	100.	
Public order offences(e)	r49 620	r38 870	r88 490	r56.1	r43.9	100.	
Offences against justice(d)	r30 874	r7 205	r38 079	r81.1	r18.9	100.	
Miscellaneous offences	r2 086	r19 774	r21 860	r9.5	r90.5	100.0	
Total (f)	r 312 184	r 148 260	r 460 444	r 67.8	r 32.2	100.0	
	2009-1	0					
Homicide and related offences	776	3	779	99.6	0.4	100.0	
Acts intended to cause injury	68 080	3 959	72 039	94.5	5.5	100.	
Sexual assault and related offences	5 386	424	5 810	92.7	7.3	100.	
Dangerous or negligent acts endangering persons	1 787	335	2 122	84.2	15.8	100.	
Abduction/harassment/other offences against the person	2 710	302	3 012	90.0	10.0	100.	
Robbery, extortion and related offences	3 845	105	3 950	97.3	2.7	100.	
Unlawful entry with intent	17 641	3 497	21 138	83.5	16.5	100.	
Theft and related offences	52 351	41 396	93 747	55.8	44.2	100.	
Fraud, deception and related offences	9 719	725	10 444	93.1	6.9	100.	
Illicit drug offences(d)	35 714	27 844	63 558	56.2	43.8	100.	
Prohibited/regulated weapons and explosives offences	8 413	978	9 391	89.6	10.4	100.	
Property damage and environmental pollution	19 866	8 485	28 351	70.1	29.9	100.	
Public order offences(e)	49 412	52 117	101 529	48.7	51.3	100.	
Offences against justice(d)	32 002	6 653	38 655	82.8	17.2	100.	
Miscellaneous offences	2 416	23 690	26 106	9.3	90.7	100.0	
Total (f)	314 925	171 117	486 042	64.8	35.2	100.	
r revised	(0	d) South Aus	stralian data are o	overstated (se	ee Explanatory	Notes	
(a) Excludes Western Australia (see Explanatory Notes paragraph	h 44).	paragraph	46).		-		
(b) Excludes Division 14, Subdivision 041 and Group 1523 of th			Capital Territory	data are und	erstated (see E	xplanatory	
ASOC (see Appendix 3).		Notes par	agraph 53).				
			ee 1 1.1				

(c) Includes offenders with an unknown method of proceeding.

Notes paragraph 53). (f) Includes offenders with an unknown principal offence.

.

CHAPTER 3

SUMMARY, STATES AND TERRITORIES

INTRODUCTION

This chapter presents information for each state and territory about the characteristics of persons aged 10 years and over who allegedly committed an offence and were proceeded against by police during the period 1 July 2009 to 30 June 2010. Characteristics of the offender include sex and age, as well as the principal offence for which an offender has been proceeded against by police. Aboriginal and Torres Strait Islander data are presented for New South Wales, Queensland, South Australia and the Northern Territory. Indigenous status data for the other jurisdictions are not considered to be of sufficient quality for national reporting in 2009–10; refer to paragraphs 28 to 32 of the Explanatory Notes.

Caution should be exercised with data for South Australia. South Australia's data are overstated for the principal offence of illicit drugs, and to a lesser extent for public order and offences against justice. Details of offenders who received a cannabis infringement notice or a general infringement notice are not able to be linked to details for any other offences, resulting in some offenders being counted more than once. For further information refer to paragraph 45 of the Explanatory Notes. Victorian data were previously underestimated for the principal offences of public order, property damage and offences against justice. Most proceedings involving the issuing of penalty/infringement notices in Victoria were not included in this collection as data was not available, however this has been made available for this year's collection, as well as revised data for 2008–09. For further information, refer to paragraph 37 in the Explanatory Notes.

Police proceedings data are not published for Western Australia due to data quality concerns (refer to Explanatory Notes paragraph 44).

Certain offences are excluded from the Recorded Crime – Offenders collection. For further information about the scope and counting methodology of the collection refer to paragraphs 3–6 and 8–17 of the Explanatory Notes.

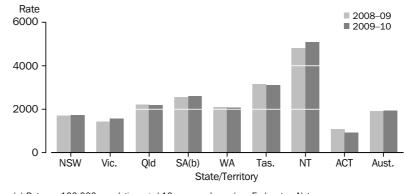
OFFENDERS

For the 2009–10 reference period, New South Wales accounted for 29% (108,770) of the Australian offender population aged 10 years and over, followed by Queensland (23% or 85,192) and Victoria (20% or 76,123). The Australian Capital Territory recorded the lowest number of offenders (1% or 2900) and was the only jurisdiction to record a significant decrease in offenders from 2008-09 (down 13%).

The Northern Territory had the highest offender rate in 2009–10 with 5,090 offenders per 100,000 persons aged 10 years and over, and recorded the largest increase in the offender rate from 2008–09 (an increase of 289 offenders per 100,000 persons aged 10 years and over). The lowest offender rate was recorded in the Australian Capital Territory with a rate of 933 offenders per 100,000 persons aged 10 years and over.

OFFENDERS continued

OFFENDER RATE(a), States and territories

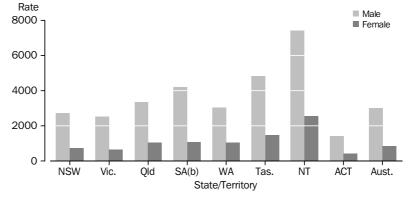


(a) Rate per 100,000 population aged 10 years and over (see Explanatory Notes paragraphs 22–24).
(b) Data may be overstated (see Explanatory Notes paragraph 46).

Nationally, there were more than three times as many male offenders (77%) as female offenders (22%), and this distribution was similar across the states and territories, ranging from 79% of offenders who were male in Victoria and South Australia to 75% who were male in Western Australia.

Between 2008–09 and 2009–10, Victoria reported the largest proportional increase in the number of offenders, both male and female (14% and 11% increase respectively). The Australian Capital Territory reported decreases in both the number of male offenders from 2008–09 (10%) and female offenders (21%). Tasmania was the only other jurisdiction to report a decrease, with male offenders falling by 3%. The proportional increases in the number of female offenders were greater than the increases in male offenders in all other states and territories except Victoria and Northern Territory.

The offender rates of males were much higher than those for females across all states and territories. The Northern Territory had the highest male offender rate at 7,424 male offenders per 100,000 males aged 10 years and over, and also had the highest female offender rate at 2,562 offenders per 100,000 females aged 10 years and over.



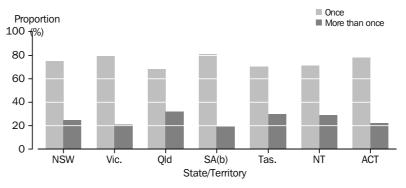
OFFENDER RATE(a), Sex by states and territories

(a) Rate per 100,000 population aged 10 years and over (see Explanatory Notes paragraphs 22–24).(b) Data may be overstated (see Explanatory Notes paragraph 46).

Repeat Offenders

Data on the number of proceedings that police initiated against offenders during the reference period are not available for Western Australia. Excluding Western Australia, the majority of offenders were proceeded against by police only once during 2009–10 in all states and territories. The highest proportion of the offender population who were proceeded against by police on two or more separate occasions during 2009–10 was in Queensland (32%). The jurisdiction with the lowest proportion of repeat offenders was South Australia (19%).

OFFENDERS, Number of times proceeded against by police—selected states and territories(a) $% \left({{{\rm{D}}_{{\rm{s}}}}_{{\rm{s}}}} \right)$

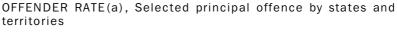


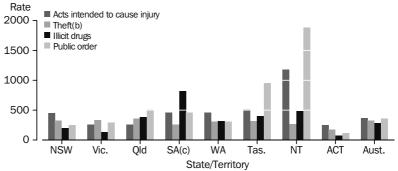
(a) Excludes Western Australia.

(b) Proportion proceeded against once is overstated and more than once understated (see Explanatory Notes paragraph 46).

PRINCIPAL OFFENCE

The principal offence that is most predominant varies in each jurisdiction, as does the offender rates associated with them. The predominant principal offences that offenders were proceeded against in 2009–10, as measured by the offender rates per 100,000 persons aged 10 years and over, were acts intended to cause injury in Western Australia (462), New South Wales (451) and the Australian Capital Territory (250); public order offences in the Northern Territory (1,891), Tasmania (966) and Queensland (513); and theft in Victoria (341).





(a) Rate per 100,000 population aged 10 years and over (see Explanatory Notes paragraphs 22–24).

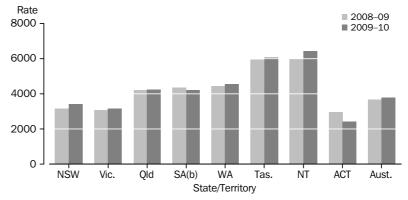
(b) Includes related offences

(c) Illicit drugs data are overstated (see Explanatory Notes paragraph 46).

YOUTH OFFENDERS

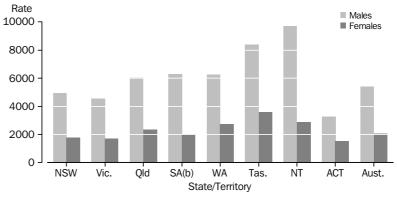
Sex

In 2009-10, Tasmania and the Northern Territory continued to have the highest youth offender rates in Australia. Tasmania's youth offender rate increased slightly from 2008-09 to 6,054 offenders per 100,000 persons aged 10 to 19 years in 2009-10, whilst the youth offender rate in the Northern Territory increased to 6,447 offenders per 100,000 persons aged 10 to 19 years in 2009-10. Youth offender rates remained fairly constant in Queensland, fell in South Australia and the Australian Capital Territory, and increased in the remaining states and territories.



YOUTH OFFENDER RATE(a), States and territories

Tasmania reported the highest female youth offender rate at 3,574 female offenders per 100,000 females aged 10 to 19 years, followed by the Northern Territory with a rate of 2,881 female offenders per 100,000 females aged 10 to 19 years. The lowest youth offender rates for both males and females were reported in Victoria and the Australian Capital Territory. For all states and territories, the male youth offender rate was consistently greater than the rate for females.



YOUTH OFFENDER RATE(a), Sex by states and territories

(a) Rate per 100,000 population aged 10 to 19 years (see Explanatory Notes paragraphs 22–24).(b) Data are overstated (see Explanatory Notes paragraph 46).

Principal Offence

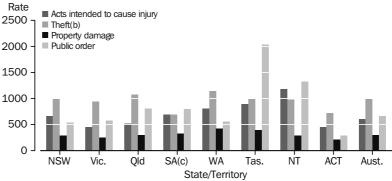
Consistent with the overall offender population, the principal offence that is most predominant for youth offenders varies in each jurisdiction, as does the associated offender rates. The predominant principal offences that offenders aged 10 to 19 years were proceeded against in 2009–10, as measured by the offender rates per 100,000 persons aged 10 to 19 years, were public order offences in Tasmania (2,038), the

⁽a) Rate per 100,000 population aged 10 to 19 years (see Explanatory Notes paragraphs 22–24).
(b) Data are overstated (see Explanatory Notes paragraph 46).

Principal Offence continued

Northern Territory (1,326) and South Australia (799). Theft was the predominant principal offence in Western Australia (1,138), Queensland (1,077), New South Wales (991), Victoria (949) and the Australian Capital Territory (724).

YOUTH OFFENDER RATE(a), Selected principal offence by states and territories



⁽a) Rate per 100,000 population aged 10 to 19 years (see Explanatory Notes paragraphs 22–24).
(b) Includes related offences.
(c) Data are overstated (see Explanatory Notes paragraph 46).

ABORIGINAL AND TORRES STRAIT ISLANDER OFFENDERS This publication presents data on Aboriginal and Torres Strait Islander offenders only for New South Wales, Queensland, South Australia and the Northern Territory. Based on an ABS assessment, Aboriginal and Torres Strait Islander data for offenders for other jurisdictions are not of sufficient quality for national reporting in 2009–10.

As at 31 December 2009, the proportion of persons aged 10 years and over who were Aboriginal and Torres Strait Islander were as follows:

- Northern Territory 27%;
- Queensland 3%;
- New South Wales 2%; and
- South Australia 2%.

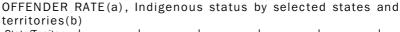
As the Aboriginal and Torres Strait Islander status of an offender is based on self-identification by the individual who comes into contact with police, Aboriginal and Torres Strait Islander identification is difficult to ascertain where police proceed by way of a summons or penalty/infringement notice which usually do not provide an opportunity for police to ask individuals to self-identify. As a result, all offenders who were proceeded against by police through the issuing of a penalty/infringement notice have been excluded from the Aboriginal and Torres Strait Islander status data in Tables 3.7, 3.8 and 3.9 in this publication (see Explanatory Notes, paragraphs 30–32 for details of the impact of this approach on the number of records where Aboriginal and Torres Strait Islander status is unknown).

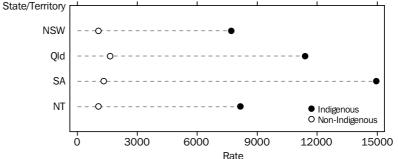
Although offenders who have been proceeded against by police through the issuing of a penalty/infringement notice have been excluded from the Aboriginal and Torres Strait Islander status data in this publication, there still remain a number of offenders whose Aboriginal and Torres Strait Islander status remains unknown in the published data: New South Wales (5%); Queensland (10%); South Australia (11%) and Northern Territory (5%).

ABORIGINAL AND TORRES STRAIT ISLANDER OFFENDERS continued

Excluding offenders who were proceeded against by a penalty notice, persons who identified as being Aboriginal and Torres Strait Islander accounted for 71% of offenders in the Northern Territory, 16% in Queensland, 12% in New South Wales and 14% in South Australia.

South Australia's Aboriginal and Torres Strait Islander offender rate of 14,950 Aboriginal and Torres Strait Islander offenders per 100,000 Aboriginal and Torres Strait Islander persons aged 10 years and over was the highest of the selected states and territory. The Aboriginal and Torres Strait Islander offender rate in South Australia was 11 times the non-Indigenous offender rate, the highest ratio for any of the four states and territory. The next highest ratio of Aboriginal and Torres Strait Islander to non-Indigenous offender rates was in the Northern Territory at just under 8 times higher. In New South Wales it was slightly more than 7 times higher, and in Queensland it was 7 times the rate of non-Indigenous offenders.





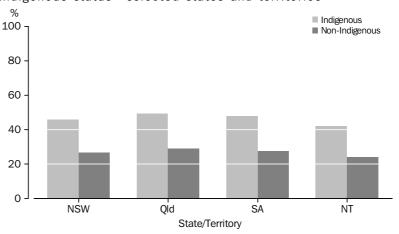
(a) Rate per 100,000 population aged 10 years and over (see Explanatory Notes paragraphs 22–24).
(b) Offenders exclude all persons proceeded against via a penalty notice (see Explanatory Notes

(b) Offenders exclude all persons proceeded against via a penalty notice (see Explanatory Notes paragraphs 29–32).

The extent to which Aboriginal and Torres Strait Islander offender rates are higher than non-Indigenous offender rates varies noticeably across principal offences and by jurisdiction. The offender rates for unlawful entry with intent shows the greatest discrepancy between the Aboriginal and Torres Strait Islander and non-Indigenous populations, with the rates 17 to 22 times higher for the Aboriginal and Torres Strait Islander population across the four jurisdictions, followed by acts intending to cause injury (between 10 and 16 times higher).

Repeat Offenders

Aboriginal and Torres Strait Islander offenders consistently had higher proportions than non-Indigenous offenders who were proceeded against by police on two or more occasions during 2009-10. Proportions across the four states and territory were similar for both the Aboriginal and Torres Strait Islander and non-Indigenous offender populations. The Northern Territory reported the lowest proportions of repeat offenders: 42% of Aboriginal and Torres Strait Islander and 24% of non-Indigenous offenders. Repeat Offenders continued



OFFENDERS, Proportion proceeded against more than once by Indigenous status—selected states and territories

POLICE PROCEEDINGS -COURT ACTIONS

An offender may be proceeded against more than once by police during the reference period. Police proceedings represent a count for each separate occasion on which police initiate a legal action against an offender. Depending on the type of offence committed, police will either initiate a court or non-court action. Court actions largely comprise the laying of charges against an alleged offender that must be answered in court. Offenders may be taken into custody, granted bail or issued with a summons for these charges pending an appearance in court. It should be noted that not all court proceedings initiated by police will proceed to a criminal court. The proceeding may be withdrawn or changed from a court to a non-court action at a later stage.

Excluding Western Australia, police initiated 314,925 court actions against offenders during 2009-10, a 1% (2,740) increase from 2008-09. Acts intended to cause injury comprised the largest proportion of court proceedings for all jurisdictions except for Queensland. In New South Wales proceedings relating to acts intending to cause injury made up 36% of the total, as opposed to Victoria (25%), South Australia (23%), Tasmania (21%), Northern Territory (33%) and the Australian Capital Territory (30%). Public order offences was the most prevalent for Queensland court proceedings (28%).

rincipal offence	NSW	Vic.	Qld	SA	WA	Tas.	NT	ACT	Aust
			-						
		NUMB							
omicide and related offences	337	143	156	71	115	18	37	9	88
cts intended to cause injury	28 348	12 406	10 149	6 567	9 136	2 267	2 266	777	71 910
exual assault and related offences	1 477	1 328	1748	654	860	88	168	55	6 378
angerous or negligent acts endangering persons oduction/harassment(b)	173 917	732 758	676 41	100 272	65 1 601	60 17	57 154	7 27	1 87 3 78
obbery, extortion and related offences	1 389	478	752	272	826	104	38	70	3 95
nlawful entry with intent	3 004	2 966	4 248	1 326	2 226	447	404	164	14 78
eft and related offences	20 591	16 427	13 800	3 804	6 109	1 410	509	554	63 20
aud, deception and related offences	2 746	2 187	1 901	559	1 617	305	58	75	9 44
cit drug offences(c)	12 605	6 624	15 041	11 793	6 261	1 758	933	225	55 24
ohibited/regulated weapons and explosives	1 109	2 478	1 813	1 404	996	191	229	139	8 35
operty damage and environmental pollution	6 610	3 952	4 335	1 600	2 413	545	239	196	19 89
Iblic order offences(d)	15 527	14 057	19 851	6 706	6 038	4 259	3 624	358	70 42
fences against justice(c)	6 675	2 087	7 246	2 286	2 583	983	398	226	22 48
iscellaneous offences	7 262	9 496	428	369	35	1 298	82	5	18 97
tal(e)	108 770	76 123	85 192	37 806	40 965	13 750	9 753	2 900	375 25
		OPORTI	ON (%)	• • • • • • •		• • • • • •			• • • • • •
micide and related offences	0.3	0.2	0.2	0.2	0.3	0.1	0.4	0.3	0.1
ts intended to cause injury	26.1	16.3	11.9	17.4	22.3	16.5	23.2	26.8	19.
exual assault and related offences	1.4	1.7	2.1	1.7	2.1	0.6	1.7	1.9	1.
angerous or negligent acts endangering persons	0.2	1.0	0.8	0.3	0.2	0.4	0.6	0.2	0.
duction/harassment(b)	0.8	1.0	_	0.7	3.9	0.1	1.6	0.9	1.
obbery, extortion and related offences	1.3	0.6	0.9	0.8	2.0	0.8	0.4	2.4	1.
nlawful entry with intent	2.8	3.9	5.0	3.5	5.4	3.3	4.1	5.7	3.
eft and related offences	18.9	21.6	16.2	10.1	14.9	10.3	5.2	19.1	16.
aud, deception and related offences	2.5	2.9	2.2	1.5	3.9	2.2	0.6	2.6	2.
cit drug offences(c)	11.6	8.7	17.7	31.2	15.3	12.8	9.6	7.8	14.
ohibited/regulated weapons and explosives	1.0	3.3	2.1	3.7	2.4	1.4	2.3	4.8	2.2
operty damage and environmental pollution	6.1	5.2	5.1	4.2	5.9	4.0	2.5	6.8	5.3
ublic order offences(d)	14.3 6.1	18.5 2.7	23.3 8.5	17.7 6.0	14.7 6.3	31.0 7.1	37.2 4.1	12.3	18.
fences against justice(c) iscellaneous offences	6.1 6.7	2.7 12.5	8.5 0.5	6.0 1.0	0.3	7.1 9.4	4.1 0.8	7.8 0.2	6.0 5.:
	100.0	100.0	100.0	100.0	100.0	9.4 100.0	100.0	100.0	5 100.0
scai(⊂)	100.0	100.0	100.0	100.0	100.0	100.0	100.0	100.0	100.
	OFI	ENDER	RATE (f)					
micide and related offences	5.4	3.0	4.0	4.9	5.8	4.1	19.3	2.9	4.0
ts intended to cause injury	450.8	257.4	262.0	455.2	462.1	514.0	1 182.7	250.1	371.
xual assault and related offences	23.5	27.6	45.1	45.3	43.5	20.0	87.7	17.7	33.
angerous or negligent acts endangering persons	2.8	15.2	17.5	6.9	3.3	13.6	29.7	2.3	9.
duction/harassment(b)	14.6	15.7	1.1	18.9	81.0	3.9	80.4	8.7	19.
bbery, extortion and related offences lawful entry with intent	22.1 47.8	9.9 61.5	19.4 109.7	20.4 91.9	41.8 112.6	23.6 101.3	19.8 210.9	22.5 52.8	20.4 76.4
eft and related offences	47.8 327.4	61.5 340.8	109.7 356.3	91.9 263.7	309.0	101.3 319.7	210.9 265.7	52.8 178.3	76. 326.
aud, deception and related offences	43.7	45.4	49.1	38.7	309.0 81.8	69.1	30.3	24.1	320. 48.8
cit drug offences(c)	200.4	43.4 137.4	49.1 388.3	817.4	316.7	398.6	486.9	72.4	285.
bhibited/regulated weapons and explosives	200.4 17.6	51.4	46.8	97.3	50.4	43.3	480.9 119.5	44.7	43.
operty damage and environmental pollution	105.1	82.0	111.9	110.9	122.1	123.6	124.7	63.1	102.8
blic order offences(d)	246.9	291.6	512.5	464.8	305.4	965.6	1 891.4	115.2	364.
fences against justice(c)	106.1	43.3	187.1	158.5	130.7	222.9	207.7	72.7	116.
scellaneous offences	115.5	197.0	11.0	25.6	1.8	294.3	42.8	1.6	98.
tal(e)	1 729 6	1 579.3	2 199.4	2 620.5	2 072.1	3 117.3	5 090.2	933.4	1 939.

(a) Excludes Division 14, Subdivision 041 and Group 1523 of the ASOC

(see Appendix 3).

(b) Includes related offences.

.

(c) South Australian and Australian data are overstated (see Explanatory Notes paragraph 46).

Explanatory Notes paragraph 53). (e) Includes offenders with an unknown principal offence.

(f) Rate per 100,000 population aged 10 years and over (see Explanatory Notes paragraphs 22–24).

.

3.2	OFFENDER	S, Sex	by states	and	territories	- 2008	-09 to	2009-	10
	NSW	Vic.	Qld	SA(a) WA	Tas.	NT	ACT(b)	Aust.(a)(b)
• • • • • • • •	• • • • • • • • • • • •		• • • • • • • • • •		• • • • • • • • • • •	•••••			
				NUN	MBER				
Males									
2008–09 2009–10		r52 767 60 001	64 197 64 972	28 734 29 76		r10 727 10 443	r6 729 7 388	r2 451 2 203	r278 315 290 442
Females	0 00 140	00 001	04 512	2010	00 020	10 440	1 000	2 200	230 442
2008-09	9 r21 813	r14 368	19 546	7 52:	1 r9 785	r3 066	r2 179	r879	r79 157
2009-10	0 23 496	15 916	20 180	7 888		3 307	2 359	697	84 072
Persons(c)									
2008-09		r67 213	83 806	36 36		r13 793	r8 923	r3 330	r358 136
2009-10	0 108 770	76 123	85 192	37 806	6 40 965	13 750	9 753	2 900	375 259
•••••	• • • • • • • • • • • •	•••••			•••••	••••	• • • • • • • •	• • • • • • • •	
			OF	FENDE	ER RATE(d)				
Males									
2008-09		r2 278.5	3 423.0	4 110.6		r5 012.9	r6 966.3	r1 628.0	r2 975.5
2009-10	0 2 744.5	2 521.1	3 371.4	4 194.3	3 3 051.4	4 828.7	7 424.3	1 433.5	3 029.0
Females									
2008–09 2009–10		r603.3 652.2	1 032.5 1 036.8	1 040.2 1 076.2		r1 377.7 1 471.0	r2 441.1 2 561.6	r570.7 443.9	r830.5 861.7
	0 131.4	002.2	1 030.0	1070.	1 1047.5	1471.0	2 301.0	445.5	801.7
Persons(c) 2008-09	9 r1 695.9	r1 430.8	2 223.8	2 557.3	3 r2 105.3	r3 159.7	r4 801.0	r1 093.3	r1 896.4
2009–10		1 579.3	2 199.4	2 620.		3 117.3	5 090.2	933.4	1 939.8
r revised					(c) Includes	offenders with a	an unknown	sex.	
	ustralian and Austr	- 11			. ,	100 000 manual			

(a) South Australian and Australian data are overstated (see Explanatory Notes paragraph 46).

(d) Rate per 100,000 population aged 10 years and over (see Explanatory Notes paragraphs 22–24).

(b) Australian Capital Territory and Australian data are understated (see Explanatory Notes paragraph 53).

Age group (years) 10–14 15–19 20–24 25–29 30–34 35–39 40–44 45–49 50–54 55–59 60–64 65 years and over Total (c) Mean age Median age	NSW 5 656 26 057 19 667 14 506 11 155 10 305 7 802 5 681 3 533 2 074 1 177 1 156 108 770	Vic. 4 120 18 156 14 862 10 206 7 457 6 669 4 956 3 524 2 167 1 325 839	Qld. 5 629 20 206 17 748 12 263 8 662 7 366 5 152 3 641 2 115	SA(a) NUMBEF 1 432 7 356 7 230 5 527 4 224 3 936 3 285	WA 4 085 9 882 7 375 5 437 4 063 3 590	Tas. 679 3 447 2 832 1 902	NT 500 1 673 1 697 1 420	ACT(b) 218 881 554	Aust. (a) (b)
15–19 20–24 25–29 30–34 35–39 40–44 45–49 50–54 55–59 60–64 65 years and over Total (c) Mean age	26 057 19 667 14 506 11 155 10 305 7 802 5 681 3 533 2 074 1 177 1 156	18 156 14 862 10 206 7 457 6 669 4 956 3 524 2 167 1 325 839	20 206 17 748 12 263 8 662 7 366 5 152 3 641 2 115	1 432 7 356 7 230 5 527 4 224 3 936 3 285	4 085 9 882 7 375 5 437 4 063	3 447 2 832 1 902	1 673 1 697	881	22 319
15–19 20–24 25–29 30–34 35–39 40–44 45–49 50–54 55–59 60–64 65 years and over Total (c) Mean age	26 057 19 667 14 506 11 155 10 305 7 802 5 681 3 533 2 074 1 177 1 156	18 156 14 862 10 206 7 457 6 669 4 956 3 524 2 167 1 325 839	20 206 17 748 12 263 8 662 7 366 5 152 3 641 2 115	1 432 7 356 7 230 5 527 4 224 3 936 3 285	4 085 9 882 7 375 5 437 4 063	3 447 2 832 1 902	1 673 1 697	881	22 319
15–19 20–24 25–29 30–34 35–39 40–44 45–49 50–54 55–59 60–64 65 years and over Total (c) Mean age	26 057 19 667 14 506 11 155 10 305 7 802 5 681 3 533 2 074 1 177 1 156	18 156 14 862 10 206 7 457 6 669 4 956 3 524 2 167 1 325 839	20 206 17 748 12 263 8 662 7 366 5 152 3 641 2 115	7 356 7 230 5 527 4 224 3 936 3 285	9 882 7 375 5 437 4 063	3 447 2 832 1 902	1 673 1 697	881	22 319
20–24 25–29 30–34 35–39 40–44 45–49 50–54 55–59 60–64 65 years and over Total (c) Mean age	19 667 14 506 11 155 10 305 7 802 5 681 3 533 2 074 1 177 1 156	14 862 10 206 7 457 6 669 4 956 3 524 2 167 1 325 839	17 748 12 263 8 662 7 366 5 152 3 641 2 115	7 230 5 527 4 224 3 936 3 285	7 375 5 437 4 063	2 832 1 902	1 697		
25–29 30–34 35–39 40–44 45–49 50–54 55–59 50–64 55 years and over Fotal (c) Mean age	14 506 11 155 10 305 7 802 5 681 3 533 2 074 1 177 1 156	10 206 7 457 6 669 4 956 3 524 2 167 1 325 839	12 263 8 662 7 366 5 152 3 641 2 115	5 527 4 224 3 936 3 285	5 437 4 063	1 902		554	87 658
0-34 35-39 40-44 45-49 40-54 45-59 50-64 55 years and over fotal (c) Mean age	11 155 10 305 7 802 5 681 3 533 2 074 1 177 1 156	7 457 6 669 4 956 3 524 2 167 1 325 839	8 662 7 366 5 152 3 641 2 115	4 224 3 936 3 285	4 063		1 400		71 965
85–39 40–44 45–49 50–54 55–59 50–64 55 years and over Total (c) Mean age	10 305 7 802 5 681 3 533 2 074 1 177 1 156	6 669 4 956 3 524 2 167 1 325 839	7 366 5 152 3 641 2 115	3 936 3 285			1 429	348	51 618
40–44 45–49 50–54 55–59 50–64 55 years and over Total (c) Mean age	7 802 5 681 3 533 2 074 1 177 1 156	4 956 3 524 2 167 1 325 839	5 152 3 641 2 115	3 285	2 500	1 249	1 152	258	38 220
45–49 50–54 55–59 50–64 55 years and over Total (c) Mean age	5 681 3 533 2 074 1 177 1 156	3 524 2 167 1 325 839	3 641 2 115		3 590	1 131	1 095	224	34 316
50–54 55–59 50–64 55 years and over 'otal (c) <i>N</i> ean age	3 533 2 074 1 177 1 156	2 167 1 325 839	2 115		2 659	852	913	158	25 777
55–59 50–64 55 years and over f otal (c) Mean age	2 074 1 177 1 156	1 325 839		2 188	1 737	652	610	110	18 143
60–64 65 years and over otal (c) ⁄lean age	1 177 1 156	839	4 4 0 -	1 248	981	391	349	81	10 865
55 years and over T otal (c) Mean age	1 156		1 105	600	570	250	181	26	6 131
fotal (c) Mean age			651	389	305	171	84	27	3 643
Mean age	108 770	944	654	328	271	189	49	14	3 605
		76 123	85 192	37 806	40 965	13 750	9 753	2 900	375 259
Aedian age	28.7	28.3	27.4	29.7	26.9	28.2	30.0	26.1	28.2
	25.0	25.0	24.0	27.0	24.0	24.0	28.0	22.0	25.0
		• • • • • • • • •	PR	OPORTION	N (%)	• • • • • • • • •			
10 11	F 0	F 4	6.6	2.0	40.0	4.0	F 4	7 5	5.0
LO-14	5.2	5.4	6.6	3.8	10.0	4.9	5.1	7.5	5.9
5-19	24.0	23.9	23.7	19.5	24.1	25.1	17.2	30.4	23.4
0-24	18.1	19.5	20.8	19.1	18.0	20.6	17.4	19.1	19.2
25-29	13.3	13.4	14.4	14.6	13.3	13.8	14.7	12.0	13.8
0-34	10.3	9.8	10.2	11.2	9.9	9.1	11.8	8.9	10.2
35–39 10–44	9.5 7.2	8.8 6.5	8.6	10.4 8.7	8.8	8.2 6.2	11.2 9.4	7.7 5.4	9.1
10–44 15–49	5.2		6.0	5.8	6.5				6.9
50–54	3.2	4.6 2.8	4.3 2.5	3.3	4.2 2.4	4.7 2.8	6.3 3.6	3.8 2.8	4.8 2.9
55–59	3.2 1.9	2.8 1.7	2.5	3.3 1.6		2.8 1.8	3.0 1.9	2.8 0.9	
60–64	1.9	1.1	0.8	1.0	1.4 0.7	1.8	0.9	0.9	1.6 1.0
65 years and over	1.1	1.2	0.8	0.9	0.7	1.4	0.5	0.5	1.0
otal(c)	100.0	100.0	100.0	100.0	100.0	100.0	100.0	100.0	100.0
		• • • • • • • • •				•••••		• • • • • • • •	
			OFF	ENDER R	AIE(d)				
.0–14	1 254.4	1 225.7	1 894.2	1 425.5	2 749.5	2 037.0	2 979.4	1 032.2	1 589.1
15–19	5 406.9	4 958.5	6 468.3	6 810.4	6 306.0	9 900.3	9 885.4	3 640.2	5 139.7
20–24	3 785.1	3 545.8	5 441.7	6 289.3	4 314.1	8 954.1	9 106.5	1 812.8	4 410.7
25–29	2 727.1	2 462.1	3 744.1	5 039.3	3 187.4	6 551.6	6 895.7	1 112.7	3 156.6
80–34	2 238.2	1 930.1	2 879.4	4 171.7	2 584.1	4 408.9	6 142.7	939.4	2 516.8
5–39	1 972.6	1 635.6	2 240.7	3 543.9	2 136.4	3 422.4	5 866.6	817.0	2 122.0
10–44	1 599.5	1 275.2	1 654.8	2 900.2	1 618.4	2 525.0	5 433.9	633.1	1 672.9
15–49	1 115.7	913.8	1 147.4	1 852.4	1 057.5	1 751.0	3 780.8	439.5	1 153.4
50–54	749.8	607.6	729.1	1 111.0	648.5	1 080.2	2 411.2	347.9	746.5
55–59	488.0	413.9	418.6	577.0	421.7	734.1	1 470.5	124.3	466.0
60–64	303.7	289.1	270.2	405.9	259.0	540.4	930.9	150.8	305.9
65 years and over		126.1	117.4	129.3	99.6	242.2	395.9	38.3	121.7
Total(c)	115.3								
	115.3 1 729.6	1 579.3	2 199.4	2 620.5	2 072.1	3 117.3	5 090.2	933.4	1 939.8

.

(a) South Australian and Australian data are overstated (see
Explanatory Notes paragraph 46).
(d) Rate per 100,000 population (see Explanatory Notes paragraphs 22–24).

(b) Australian Capital Territory and Australian data are understated (see Explanatory Notes paragraph 53).

3.4

OFFENDERS, Number of times proceeded against by police by selected states and territories(a)-2008-09 to 2009-10

	· · /						
	NSW	Vic.	Qld	SA(b)	Tas.	NT	ACT(c
			NUMBEI	7			
2008–09							
1	r77 288	r53 171	58 157	28 745	r9 786	r6 153	r2 59
2	r15 238	r8 058	14 252	3 973	r1 878	r1 591	r42
3	r5 761	r2 850	5 492	1 669	r783	r633	r16
4	r2 688	r1 361	2 636	797 1 183	r404	r297	r6
5 and over	r3 359	r1 773	3 269	1 183	r942	r249	r8
Total	r 104 334	r 67 213	83 806	36 367	r 13 793	r 8 923	r 3 33
Mean	r1.5	r1.4	1.6	1.5	r1.8	r1.6	r1.
009–10							
1	81 571	60 440	58 115	30 594	9 682	6 940	2 26
2	15 451	9 230	14 779	3 805	1 901	1 659	
3	5 682	3 132 1 429	5 811	1 574	823	626	13
4					423	292	6
5 and over	3 431	1 892	3 741	1 105	921	236	6
Total	108 770	76 123	85 192	37 806	13 750	9 753	2 90
Mean	1.5	1.4	1.7	1.4	1.8	1.5	1.
		PRO	PORTION	N (%)			
008–09							
1	r74.1	r79.1	69.4	79.0	r70.9	r69.0	r77.
2	r14.6	r12.0	17.0	10.9	r13.6	r17.8	r12.
3	r5.5	r4.2					
4	r2.6	r2.0			r2.9		
5 and over	r3.2	r2.6	3.9	3.3	r6.8	r2.8	r2.
Total	100.0	100.0	100.0	100.0	100.0	100.0	100.
009–10							
1	75.0	79.4	68.2	80.9	70.4	71.2	77.
2	14.2	12.1	17.3	10.1	13.8	17.0	13.
3	5.2	4.1	6.8	4.2	6.0	6.4	4.
4	2.4	1.9	3.2	1.9	3.1	3.0	2.
4		0.5	4 4	20	6.7		2
5 and over	3.2	2.5	4.4	2.5	0.1	2.4	۷.

r revised

(a) Excludes Western Australia (see Explanatory Notes paragraph 44).

(b) South Australian data are overstated (see Explanatory Notes paragraph 46).

(c) Australian Capital Territory data are understated (see Explanatory Notes paragraph 53).

.

(years)	NSW	Vic.	Qld	SA(a)	WA	Tas.	NT	ACT(b)	Aust.(a)(b)
				NUMBER					
8–09									
LO	r115	r141	176	73	r248	31	6	4	r794
11	r255	r216	358	116	r348	r63	30	9	r1 395
12	r529	r516	636	194	r580	r104	97	31	r2 687
13	r1 316	r1 135	1 548	413	r1 155	r181	150	85	r5 983
14	r2 622	r2 277	2 521	698	r1 744	r343	209	r144	r10 558
15	r3 639	r2 964	3 164	1 019	r1 907	r434	r265	196	r13 588
16 17	r4 612 r5 478	r3 584 r3 757	3 610	1 286	r1 860 r1 882	r621 r686	308 r327	235 262	r16 116
18	r5 577	r3 476	4 110 4 769	1 690 1 867	r1 928	r875	303	r197	r18 192 r18 992
19	r5 115	r3 227	4 439	1 710	r1 725	r713	r306	r183	r17 418
Youth offenders	r 29 258	r 21 293	25 331	9 066	r 13 377	r 4 051	r 2 001	r 1 346	r 105 723
All offenders(c)	r104 334	r67 213	23 331 83 806	36 367	r40 370	r13 793	r8 923	r3 330	r358 136
09–10				00000		.10100	.0 020		
10	158	104	205	48	302	31	21	3	872
11	299	234	391	105	375	49	46	10	1 509
12	714	522	724	178	573	118	69	22	2 920
13	1 489	1 183	1 624	421	1 131	186	132	61	6 227
14	2 996	2 077	2 685	680	1 704	295	232	123	10 792
15	4 181	2 937	3 129	946	2 016	451	289	148	14 097
16	5 080	3 644	3 551	1 219	2 075	597	343	212	16 721
17 18	5 824 5 676	3 855 3 922	4 359 4 631	1 574 1 768	2 048 1 870	710 885	357 332	186 187	18 913 19 271
19	5 296	3 798	4 536	1 849	1870	804	352	148	18 656
Youth offenders	31 713	22 276	25 835	8 788	13 967	4 126	2 173	1 100	109 978
All offenders(c)	108 770	76 123	25 835 85 192	37 806	40 965	13 750	2 173 9 753	2 900	375 259
			OFFE	NDER RA	TE(d)				
					()				
)8–09 10	r129.5	r214.2	304.1	370.9	r855.4	476.3	177.7	r96.1	r288.5
11	r284.9	r325.9	612.9	586.4	r1 198.4	r962.1	895.0	r213.9	r503.4
12	r587.7	r768.9	1 080.8	961.2	r1 979.2	r1 547.2	2 939.4	r734.8	r960.7
13	r1 444.4	r1 665.2	2 585.1	2 003.7	r3 885.6	r2 627.0	4 483.0	r1 979.0	r2 106.5
14	r2 844.6	r3 295.3	4 157.9	3 382.6	r5 790.2	r4 895.8	6 333.3	r3 279.4	r3 674.2
15	r3 923.9	r4 268.2	5 208.6	4 917.7	r6 333.2	r6 253.6	r8 023.0	r4 469.8	r4 711.7
16	r4 908.4	r5 115.0	5 903.1	6 073.5	r6 155.3	r8 997.4	9 285.5	r5 238.5	r5 532.8
17	r5 736.2	r5 245.4	6 694.7	7 877.0	r6 142.3	r9 786.0	r9 906.1	r5 543.8	r6 153.3
18	r5 740.3	r4 691.5	7 771.3	8 552.1	r6 161.3	r12 546.6	8 996.4	r3 855.9	r6 305.7
19 Marith affandana	r5 232.0	r4 246.7	7 297.6	7 717.7	r5 443.5	r10 651.3	r9 189.2	r3 306.8	r5 729.9
Youth offenders All offenders(c)	r 3 150.2 r1 695.9	r 3 051.9 r1 430.8	4 213.9 2 223.8	4 353.8 2 557.3	r 4 442.3 r2 105.3	r 5 940.3 r3 159.7	r 6 010.1 r4 801.0	r 2 957.4 r1 093.3	r 3 665.9 r1 896.4
9–10	11 030.3	11 70.0	2 220.0	2 001.0	12 100.0	10 100.1	14 001.0	11 030.0	11 030.4
10	176.5	156.5	350.1	243.1	1 028.9	472.3	624.4	48.0	313.6
11	334.8	352.1	664.5	529.6	1 267.6	749.4	1 361.3	238.9	542.6
12	793.4	780.8	1 221.1	894.3	1 936.5	1 794.4	2 053.0	520.7	1 043.6
13	1 646.0	1 749.2	2 718.7	2 077.3	3 791.9	2 757.6	3 981.9	1 442.8	2 206.5
14	3 270.8	3 020.3	4 419.2	3 283.1	5 638.8	4 268.6	6 896.6	2 853.8	3 765.0
15	4 501.7	4 194.4	5 087.1	4 548.1	6 584.6	6 431.8	8 733.8	3 335.6	4 851.3
16	5 415.5	5 148.4	5 750.0	5 807.5	6 753.7	8 588.7	10 322.0	4 718.5	5 710.3
17	6 091.2	5 357.2	6 996.7	7 305.6	6 618.0	10 226.1	10 628.2	3 971.0	6 360.5
18	5 782.0	5 250.2	7 358.4	8 037.5	5 907.1	12 641.1	9 776.2	3 693.5	6 320.1
19	5 219.8	4 825.9	7 100.3	8 152.9	5 716.5	11 635.3	9 951.9	2 678.7	5 913.9
Youth offenders	3 399.7	3 171.8	4 238.3	4 215.5	4 575.1	6 054.2	6 446.9	2 424.9	3 785.0
All offenders(c)	1 729.6	1 579.3	2 199.4	2 620.5	2 072.1	3 117.3	5 090.2	933.4	1 939.8

r revised

(c) Includes offenders with an unknown age.

(a) South Australian and Australian data are overstated (see Explanatory Notes paragraph 46).

(d) Rate per 100,000 population (see Explanatory Notes paragraphs 22–24).

(b) Australian Capital Territory and Australian data are understated (see Explanatory Notes paragraph 53).

3.6 YOUTH OFFENDERS(a), Principal offence by states and territories(b)

	- (-))			-				.,	
Principal offence	NSW	Vic.	Qld	SA	WA	Tas.	NT	ACT	Aust.
				•••••		• • • • • • • •		• • • • • • • •	
			NUMI	BER					
Homicide and related offences	48	11	21	16	10	7	5	_	118
Acts intended to cause injury	6 181	3 238	3 219	1 453	2 488	609	399	204	17 791
Sexual assault and related offences	214	285	582	122	235	13	48	11	1 510
Dangerous or negligent acts									
endangering persons	79	206	216	26	33	4	13	3	580
Abduction/harassment(c)	220	139	7	40	573	—	15	4	998
Robbery, extortion and related									
offences	869	233	405	129	355	57	23	44	2 115
Unlawful entry with intent	1 642	1 457	2 523	716	1 498	255	343	105	8 539
Theft and related offences	9 240	6 662	6 566	1 456	3 473	676	331	328	28 732
Fraud, deception and related offences	441	408	319	54	369	53	12	15	1 671
Illicit drug offences	1 971	1 027	2 968	(d)1 573	1 289	424	73	13 61	(d)9 386
Prohibited/regulated weapons and	1 57 1	1 027	2 300	(u)1 575	1 205	424	15	01	(u) 9 560
explosives offences	262	692	551	312	258	51	35	48	2 209
Property damage and environmental	202	002	001	012	200	01	00	10	2 200
pollution	2 716	1 801	1 834	690	1 321	276	99	96	8 833
Public order offences	5 029	4 113	4 915	1 666	1 716	1 389	447	(e)132	(e)19 407
Offences against justice	961	213	875	(d)504	328	190	35	38	(d)3 144
Miscellaneous offences	1 840	1 787	3	31	5	120	4	_	3 790
Youth offenders(f)	31 713	22 276	25 835	8 788	13 967	4 124	2 173	1 097	109 973
All offenders(f)	108 770	76 123	85 192	37 806	40 965	13 750	9 753	2 900	375 259
		01	FFFNDFF	RATE(g)					
llemiside and related offenees	E 1			-	2.2	10.2	14.0		4.4
Homicide and related offences Acts intended to cause injury	5.1 662.6	1.6 461.1	3.4 528.1	7.7 697.0	3.3 815.0	10.3 893.6	14.8 1 183.8	450.1	4.1 612.3
Sexual assault and related offences	22.9	401.1	95.5	58.5	77.0	893.0 19.1	142.4	450.1 24.3	52.0
Dangerous or negligent acts	22.5	40.0	55.5	56.5	11.0	10.1	172.7	24.0	52.0
endangering persons	8.5	29.3	35.4	12.5	10.8	5.9	38.6	6.6	20.0
Abduction/harassment	23.6	19.8	1.1	19.2	187.7		44.5	8.8	34.3
Robbery, extortion and related									
offences	93.2	33.2	66.4	61.9	116.3	83.6	68.2	97.1	72.8
Unlawful entry with intent	176.0	207.5	413.9	343.5	490.7	374.2	1 017.6	231.7	293.9
Theft and related offences	990.5	948.6	1077.2	698.4	1 137.6	991.9	982.0	723.7	988.8
Fraud, deception and related									
offences	47.3	58.1	52.3	25.9	120.9	77.8	35.6	33.1	57.5
Illicit drug offences	211.3	146.2	486.9	(d)754.5	422.2	622.1	216.6	134.6	(d)323.0
Prohibited/regulated weapons and									
explosives offences	28.1	98.5	90.4	149.7	84.5	74.8	103.8	105.9	76.0
Property damage and environmental									
pollution	291.2	256.4	300.9	331.0	432.7	405.0	293.7	211.8	304.0
Public order offences	539.1	585.6	806.3	799.2	562.1	2 038.1	1 326.2	(e)291.3	(e)667.9
Offences against justice Miscellaneous offences	103.0 197.3	30.3 254.4	143.5 0.5	(d)241.8 14.9	107.4 1.6	278.8 176.1	103.8 11.9	83.8	(d)108.2 130.4
Youth offenders(f)	3 399.7	3 171.8	4 238.3	4 215.5	4 575.1	6 051.3	6 446.9	2 420.5	3 784.9
All offenders(f)			2 199.4				5 090.2		1 939.8
	1 729.6	1 579.3		2 620.5	2 072.1	3 117.3		933.4	1 939.8
					lian Capital Te				
 nil or rounded to zero (including null Persons aged 10–19 years of age 	00115/				atony Notes n				10100 (588

(a) Persons aged 10–19 years of age.

(b) Excludes Division 14, Subdivision 041 and Group 1523 of the ASOC (see Appendix 3).

(c) Includes related offences.

Explanatory Notes paragraph 53). (f) Includes offenders with an unknown principal offence.

(g) Rate per 100,000 population aged 10 years and over (see Explanatory Notes paragraphs 22–24).

(d) South Australian and Australian data are overstated (see Explanatory Notes paragraph 46).

.

SELECTED OFFENDERS(a), Principal offence and Indigenous status by selected

	NUMBER				OFFENDE	R RATE(c)		
	NSW	Qld	SA	NT	NSW	Qld	SA	N
Principal offence								
	 I	NDIGEN	OUS(d)		• • • • • • • • •	• • • • • • • •		• • • • • •
level is a set of the second			. ,	10	40.7		20.0	20
lomicide and related offences	23	17	7	19	18.7	14.1	30.6	36.
Acts intended to cause injury	4 441	2 640	1 333	1 751	3 613.0	2 184.7	5 825.3	3 334
Sexual assault and related offences	133	252	55	97	108.2	208.5	240.4	184
Dangerous or negligent acts endangering persons	10	98	17	34	8.1	81.1	74.3	64
Abduction/harassment(e)	118	_	27	44	96.0	—	118.0	83.
Robbery, extortion and related offences	251	138	94	27	204.2	114.2	410.8	51
Inlawful entry with intent	727	1 352	285	350	591.5	1 118.8	1 245.5	666
heft and related offences	1 215	1 795	434	312	988.5	1 485.4	1 896.6	594
raud, deception and related offences	126	162	43	16	102.5	134.1	187.9	30
licit drug offences	594	1 215	85	274	483.3	1 005.4	371.5	521
rohibited/regulated weapons and explosives	60	227	179	145	48.8	187.8	782.2	276
roperty damage and environmental pollution	670	751	227	155	545.1	621.5	992.0	295
Public order offences	731	3 678	498	361	594.7	3 043.6	2 176.3	687
Offences against justice	303	1 214	127	281	246.5	1 004.6	555.0	535
Aiscellaneous offences	70	4	10	6	56.9	3.3	43.7	11
otal(f)	9 472	13 769	3 421	4 280	7 706.0	11 394.1	14 950.0	8 151
	NON	N-INDIG	FNOUS	••••••	• • • • • • • • •	• • • • • • • •		• • • • • •
le minicipa e el molete el efference					2.0	0.0		12
lomicide and related offences	219	108	63	18	3.6	2.9	4.4	
Acts intended to cause injury	22 669	6 429	5 107	354	367.7	171.3	359.7	254
Sexual assault and related offences	1 243	1 271	587	62	20.2	33.9	41.3	44
Dangerous or negligent acts endangering persons	86	502	79	20	1.4	13.4	5.6	14
bduction/harassment(e)	753	35	239	24	12.2	0.9	16.8	17
Robbery, extortion and related offences	1 111	521	196	9	18.0	13.9	13.8	6
Inlawful entry with intent	2 090	2 514	1 019	42	33.9	67.0	71.8	30
heft and related offences	9 245	10 603	3 251	171	149.9	282.6	229.0	122
raud, deception and related offences	2 319	1 544	500	37	37.6	41.1	35.2	26
licit drug offences	11 537	12 322	1 961	221	187.1	328.4	138.1	158
rohibited/regulated weapons and explosives	935	1 395	1 038	56	15.2	37.2	73.1	40
roperty damage and environmental pollution	4 142	3 134	1 273	66	67.2	83.5	89.7	47
Public order offences	4 972	13 032	2 282	121	80.6	347.3	160.7	87
Offences against justice	2 158	5 273	1 020	97	35.0	140.5	71.8	69
liscellaneous offences	1 274	374	209	43	20.7	10.0	14.7	30
lotal (f)	64 753	61 510	18 824	1 462	1 050.2	1 639.1	1 325.8	1 051

— nil or rounded to zero (including null cells)

 Excludes offenders with a penalty notice as their principal method of proceeding (see Explanatory Notes paragraphs 29–32).

(b) Excludes Division 14, Subdivision 041 and Group 1523 of the ASOC (see Appendix 3).

(c) Rate per 100,000 population aged 10 years and over (see Explanatory Notes paragraphs 22–24). (d) Rates calculated using experimental projections of the Aboriginal and Torres Strait Islander population for 2009 based on the 2006 Census of Population and Housing (see Explanatory Notes paragraph 25).

(e) Includes other offences against the person.

(f) Includes offenders with an unknown principal offence.

(g) Rates calculated using 2009 preliminary ERP based on the 2006 Census of Population and Housing, less the experimental projections of the Aboriginal and Torres Strait Islander population (see Explanatory Notes paragraph 27).

3.7

SELECTED OFFENDERS(a), Principal offence and Indigenous status by selected

	NUMBER				OFFENDE	RATE(c)		
	NSW	Qld	SA	NT	NSW	Qld	SA	Nī
Principal offence								
		NOT ST	ATED		• • • • • • • • •	• • • • • • • •	• • • • • • • •	• • • • • •
lominide and valated offenses	OF	21						
Homicide and related offences	95	31	407	-				• •
Acts intended to cause injury	1 238	1 080	127	161		• •	• •	•
Sexual assault and related offences	100	225	12	9	• •	• •	• •	•
Dangerous or negligent acts endangering persons	8	73	4	3		• •	• •	•
Abduction/harassment(d)	46 27	5 93	6 5	5 3	• •		• •	•
Robbery, extortion and related offences							• •	•
Jnlawful entry with intent	186 484	382	22	14		• •	• •	•
Theft and related offences Fraud, deception and related offences	484 211	1 358 193	54 16	23 4		• •	• •	•
, ,	471	193	2 201	4 11		• •	• •	•
llicit drug offences Prohibited/regulated weapons and explosives	471 54	1 504 191	2 201 25	5			• •	
Property damage and environmental pollution	258	446	25 32	6			• •	•
Public order offences	238	1 838	32 72	15		• •	• •	•
Offences against justice	431	725	33	13 19			• •	•
Viscellaneous offences	431	50	5	19	• •	• •	• •	•
								•
fotal(e)	3 942	8 466	2 614	306				
		тот	A L		• • • • • • • • •	• • • • • • • •	• • • • • • • •	• • • • • •
Homicide and related offences	337	156	70	37	5.4	4.0	4.9	19.3
Acts intended to cause injury	28 348	10 149	6 567	2 266	450.8	262.0	455.2	1 182.
Sexual assault and related offences	1 476	1748	654	168	23.5	45.1	45.3	87.
Dangerous or negligent acts endangering persons	104	673	100	57	1.7	17.4	6.9	29.
Abduction/harassment(d)	917	40	272	73	14.6	1.0	18.9	38.:
Robbery, extortion and related offences	1 389	752	295	39	22.1	19.4	20.4	20.4
Jnlawful entry with intent	3 003	4 248	1 326	406	47.8	109.7	91.9	211.
heft and related offences	10 944	13 756	3 739	506	174.0	355.1	259.2	264.:
raud, deception and related offences	2 656	1 899	559	57	42.2	49.0	38.7	29.
llicit drug offences	12 602	15 041	4 247	506	200.4	388.3	294.4	264.:
Prohibited/regulated weapons and explosives	1049	1 813	1 242	206	16.7	46.8	86.1	107.
Property damage and environmental pollution	5 070	4 331	1 532	227	80.6	111.8	106.2	118.
Public order offences	5 994	18 548	2 852	497	95.3	478.8	197.7	259.4
Offences against justice	2 892	7 212	1 180	397	46.0	186.2	81.8	207.
Viscellaneous offences	1 386	428	224	49	22.0	11.0	15.5	25.0

. . not applicable

— nil or rounded to zero (including null cells)

Notes paragraphs 22–24).

(c) Rate per 100,000 population aged 10 years and over (see Explanatory

(a) Excludes offenders with a penalty notice as their principal method of proceeding (see Explanatory Notes paragraphs 29–32).

(b) Excludes Division 14, Subdivision 041 and Group 1523 of the ASOC (see Appendix 3).

(d) Includes other offences against the person.

(e) Includes offenders with an unknown principal offence.

	NUMBER				OFFENDER	RATE(b)		
	NSW	Qld	SA	NT	NSW	Qld	SA	Ν
Age group (years)								
						• • • • • • • •	• • • • • • • •	
			INDI	GENOUS	5 (c)			
10–14	1 157	1 480	306	397	5 999.2	7 778.8	8 576.2	5 491.
15–19	2 423	3 123	710	960	12 516.1	16 957.2	20 141.8	13 532.
20–24	1 455	2 356	603	691	9 823.8	16 399.8	20 440.7	9 540.2
25–29	1 172	1 820	510	585	9 907.9	15 255.7	21 491.8	10 048.3
30–34	924	1 484	396	507	9 630.0	14 622.1	20 539.4	9 716.4
35–39	982	1 314	352	448	9 732.4	12 573.0	18 153.7	9 235.2
40–44	658	965	258	343	7 044.2	10 409.9	14 527.0	7 947.2
45–49	376	610	164	194	4 343.8	7 749.0	10 499.4	5 721.0
50–54	195	373	78	85	2 743.0	5 984.3	6 215.1	3 039.0
55–59	83	142	25	43	1 530.2	2 903.3	2 750.3	2 074.3
60–64	30	59	11	20	736.0	1 734.3	1 687.1	1 396.0
65 years and over	17	44	8	7	278.3	909.8	770.7	330.:
Total (d)	9 472	13 770	3 421	4 280	7 536.3	11 395.0	14 572.9	7 987.0
Mean age	26.2	27.0	27.4	27.3				
Median age	23.0	24.0	25.0	25.0				•
			NON-IN	IDIGENO) U S (e)			
10–14	3 922	3 768	994	75	908.7	1 354.7	1 025.9	785.:
15–19	14 990	14 875	3 997	309	3 240.7	5 060.1	1 294.1	3 143.4
20–24	10 368	13 116	3 058	222	2 054.0	4 206.8	2 730.2	1 948.
25–29	8 381	8 875	2 503	193	1 611.5	2 812.1	2 332.6	1 295.2
30–34	6 914	6 103	1 952	157	1 414.5	2 099.6	1 965.3	1 159.9
35–39	6 561	5 176	1 909	157	1 280.7	1 626.2	1 749.4	1 136.
40-44	4 966	3 609	1 587	122	1 038.0	1 194.7	1 423.4	977.
45-49	3 680	2 607	1 134	90	735.2	842.4	972.9	706.
50-54	2 198	1 496	727	64	473.6	527.1	654.5	548.
55–59	1 306	820	422	39	311.3	316.5	409.4	381.
60–64	735	536	275	18	191.6	225.6	288.9	237.
65 years and over	731	529	266	16	73.3	95.8	105.3	156.
Total (d)	64 752	61 510	18 824	1 462	1 050.6	1 639.1	1 326.4	1 059.
Mean age	29.1	27.4	30.0	30.3				
Median age	26.0	24.0	27.0	28.0				

SELECTED OFFENDERS(a), Age and Indigenous status by selected states and

.

.. not applicable

.

(a) Excludes offenders with a penalty notice as their principal method of proceeding (see Explanatory Notes paragraphs 29–32).

(b) Rate per 100,000 population aged 10 years and over (see Explanatory Notes paragraphs 22–24).

(c) Rates calculated using experimental projections of the Aboriginal and Torres Strait Islander population for 2009 based on the 2006 Census of Population and Housing (see Explanatory Notes paragraph 25).

(d) Includes offenders with an unknown age.

(e) Rates calculated using 2009 preliminary ERP based on the 2006 Census of Population and Housing, less the experimental projections of the Aboriginal and Torres Strait Islander population (see Explanatory Notes paragraph 27).

.

3.8

SELECTED OFFENDERS(a), Age and Indigenous status by selected states and

	NUMBER				OFFENDER	RATE(b)		
Age group (years)	NSW	Qld	SA	NT	NSW	Qld	SA	ľ
					• • • • • • • • •			
			NO	T STATE	D			
10–14	253	380	131	26				
15–19	842	1 881	688	54				
20–24	646	1 806	346	49				
25–29	514	1 284	424	56				
30–34	406	936	336	19				
35–39	412	786	277	43				
10–44	327	526	213	25				
15–49	216	388	130	19				
50–54	130	223	40	8				
55–59	92	132	9	3				
60–64	50	51	12	3				
65 years and over	54	73	9	—				
otal (c)	3 942	8 466	2 615	305				
lean age	29.6	28.1	27.6	28.7				
Median age	27.0	25.0	26.0	26.0				
				TOTAL	• • • • • • • • •			• • • • •
0–14	5 332	5 628	1 431	498	1 182 5	1 893 9	1 424 5	2 967
	5 332 18 255	5 628 19 879	1 431 5 395	498 1.323	1 182.5 3 788.0	1 893.9 6 363.6	1 424.5 1 727.0	
15–19	18 255	19 879	5 395	1 323	3 788.0	6 363.6	1 727.0	7 817
15–19 20–24	18 255 12 469	19 879 17 278	5 395 4 007	1 323 962	3 788.0 2 399.8	6 363.6 5 297.6	1 727.0 3 485.6	7 817 5 162
15–19 20–24 25–29	18 255 12 469 10 067	19 879 17 278 11 979	5 395 4 007 3 437	1 323 962 834	3 788.0 2 399.8 1 892.6	6 363.6 5 297.6 3 657.4	1 727.0 3 485.6 3 133.7	7 817 5 162 4 024
15–19 20–24 25–29 30–34	18 255 12 469 10 067 8 244	19 879 17 278 11 979 8 523	5 395 4 007 3 437 2 684	1 323 962 834 683	3 788.0 2 399.8 1 892.6 1 654.1	6 363.6 5 297.6 3 657.4 2 833.2	1 727.0 3 485.6 3 133.7 2 650.8	7 817 5 162 4 024 3 641
15–19 20–24 25–29 30–34 35–39	18 255 12 469 10 067 8 244 7 955	19 879 17 278 11 979 8 523 7 276	5 395 4 007 3 437 2 684 2 538	1 323 962 834 683 648	3 788.0 2 399.8 1 892.6 1 654.1 1 522.8	6 363.6 5 297.6 3 657.4 2 833.2 2 213.3	1 727.0 3 485.6 3 133.7 2 650.8 2 285.2	7 817 5 162 4 024 3 641 3 471
L5–19 20–24 25–29 30–34 35–39 40–44	18 255 12 469 10 067 8 244	19 879 17 278 11 979 8 523	5 395 4 007 3 437 2 684	1 323 962 834 683	3 788.0 2 399.8 1 892.6 1 654.1	6 363.6 5 297.6 3 657.4 2 833.2	1 727.0 3 485.6 3 133.7 2 650.8 2 285.2 1 816.9	7 817 5 162 4 024 3 641 3 471 2 916
15–19 20–24 25–29 30–34 35–39 40–44 45–49	18 255 12 469 10 067 8 244 7 955 5 951	19 879 17 278 11 979 8 523 7 276 5 100	5 395 4 007 3 437 2 684 2 538 2 058	1 323 962 834 683 648 490	3 788.0 2 399.8 1 892.6 1 654.1 1 522.8 1 220.0	6 363.6 5 297.6 3 657.4 2 833.2 2 213.3 1 638.1	1 727.0 3 485.6 3 133.7 2 650.8 2 285.2	7 817 5 162 4 024 3 641 3 471 2 916 1 878
15–19 20–24 25–29 30–34 35–39 40–44 45–49 50–54	18 255 12 469 10 067 8 244 7 955 5 951 4 272	19 879 17 278 11 979 8 523 7 276 5 100 3 605	5 395 4 007 3 437 2 684 2 538 2 058 1 428	1 323 962 834 683 648 490 303	3 788.0 2 399.8 1 892.6 1 654.1 1 522.8 1 220.0 839.0	6 363.6 5 297.6 3 657.4 2 833.2 2 213.3 1 638.1 1 136.0	1 727.0 3 485.6 3 133.7 2 650.8 2 285.2 1 816.9 1 209.0	7 817 5 162 4 024 3 641 3 471 2 916 1 878 1 084
10–14 15–19 20–24 25–29 30–34 35–39 40–44 45–49 50–54 55–59 50–64	$\begin{array}{c} 18\ 255\\ 12\ 469\\ 10\ 067\\ 8\ 244\\ 7\ 955\\ 5\ 951\\ 4\ 272\\ 2\ 523\\ 1\ 481\end{array}$	19 879 17 278 11 979 8 523 7 276 5 100 3 605 2 092 1 094	5 395 4 007 3 437 2 684 2 538 2 058 1 428 845 456	1 323 962 834 683 648 490 303 157 85	3 788.0 2 399.8 1 892.6 1 654.1 1 522.8 1 220.0 839.0 535.4 348.5	6 363.6 5 297.6 3 657.4 2 833.2 2 213.3 1 638.1 1 136.0 721.2 414.4	1 727.0 3 485.6 3 133.7 2 650.8 2 285.2 1 816.9 1 209.0 752.3 438.5	7 817 5 162 4 024 3 641 3 471 2 916 1 878 1 084 690
15–19 20–24 25–29 30–34 35–39 40–44 45–49 50–54 55–59 50–64	18 255 12 469 10 067 8 244 7 955 5 951 4 272 2 523	19 879 17 278 11 979 8 523 7 276 5 100 3 605 2 092	5 395 4 007 3 437 2 684 2 538 2 058 1 428 845	1 323 962 834 683 648 490 303 157	3 788.0 2 399.8 1 892.6 1 654.1 1 522.8 1 220.0 839.0 535.4	6 363.6 5 297.6 3 657.4 2 833.2 2 213.3 1 638.1 1 136.0 721.2	1 727.0 3 485.6 3 133.7 2 650.8 2 285.2 1 816.9 1 209.0 752.3	7 817 5 162 4 024 3 641 3 471 2 916 1 878 1 084 690 454
15–19 20–24 25–29 30–34 35–39 40–44 45–49 50–54	18 255 12 469 10 067 8 244 7 955 5 951 4 272 2 523 1 481 815	19 879 17 278 11 979 8 523 7 276 5 100 3 605 2 092 1 094 646	5 395 4 007 3 437 2 684 2 538 2 058 1 428 845 456 298	1 323 962 834 683 648 490 303 157 85 41	3 788.0 2 399.8 1 892.6 1 654.1 1 522.8 1 220.0 839.0 535.4 348.5 210.3	$\begin{array}{c} 6 \ 363.6 \\ 5 \ 297.6 \\ 3 \ 657.4 \\ 2 \ 833.2 \\ 2 \ 213.3 \\ 1 \ 638.1 \\ 1 \ 136.0 \\ 721.2 \\ 414.4 \\ 268.1 \end{array}$	1 727.0 3 485.6 3 133.7 2 650.8 2 285.2 1 816.9 1 209.0 752.3 438.5 311.0	7 817 5 162 4 024 3 641 3 471 2 916 1 878 1 084 690 454 185
15–19 20–24 25–29 30–34 35–39 40–44 45–49 50–54 55–59 50–64 55 years and over	18 255 12 469 10 067 8 244 7 955 5 951 4 272 2 523 1 481 815 802	19 879 17 278 11 979 8 523 7 276 5 100 3 605 2 092 1 094 646 646	5 395 4 007 3 437 2 684 2 538 2 058 1 428 845 456 298 283	1 323 962 834 683 648 490 303 157 85 41 23	$\begin{array}{c} 3 \ 788.0 \\ 2 \ 399.8 \\ 1 \ 892.6 \\ 1 \ 654.1 \\ 1 \ 522.8 \\ 1 \ 220.0 \\ 839.0 \\ 535.4 \\ 348.5 \\ 210.3 \\ 80.0 \end{array}$	6 363.6 5 297.6 3 657.4 2 833.2 2 213.3 1 638.1 1 136.0 721.2 414.4 268.1 116.0	1 727.0 3 485.6 3 133.7 2 650.8 2 285.2 1 816.9 1 209.0 752.3 438.5 311.0 111.5	2 967 7 817 5 162 4 024 3 641 3 471 2 916 1 878 1 084 690 454 185 3 156

– nil or rounded to zero (including null cells)

(a) Excludes offenders with a penalty notice as their principal method of proceeding (see Explanatory Notes paragraphs 29–32).

(c) Includes offenders with an unknown age.

.

3.9

SELECTED OFFENDERS(a), Number of times proceeded against by police by Indigenous status—selected states and territories — 2008-09 to 2009-10

	NUMBER				PROPOF	RTION (%)		
	NSW	Qld	SA	NT	NSW	Qld	SA	NT
• • • • • • • • • • •			INDIGE	ENOUS		• • • • • •		
2008–09								
1	r4 990	6 711	1 720	r2 503	r53.1	52.7	52.2	r56.4
2	r2 062	2 690	661	r1 034	r21.9	21.1	20.1	r23.3
3	r1 007	r1 361	364	r455	r10.7	r10.7	11.0	r10.2
4	r573	750	208	r241	r6.1	5.9	6.3	r5.4
5 and over	r763	r1 228	343	208	r8.1	r9.6	10.4	4.7
Total	r 9 395	r 12 740	3 296	4 441	100.0	100.0	100.0	100.0
2009–10								
1	5 138	6 940	1 775	2 472	54.2	50.4	51.9	57.8
2	2 002	2 988	725	981	21.1	21.7	21.2	22.9
3	1 013	1 568	359	434	10.7	11.4	10.5	10.1
4	556	838	195	206	5.9	6.1	5.7	4.8
5 and over	763	1 436	367	187	8.1	10.4	10.7	4.4
Total	9 472	13 770	3 421	4 280	100.0	100.0	100.0	100.0
• • • • • • • • • • •		•••••	• • • • • • •					
		N	ON-IND	IGENOUS	6			
2008–09								
2008–09 1	r44 589	43 697	12 955	r1 031	r72.2	71.9	69.9	r74.2
	r44 589 r9 766	43 697 9 988	12 955 3 005	r1 031 215	r72.2 r15.8	71.9 16.4	69.9 16.2	r74.2 15.5
1								
1 2	r9 766	9 988	3 005	215	r15.8	16.4	16.2	15.5
1 2 3	r9 766 r3 655	9 988 3 614	3 005 1 230	215 85	r15.8 r5.9	16.4 5.9	16.2 6.6	15.5 6.1
1 2 3 4	r9 766 r3 655 r1 671	9 988 3 614 1 657	3 005 1 230 551	215 85 32	r15.8 r5.9 r2.7	16.4 5.9 2.7	16.2 6.6 3.0	15.5 6.1 2.3
1 2 3 4 5 and over	r9 766 r3 655 r1 671 r2 090	9 988 3 614 1 657 1 790	3 005 1 230 551 794	215 85 32 26	r15.8 r5.9 r2.7 r3.4	16.4 5.9 2.7 2.9	16.2 6.6 3.0 4.3	15.5 6.1 2.3 1.9
1 2 3 4 5 and over Total	r9 766 r3 655 r1 671 r2 090	9 988 3 614 1 657 1 790	3 005 1 230 551 794	215 85 32 26	r15.8 r5.9 r2.7 r3.4	16.4 5.9 2.7 2.9	16.2 6.6 3.0 4.3	15.5 6.1 2.3 1.9
1 2 3 4 5 and over Total 2009–10	r9 766 r3 655 r1 671 r2 090 r 61 771	9 988 3 614 1 657 1 790 60 746	3 005 1 230 551 794 18 535	215 85 32 26 r 1 389	r15.8 r5.9 r2.7 r3.4 100.0	16.4 5.9 2.7 2.9 100.0	16.2 6.6 3.0 4.3 100.0	15.5 6.1 2.3 1.9 100.0
1 2 3 4 5 and over Total 2009–10 1	r9 766 r3 655 r1 671 r2 090 r 61 771 47 539	9 988 3 614 1 657 1 790 60 746 43 669	3 005 1 230 551 794 18 535 13 638	215 85 32 26 r 1 389 1 111	r15.8 r5.9 r2.7 r3.4 100.0 73.4	16.4 5.9 2.7 2.9 100.0 71.0	16.2 6.6 3.0 4.3 100.0 72.5	15.5 6.1 2.3 1.9 100.0 76.0
1 2 3 4 5 and over Total 2009–10 1 2	r9 766 r3 655 r1 671 r2 090 r 61 771 47 539 9 807	9 988 3 614 1 657 1 790 60 746 43 669 10 252	3 005 1 230 551 794 18 535 13 638 2 814	215 85 32 26 r 1 389 1 111 203	r15.8 r5.9 r2.7 r3.4 100.0 73.4 15.1	16.4 5.9 2.7 2.9 100.0 71.0 16.7	16.2 6.6 3.0 4.3 100.0 72.5 14.9	15.5 6.1 2.3 1.9 100.0 76.0 13.9
1 2 3 4 5 and over Total 2009–10 1 2 3	r9 766 r3 655 r1 671 r2 090 r 61 771 47 539 9 807 3 564 1 652	9 988 3 614 1 657 1 790 60 746 43 669 10 252 3 787	3 005 1 230 551 794 18 535 13 638 2 814 1 144	215 85 32 26 r 1 389 1 111 203 75	r15.8 r5.9 r2.7 r3.4 100.0 73.4 15.1 5.5	16.4 5.9 2.7 2.9 100.0 71.0 16.7 6.2	16.2 6.6 3.0 4.3 100.0 72.5 14.9 6.1	15.5 6.1 2.3 1.9 100.0 76.0 13.9 5.1
1 2 3 4 5 and over Total 2009–10 1 2 3 4	r9 766 r3 655 r1 671 r2 090 r 61 771 47 539 9 807 3 564 1 652	9 988 3 614 1 657 1 790 60 746 43 669 10 252 3 787 1 715	3 005 1 230 551 794 18 535 13 638 2 814 1 144 511	215 85 32 26 r 1 389 1 111 203 75 41	r15.8 r5.9 r2.7 r3.4 100.0 73.4 15.1 5.5 2.6	16.4 5.9 2.7 2.9 100.0 71.0 16.7 6.2 2.8	16.2 6.6 3.0 4.3 100.0 72.5 14.9 6.1 2.7	15.5 6.1 2.3 1.9 100.0 76.0 13.9 5.1 2.8

r revised

.

 Excludes offenders with a penalty notice as their principal method of proceeding (see Explanatory Notes paragraphs 29–32).

.

3.9

SELECTED OFFENDERS(a), Number of times proceeded against by police by Indigenous status—selected states and territories — 2008-09 to 2009-10

	NUMBER				PROPOF	RTION (%)		
	NSW	Qld	SA	NT	NSW	Qld	SA	N
	• • • • • • • •	• • • • • • •		•••••		• • • • • •		
			NOT S	TATED				
2008–09								
1	2 830	7 279	2 378	47	77.2	74.2	83.7	53.4
2	523	1 540	305	25	14.3	15.7	10.7	28.4
3	163	512	75	4	4.4	5.2	2.6	4.5
4	80	226	37	9	2.2	2.3	1.3	10.2
5 and over	69	247	46	3	1.9	2.5	1.6	3.4
Total	3 665	9 804	2 841	88	100.0	100.0	100.0	100.0
2009–10								
1	3 063	6 209	2 240	179	77.7	73.3	85.7	58.7
2	560	1 418	262	70	14.2	16.7	10.0	23.0
3	174	433	71	24	4.4	5.1	2.7	7.9
4	68	189	21	23	1.7	2.2	0.8	7.5
5 and over	77	217	21	9	2.0	2.6	0.8	3.0
Total	3 942	8 466	2 615	305	100.0	100.0	100.0	100.0
			TOT	AL				
2008–09								
1	r52 409	57 687	17 053	r3 581	r70.0	69.3	69.1	r60.5
2	r12 351	14 218	3 971	r1 274	r16.5	17.1	16.1	r21.5
3	r4 825	r5 487	1 669	r544	r6.4	r6.6	6.8	r9.2
4	r2 324	2 633	796	r282	r3.1	3.2	3.2	r4.8
5 and over	r2 922	r3 265	1 183	r237	r3.9	r3.9	4.8	r4.0
Total	r 74 831	r 83 290	24 672	r 5 918	100.0	100.0	100.0	100.0
2009–10								
1	55 740	56 818	17 653	3 762	71.3	67.8	71.0	62.2
2	12 369		3 801	1 254	15.8	17.5		20.7
3	4 751	5 788	1 574	533	6.1	6.9	6.3	8.8
4		2 742	727	270		3.3	2.9	4.5
-			1 105	228	3.9	4.5	4.4	3.8
		83 746	24 860	6 047	100.0		100.0	

r revised

 Excludes offenders with a penalty notice as their principal method of proceeding (see Explanatory Notes paragraphs 29–32). 3.10

POLICE PROCEEDINGS - COURT ACTIONS, Principal offence by selected states and territories — 2008-09 to 2009-10(a)(b)

	NUMBER						
Principal offence	NSW	Vic.	Qld	SA	Tas.	NT	ACT
• • • • • • • • • • • • • • • • • • • •							
	2008-	-09					
Homicide and related offences	r282	r162	172	r81	r18	r24	r9
Acts intended to cause injury	r30 714	r13 484	9 975	r7 626	r2 702	r2 650	r864
Sexual assault and related offences	r1 472	r1 280	1 592	r692	r87	r172	r77
Dangerous or negligent acts endangering persons	r66	r793	631	r141	r9	r52	r4
Abduction/harassment/other offences against the	r1 022	r897	49	r329	r16	r66	r39
person Debbany autortian and related offenses	r1 022 r1 648	r641	49 871	r368	r10 r111	r62	r62
Robbery, extortion and related offences Unlawful entry with intent	r4 065	r4 296	r5 995	r2 161	r863	r362	r232
Theft and related offences	r11 013	r13 628	r16 258	r5 821	r863 r2 018	r545	r519
Fraud, deception and related offences	r3 225	r2 823	r2 570	r740	r551	r86	r98
Illicit drug offences	r10 056	r5 427		r(c)2 375	r1 213	r514	r152
Prohibited/regulated weapons and explosives offences	r1 116	r3 221	1 947	r1 830	r183	r428	r1152
Property damage and environmental pollution	r6 405	r3 889	6 155	r2 979	r920	r300	r212
Public order offences	r6 584	r2 604	r31 648	r5 032	r2 195		r(d)305
Offences against justice	r5 865	r3 204		r(c)2 337	r1 947	r897	r358
Miscellaneous offences	r1 186	r361	62	r262	r150	r61	r4
Total (e)	r 84 719	r 56 711	113 717	r 32 774	r 12 983	r 8 228	r 3 053
	2009-	-10					
Homicide and related offences	007		450				
	337	146	156	71	19	37	10
Acts intended to cause injury	337 30 167	146 13 756	156 10 366	71 7 596	19 2 671	37 2 728	10 796
Acts intended to cause injury Sexual assault and related offences Dangerous or negligent acts endangering persons	30 167	13 756	10 366	7 596	2 671	2 728	796
Acts intended to cause injury Sexual assault and related offences Dangerous or negligent acts endangering persons Abduction/harassment/other offences against the	30 167 1 511 70	13 756 1 329 861	10 366 1 541 655	7 596 685 119	2 671 89 11	2 728 173 65	796 58 6
Acts intended to cause injury Sexual assault and related offences Dangerous or negligent acts endangering persons Abduction/harassment/other offences against the person	30 167 1 511 70 1 099	13 756 1 329 861 1 048	10 366 1 541 655 52	7 596 685 119 371	2 671 89 11 23	2 728 173 65 92	796 58 6 25
Acts intended to cause injury Sexual assault and related offences Dangerous or negligent acts endangering persons Abduction/harassment/other offences against the person Robbery, extortion and related offences	30 167 1 511 70 1 099 1 637	13 756 1 329 861 1 048 679	10 366 1 541 655 52 916	7 596 685 119 371 353	2 671 89 11 23 139	2 728 173 65 92 41	796 58 6 25 80
Acts intended to cause injury Sexual assault and related offences Dangerous or negligent acts endangering persons Abduction/harassment/other offences against the person Robbery, extortion and related offences Unlawful entry with intent	30 167 1 511 70 1 099 1 637 3 726	13 756 1 329 861 1 048 679 4 201	10 366 1 541 655 52 916 6 034	7 596 685 119 371 353 2 173	2 671 89 11 23 139 826	2 728 173 65 92 41 428	796 58 6 25 80 253
Acts intended to cause injury Sexual assault and related offences Dangerous or negligent acts endangering persons Abduction/harassment/other offences against the person Robbery, extortion and related offences Unlawful entry with intent Theft and related offences	30 167 1 511 70 1 099 1 637 3 726 11 385	13 756 1 329 861 1 048 679 4 201 12 916	10 366 1 541 655 52 916 6 034 18 720	7 596 685 119 371 353 2 173 6 021	2 671 89 11 23 139 826 2 256	2 728 173 65 92 41 428 667	796 58 6 25 80 253 386
Acts intended to cause injury Sexual assault and related offences Dangerous or negligent acts endangering persons Abduction/harassment/other offences against the person Robbery, extortion and related offences Unlawful entry with intent Theft and related offences Fraud, deception and related offences	30 167 1 511 70 1 099 1 637 3 726 11 385 3 019	13 756 1 329 861 1 048 679 4 201 12 916 2 638	10 366 1 541 655 52 916 6 034 18 720 2 720	7 596 685 119 371 353 2 173 6 021 741	2 671 89 11 23 139 826 2 256 437	2 728 173 65 92 41 428 667 84	796 58 6 25 80 253 386 80
Acts intended to cause injury Sexual assault and related offences Dangerous or negligent acts endangering persons Abduction/harassment/other offences against the person Robbery, extortion and related offences Unlawful entry with intent Theft and related offences Fraud, deception and related offences Illicit drug offences	30 167 1 511 70 1 099 1 637 3 726 11 385 3 019 10 677	13 756 1 329 861 1 048 679 4 201 12 916 2 638 5 106	10 366 1 541 655 52 916 6 034 18 720 2 720 15 655	7 596 685 119 371 353 2 173 6 021 741 (c) 2 429	2 671 89 11 23 139 826 2 256 437 1 124	2 728 173 65 92 41 428 667 84 587	796 58 6 25 80 253 386 80 136
Acts intended to cause injury Sexual assault and related offences Dangerous or negligent acts endangering persons Abduction/harassment/other offences against the person Robbery, extortion and related offences Unlawful entry with intent Theft and related offences Fraud, deception and related offences Illicit drug offences Prohibited/regulated weapons and explosives offences	30 167 1 511 70 1 099 1 637 3 726 11 385 3 019 10 677 1 096	13 756 1 329 861 1 048 679 4 201 12 916 2 638 5 106 2 987	10 366 1 541 655 52 916 6 034 18 720 2 720 15 655 1 999	7 596 685 119 371 353 2 173 6 021 741 (c) 2 429 1 728	2 671 89 11 23 139 826 2 256 437 1 124 203	2 728 173 65 92 41 428 667 84 587 282	796 58 6 25 80 253 386 80 136 118
Acts intended to cause injury Sexual assault and related offences Dangerous or negligent acts endangering persons Abduction/harassment/other offences against the person Robbery, extortion and related offences Unlawful entry with intent Theft and related offences Fraud, deception and related offences Illicit drug offences Prohibited/regulated weapons and explosives offences Property damage and environmental pollution	30 167 1 511 70 1 099 1 637 3 726 11 385 3 019 10 677 1 096 5 966	13 756 1 329 861 1 048 679 4 201 12 916 2 638 5 106 2 987 3 915	10 366 1 541 655 52 916 6 034 18 720 2 720 15 655 1 999 5 931	7 596 685 119 371 353 2 173 6 021 741 (c) 2 429 1 728 2 766	2 671 89 11 23 139 826 2 256 437 1 124 203 760	2 728 173 65 92 41 428 667 84 587 282 351	796 58 6 25 80 253 386 80 136 118 177
Acts intended to cause injury Sexual assault and related offences Dangerous or negligent acts endangering persons Abduction/harassment/other offences against the person Robbery, extortion and related offences Unlawful entry with intent Theft and related offences Fraud, deception and related offences Illicit drug offences Prohibited/regulated weapons and explosives offences Property damage and environmental pollution Public order offences	30 167 1 511 70 1 099 1 637 3 726 11 385 3 019 10 677 1 096 5 966 5 926	13 756 1 329 861 1 048 679 4 201 12 916 2 638 5 106 2 987 3 915 2 216	10 366 1 541 655 52 916 6 034 18 720 2 720 15 655 1 999 5 931 32 854	7 596 685 119 371 353 2 173 6 021 741 (c) 2 429 1 728 2 766 5 245	2 671 89 11 23 139 826 2 256 437 1 124 203 760 2 088	2 728 173 65 92 41 428 667 84 587 282 351 863	796 58 6 25 80 253 386 80 136 118 177 (d)220
Acts intended to cause injury Sexual assault and related offences Dangerous or negligent acts endangering persons Abduction/harassment/other offences against the person Robbery, extortion and related offences Unlawful entry with intent Theft and related offences Fraud, deception and related offences Illicit drug offences Prohibited/regulated weapons and explosives offences Property damage and environmental pollution	30 167 1 511 70 1 099 1 637 3 726 11 385 3 019 10 677 1 096 5 966	13 756 1 329 861 1 048 679 4 201 12 916 2 638 5 106 2 987 3 915	10 366 1 541 655 52 916 6 034 18 720 2 720 15 655 1 999 5 931	7 596 685 119 371 353 2 173 6 021 741 (c) 2 429 1 728 2 766	2 671 89 11 23 139 826 2 256 437 1 124 203 760	2 728 173 65 92 41 428 667 84 587 282 351	796 58 6 25 80 253 386 80 136 118 177
Acts intended to cause injury Sexual assault and related offences Dangerous or negligent acts endangering persons Abduction/harassment/other offences against the person Robbery, extortion and related offences Unlawful entry with intent Theft and related offences Fraud, deception and related offences Illicit drug offences Prohibited/regulated weapons and explosives offences Property damage and environmental pollution Public order offences Offences against justice	30 167 1 511 70 1 099 1 637 3 726 11 385 3 019 10 677 1 096 5 966 5 926 5 546	13 756 1 329 861 1 048 679 4 201 12 916 2 638 5 106 2 987 3 915 2 216 3 475	10 366 1 541 655 52 916 6 034 18 720 2 720 15 655 1 999 5 931 32 854 17 433	7 596 685 119 371 353 2 173 6 021 741 (c) 2 429 1 728 2 766 5 245 (c) 2 173	2 671 89 11 23 139 826 2 256 437 1 124 203 760 2 088 1 921	2 728 173 65 92 41 428 667 84 587 282 351 863 1 124	796 58 6 25 80 253 386 80 136 118 177 (d)220 330
Acts intended to cause injury Sexual assault and related offences Dangerous or negligent acts endangering persons Abduction/harassment/other offences against the person Robbery, extortion and related offences Unlawful entry with intent Theft and related offences Fraud, deception and related offences Illicit drug offences Prohibited/regulated weapons and explosives offences Property damage and environmental pollution Public order offences Offences against justice Miscellaneous offences	$\begin{array}{c} 30 \ 167 \\ 1 \ 511 \\ 70 \\ 1 \ 099 \\ 1 \ 637 \\ 3 \ 726 \\ 11 \ 385 \\ 3 \ 019 \\ 10 \ 677 \\ 1 \ 096 \\ 5 \ 966 \\ 5 \ 926 \\ 5 \ 546 \\ 1 \ 493 \\ \end{array}$	13 756 1 329 861 1 048 679 4 201 12 916 2 638 5 106 2 987 3 915 2 216 3 475 329	10 366 1 541 655 52 916 6 034 18 720 2 720 15 655 1 999 5 931 32 854 17 433 89	7 596 685 119 371 353 2 173 6 021 741 (c) 2 429 1 728 2 766 5 245 (c) 2 173 306	2 671 89 11 23 139 826 2 256 437 1 124 203 760 2 088 1 921 140 12 707	2 728 173 65 92 41 428 667 84 587 282 351 863 1124 55	796 58 6 25 80 253 386 80 136 118 177 (d)220 330 4
Acts intended to cause injury Sexual assault and related offences Dangerous or negligent acts endangering persons Abduction/harassment/other offences against the person Robbery, extortion and related offences Unlawful entry with intent Theft and related offences Fraud, deception and related offences Illicit drug offences Prohibited/regulated weapons and explosives offences Property damage and environmental pollution Public order offences Offences against justice Miscellaneous offences	$\begin{array}{c} 30 \ 167 \\ 1 \ 511 \\ 70 \\ 1 \ 099 \\ 1 \ 637 \\ 3 \ 726 \\ 11 \ 385 \\ 3 \ 019 \\ 10 \ 677 \\ 1 \ 096 \\ 5 \ 966 \\ 5 \ 926 \\ 5 \ 546 \\ 1 \ 493 \\ \end{array}$	13 756 1 329 861 1 048 679 4 201 12 916 2 638 5 106 2 987 3 915 2 216 3 475 329 55 603	10 366 1 541 655 52 916 6 034 18 720 2 720 15 655 1 999 5 931 32 854 17 433 89 119 138	7 596 685 119 371 353 2 173 6 021 741 (c) 2 429 1 728 2 766 5 245 (c) 2 173 306 32 777	2 671 89 11 23 139 826 2 256 437 1 124 203 760 2 088 1 921 140 12 707	2 728 173 65 92 41 428 667 84 587 282 351 863 1 124 55 8 358	796 58 6 25 80 253 386 80 136 118 177 (d) 220 330 4 2 687
Acts intended to cause injury Sexual assault and related offences Dangerous or negligent acts endangering persons Abduction/harassment/other offences against the person Robbery, extortion and related offences Unlawful entry with intent Theft and related offences Fraud, deception and related offences Illicit drug offences Prohibited/regulated weapons and explosives offences Property damage and environmental pollution Public order offences Offences against justice Miscellaneous offences	$\begin{array}{c} 30 \ 167 \\ 1 \ 511 \\ 70 \\ 1 \ 099 \\ 1 \ 637 \\ 3 \ 726 \\ 11 \ 385 \\ 3 \ 019 \\ 10 \ 677 \\ 1 \ 096 \\ 5 \ 966 \\ 5 \ 926 \\ 5 \ 546 \\ 1 \ 493 \\ \end{array}$	13 756 1 329 861 1 048 679 4 201 12 916 2 638 5 106 2 987 3 915 2 216 3 475 3 29 55 603 (c) South	10 366 1 541 655 52 916 6 034 18 720 2 720 15 655 1 999 5 931 32 854 17 433 89 119 138	7 596 685 119 371 353 2 173 6 021 741 (c) 2 429 1 728 2 766 5 245 (c) 2 173 306 32 777	2 671 89 11 23 139 826 2 256 437 1 124 203 760 2 088 1 921 140 12 707	2 728 173 65 92 41 428 667 84 587 282 351 863 1 124 55 8 358	796 58 6 25 80 253 386 80 136 118 177 (d) 220 330 4 2 687
Acts intended to cause injury Sexual assault and related offences Dangerous or negligent acts endangering persons Abduction/harassment/other offences against the person Robbery, extortion and related offences Unlawful entry with intent Theft and related offences Fraud, deception and related offences Illicit drug offences Prohibited/regulated weapons and explosives offences Property damage and environmental pollution Public order offences Offences against justice Miscellaneous offences Total (e)	$\begin{array}{c} 30 \ 167 \\ 1 \ 511 \\ 70 \\ 1 \ 099 \\ 1 \ 637 \\ 3 \ 726 \\ 11 \ 385 \\ 3 \ 019 \\ 10 \ 677 \\ 1 \ 096 \\ 5 \ 966 \\ 5 \ 926 \\ 5 \ 546 \\ 1 \ 493 \\ \end{array}$	13 756 1 329 861 1 048 679 4 201 12 916 2 638 5 106 2 987 3 915 2 216 3 475 3 29 55 603 (c) South parage	10 366 1 541 655 916 6 034 18 720 2 720 15 655 1 999 5 931 32 854 17 433 89 119 138 Australian daph 46).	7 596 685 119 371 353 2 173 6 021 741 (c) 2 429 1 728 2 766 5 245 (c) 2 173 306 32 777	2 671 89 11 23 139 826 2 256 437 1 124 203 760 2 088 1 921 140 12 707 tated (see E	2 728 173 65 92 41 428 667 84 587 282 351 863 1 124 55 8 358 xplanatory	796 58 6 25 80 253 386 80 136 118 177 (d) 220 330 4 2 687

(b) Excludes Division 14, Subdivision 041 and Group 1523 of the ASOC (see Appendix 3).

Explanatory Notes paragraph 53).(e) Includes offenders with an unknown principal offence.

.



POLICE PROCEEDINGS - COURT ACTIONS, Principal offence by selected states and territories — 2008-09 to 2009-10(a)(b) continued

	PROPOR	TION (%)					
Principal offence	NSW	Vic.	Qld	SA	Tas.	NT	ACT
• • • • • • • • • • • • • • • • • • • •	2008-0			• • • • • • •	• • • • • • •		
Homicide and related offences	r0.3	r0.3	0.2	r0.2	r0.1	r0.3	r0.3
Acts intended to cause injury	r36.3	r23.8	8.8	r23.3	r20.8	r32.2	r28.3
Sexual assault and related offences	r1.7	r2.3	1.4	r2.1	r0.7	r2.1	r2.5
Dangerous or negligent acts endangering persons Abduction/harassment/other offences against the	r0.1	r1.4	0.6	r0.4	r0.1	r0.6	r0.1
person	r1.2	r1.6	_	r1.0	r0.1	r0.8	r1.3
Robbery, extortion and related offences	r1.9	r1.1	0.8	r1.1	r0.9	r0.8	r2.0
Unlawful entry with intent	r4.8	r7.6	r5.3	r6.6	r6.6	r4.4	r7.6
Theft and related offences	r13.0	r24.0	r14.3	r17.8	r15.5	r6.6	r17.0
Fraud, deception and related offences	r3.8	r5.0	r2.3	r2.3	r4.2	r1.0	r3.2
Illicit drug offences	r11.9	r9.6	r13.9	r(c)7.2	r9.3	r6.2	r5.0
Prohibited/regulated weapons and explosives offences	r1.3	r5.7	1.7	r5.6	r1.4	r5.2	r3.6
Property damage and environmental pollution	r7.6	r6.9	5.4	r9.1	r7.1	r3.6	r6.9
Public order offences	r7.8	r4.6	r27.8	r15.4	r16.9		r(d)10.0
Offences against justice	r6.9	r5.6	r14.3	r(c)7.1	r15.0	r10.9	r11.7
Miscellaneous offences	r1.4	r0.6	0.1	r0.8	r1.2	r0.7	r0.1
Total (e)	100.0	100.0	100.0	100.0	100.0	100.0	100.0
					• • • • • • •		
	2009-1	.0					
Homicide and related offences	0.4	0.3	0.1	0.2	0.1	0.4	0.4
Acts intended to cause injury	36.1	24.7	8.7	23.2	21.0	32.6	29.6
Sexual assault and related offences	1.8	2.4	1.3	2.1	0.7	2.1	2.2
Dangerous or negligent acts endangering persons Abduction/harassment/other offences against the	0.1	1.5	0.5	0.4	0.1	0.8	0.2
person	1.3	1.9	—	1.1	0.2	1.1	0.9
Robbery, extortion and related offences	2.0	1.2	0.8	1.1	1.1	0.5	3.0
Unlawful entry with intent	4.5	7.6	5.1	6.6	6.5	5.1	9.4
Theft and related offences	13.6	23.2	15.7	18.4	17.8	8.0	14.4
Fraud, deception and related offences	3.6	4.7	2.3	2.3	3.4	1.0	3.0
Illicit drug offences	12.8	9.2	13.1	(c)7.4	8.8	7.0	5.1
Prohibited/regulated weapons and explosives offences	1.3	5.4	1.7	5.3	1.6	3.4	4.4
Property damage and environmental pollution	7.1	7.0	5.0	8.4	6.0	4.2	6.6
Public order offences	7.1	4.0	27.6	16.0	16.4	10.3	(d)8.2
Offences against justice	6.6	6.2	14.6	(c)6.6	15.1	13.4	12.3
Miscellaneous offences	1.8	0.6	0.1	0.9	1.1	0.7	0.1
Total(e)	100.0	100.0	100.0	100.0	100.0	100.0	100.0
 — nil or rounded to zero (including null cells) 	(0	c) South	Australian	data are ove	erstated (se	e Explana	tory Notes
r revised			aph 46).				~

(a) Excludes Western Australia (see Explanatory Notes paragraph 44).

(d) Australian Capital Territory data are understated (see Explanatory Notes paragraph 53).

(b) Excludes Division 14, Subdivision 041 and Group 1523 of the ASOC (see Appendix 3).

(e) Includes offenders with an unknown principal offence.

EXPLANATORY NOTES

INTRODUCTION	1 This publication presents statistics about the characteristics of alleged offenders who were proceeded against by police during the period 1 July 2009 to 30 June 2010, for all states and territories. This includes information about the most serious offence, referred to as the principal offence, associated with an alleged offender. Statistics are also presented on the number of police proceedings that police initiated in the form of court and non-court actions during 2009–10 for all states and territories except Western Australia (refer to paragraph 44 of the Explanatory Notes).
DATA SOURCE	2 Statistics in this publication are derived from information on offenders collected by the ABS from administrative records held by the state and territory police agencies.
SCOPE	3 The scope of the collection includes all alleged offenders, aged 10 years and over, who have been proceeded against by police during the reference period.
	4 All criminal offences where police agencies have the authority to take legal action against an individual are included, with the exception of those outlined in paragraphs 5–6 of the Explanatory Notes. Depending on the type of offence committed, police will either initiate a court or non-court action. Court actions largely comprise the laying of charges against an alleged offender that must be answered in court. Offenders may be taken into custody, granted bail or issued with a summons for these charges pending an appearance in court. The proceeding may also be withdrawn or changed from a court to a non-court action. Non-court actions comprise legal actions such as informal or formal cautions/warnings, conferencing, counselling, drug diversionary schemes, or the issuing of penalty or infringement notices, which do not require an appearance in court.
Exclusions	 5 The scope excludes the following: persons less than 10 years of age; organisations; offences that come under the authority of agencies other than state and territory police, such as Environmental Protection Authorities, etc.; and proceedings initiated by federal police.
	 6 Due to quality and/or comparability issues, the statistics presented in this publication exclude the following: traffic offence information specifically related to ASOC Division 14 - Road Traffic and Motor Vehicle Regulatory Offences and Subdivision 041 - Dangerous or negligent operation of a vehicle; Aboriginal and Torres Strait Islander offenders for Victoria, Western Australia, Tasmania and the Australian Capital Territory; ASOC Group 1523 - Breach of Bail; and police proceedings data for Western Australia.
REFERENCE PERIOD	7 The statistics in this collection relate to offenders proceeded against by police during the reference period 1 July 2009 and 30 June 2010.
COUNTING METHODOLOGY	8 The following provides an explanation as to how offenders and police proceedings are treated and counted in this collection.
	9 The main counting unit for this collection is the offender.

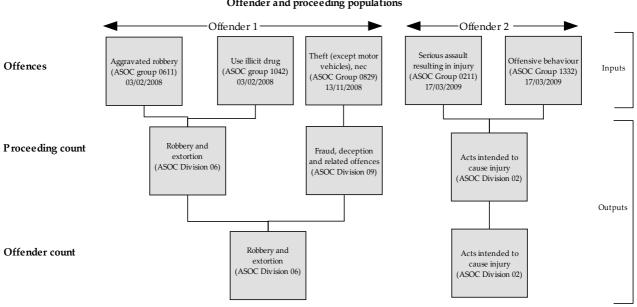
.

Date of Action	10 Data are compiled on the basis of the date that police initiated action or proceeded against an offender (e.g. the date the offender was charged, the date the offender was cautioned, etc.). The date the offender was proceeded against by police may not be the date when the offence occurred, or the date when the offender came to the attention of police. In some jurisdictions the data may reflect the date of record creation rather than date of action, however, this does not have a significant impact on the comparability of data across jurisdictions for offenders as there are no major lags between the two dates.
Offender counts	11 For the offender population, an offender is only counted once irrespective of how many offences they may have committed within the same incident or how many times they were dealt with by police during the reference period. All methods of proceedings are included in these counts (i.e. court and non-court actions).
Police proceeding counts	12 For the police initiated proceeding population an offender may be counted more than once if proceeded against on separate occasions by police during the reference period. Data are presented for both court and non-court proceeding counts for all states and territories except Western Australia (refer to paragraph 44 of the Explanatory Notes).
Principal offence	13 Offence information presented in this publication relates to the most serious offence or principal offence allegedly committed by an individual offender during the reference period. These statistics are not designed to provide a count of the total number of individual offences that come to the attention of police.
	14 For the offender counts, where a single offence is processed by police on a single date, the offender is assigned that offence as their principal offence. Where multiple offences are committed within the same incident on a single date by an offender, the offender is assigned a principal offence based on the most serious offence using the ABS National Offence Index (NOI). For more information about the NOI refer to paragraph 20. Offenders proceeded against by police on more than one occasion in the reference period are also assigned a principal offence on this same basis.
	15 For the police initiated proceeding counts, offenders who are proceeded against more than once in the reference period are assigned a principal offence for each separate date of police action. The following diagram provides an illustration of the

.

.

.



Offender and proceeding populations

assigning of a principal offence and the resulting counts for both populations.

51 ABS • RECORDED CRIME - OFFENDERS • 4519.0 • 2009-10

Principal method of proceeding	16 As a person may be proceeded against for multiple offences, either in a single day or on different occasions, the various offences linked to that offender may result in different legal actions; that is, both court and non-court actions. For offender counts the method of proceeding will be determined by the principal offence assigned to that offender. For police proceeding counts, as offenders who are proceeded against more than once in the reference period are assigned a principal offence for each separate date of police action, they are also assigned the appropriate method linked to each principal offence.
	17 For more information about these classifications refer to paragraphs 19–21 of the Explanatory Notes.
CLASSIFICATIONS	 18 The national classifications used to collect and produce data about offenders are: Australian Standard Offence Classification (ASOC); National Offence Index (NOI); and Method of Proceeding.
Australian Standard Offence Classification (ASOC), 2008	19 ASOC provides a uniform national classificatory framework for classifying offences across Australia for statistical purposes. The classification is a hierarchical structure allowing for varying degrees of detail to be published depending on the level of detail in the source information. Associated with each classification are coding rules which ensure that the counting of information is consistent across states and territories. The ABS released a revised edition of the ASOC in 2008 (second edition), and the offence information presented in this issue for both the 2008–09 and 2009–10 reference periods are based on the 2008 version of ASOC. Data presented in the 2007–08 issue of this publication were based on ASOC97 and are not comparable. For further information about ASOC refer to <i>Australian Standard Offence Classification, 2008</i> (cat. no. 1234.0).
National Offence Index (NOI), 2009	20 The NOI is a tool which provides an ordinal ranking of all ASOC Groups in ASOC according to perceived seriousness in order to determine a principal offence. The purpose of NOI is to enable the representation of an offender by a single offence in instances where multiple offences occur within the same incident or where offenders offend on more than one occasion in the reference period. For further information about NOI refer to <i>National Offence Index, 2009</i> (cat. no. 1234.0.55.001).
Method of Proceeding	21 The method of proceeding describes the type of legal action (court or non-court) initiated by police against a person as a result of an investigation of an offence(s). Note: The type of legal action may change as further investigation is undertaken by police. Not all changes made during the reference period may be reflected in this collection. The method of proceeding classification is a hierarchical classification. For detailed information about the classification refer to Appendix 2. For information about the counting methodology used for method of proceedings refer to paragraph 16 of the Explanatory Notes.
OFFENDER RATES	22 Offender rates are expressed as offenders per 100,000 of the ABS Estimated Resident Population (ERP). These rates generally accord with international and state and territory practice, and enable the comparison of the extent and type of offending across the individual states and territories, as well as a comparison over time.
	23 Rates for the offender population are calculated using the ERP as at the midpoint of the reference period (i.e. 31 December 2009). The ERP used in the calculation of these rates are for persons aged 10 years and over for all states and territories. Where rates are presented for an age group or a single year of age, the ERP used in the calculation of the rates refers to the relevant age group or single year of age.

OFFENDER RATES continued

Aboriginal and Torres Strait Islander offender rates **24** For more information on ERP, see *Australian Demographic Statistics, December quarter, 2009* (cat. no. 3101.0). For the offenders collection, all estimates and projections for the Australian Capital Territory exclude Jervis Bay Territory.

25 Aboriginal and Torres Strait Islander offender rates are expressed per 100,000 Aboriginal and Torres Strait Islander population aged 10 years or over. The offender rates presented in this issue for both the 2008–09 and 2009–10 reference periods are derived from Series B projections of the Aboriginal and Torres Strait Islander population from the ABS *Experimental Estimates and Projections, Aboriginal and Torres Strait Islander Australians, 1991 to 2021* (cat. no. 3238.0). These projections are based on data from the 2006 Census of Population and Housing and supersede the Aboriginal and Torres Strait Islander projections data used for the calculation of offender rates in the 2007–08 issue of the *Recorded Crime – Offenders, Selected states and territories* publication, which had been based on 2001 Census of Population and Housing information.

26 Series B is one of two main projection series (Series A and B) that have been published for the years 2007 to 2021. Both of these series assume an annual decline of 0.5% in fertility rates; an annual increase of 1% in paternity rates; constant interstate migration at levels observed in the 2006 Census; and zero net overseas migration with no arrivals and no departures. Two different assumptions were made about future Indigenous life expectancy at birth for Australia:

- in Series A, Indigenous life expectancy at birth will remain constant at 67.3 years for males and 73.0 years for females for the duration of the projection period; and
- in Series B, Indigenous life expectancy at birth will increase by 0.3 years per year for both males and females, reaching 72.1 years for males and 77.8 years for females by 2021. This equates to an increase in life expectancy at birth of 5 years over the 15 year projection period for both males and females.

27 Rates for the non-Indigenous population are calculated using the total ERP of persons aged 10 years and over for each state or territory minus the projected Indigenous population aged 10 years and over.

28 This publication presents data on Aboriginal and Torres Strait Islander offenders only for New South Wales, Queensland, South Australia and the Northern Territory for both 2008–09 and 2009–10. Based on an ABS assessment, Aboriginal and Torres Strait Islander data for offenders for other jurisdictions are not of sufficient quality for national reporting in 2009–10.

29 As the Indigenous status of an offender is based on self-identification by the individual who comes into contact with police, Indigenous identification is difficult to ascertain where police proceed by way of a summons, and/or a penalty/infringement notice which usually do not provide an opportunity for police to ask individuals to self-identify. The proportion of offenders proceeded against by police by way of a penalty notice during 2009–10 in New South Wales was 28%; in South Australia, 34%; and in the Northern Territory, 38%. In Queensland, less than 2% of offenders were proceeded against by way of a penalty notice.

30 To address the issue of high levels of Indigenous status "not stateds" due to the relatively high proportions of offenders proceeded against by a penalty notice, Indigenous status data in this publication for all four available states and territories exclude those offenders who are proceeded against by a penalty notice. The impacts on the overall proportion of "not stateds" for 2009–10 data are as follows:

- New South Wales decreases from 9% to 5%;
- Queensland remains constant at 10%;
- South Australia decreases from 41% to 11%; and
- Northern Territory decreases from 26% to 5%.

ABORIGINAL AND TORRES STRAIT ISLANDER OFFENDERS

ABORIGINAL AND TORRES	31 Note: the proportion of "not stated" values will vary by offence type.
STRAIT ISLANDER OFFENDERS continued	32 The use of penalty/infringement notices by police is most prevalent with public order, illicit drug, justice procedures, government security and operations, and miscellaneous offences. The removal those offenders who were primarily proceeded against with a penalty notice has resulted in reduced offender counts and rates for those four offence divisions, with the exception of Queensland. Total Aboriginal and Torres Strait Islander counts and rates will also be affected slightly due to the loss of some offender counts for those penalties where there was a known Indigenous status.
DATA COMPARABILITY	33 National offender statistics are compiled in order to maximise comparability across states and territories. The Recorded Crime – Offenders collection has been designed to facilitate comparisons of states and territories through the application of common national statistical standards and counting rules. However, some legislative and processing differences remain. The following information highlights those processes unique to a jurisdiction that may have had an impact on the data for this collection. This may include recording practices, legislation or policy to combat particular types of crime.
New South Wales	34 During 2008–09, Criminal Infringement Notices were implemented state-wide in New South Wales. In 2007–08, these notices were only trialled in 12 sites across New South Wales. As a result, non-court proceedings have increased.
	35 From December 2008, Official Warnings under the Young Offenders Act 1987 are recorded as Legal Actions (Warning YOA) with the use of lawpart codes that enable direct coding to ASOC. Data for 2008–09 includes Warnings YOA since December 2008. These methods were excluded prior to this period.
	36 Verbal Warning and Compliance Notice are two new non-court proceedings included for the first time in 2009–10. They relate mainly to licensing enforcement (liquor, security industry, firearms). The Verbal Warning is a less formal process which informs the person that some breach(es) of regulations need to be corrected; the Compliance Notice is a written warning of same with a stipulated time period within which the breach(es) must be corrected.
Victoria	37 Prior to this 2009–10 publication, data for most Victorian penalty/infringement notices were not available as these data are collected and held by a third party (not Victoria Police) and were unable to be matched with offender data maintained by Victoria Police. As such, in preceding publications Victoria reported a lower offender rate than most other jurisdictions for a number of offences. Offender counts and rates for Victoria and Australia were underestimated as a result. This data has now been supplied with respect to the 2008–09 and 2009–10 years, and has been included in this publication. Caution should be exercised when comparing this year's publication with previous versions. Victorian traffic offence data are also maintained by an external party and are not yet available.
	 38 The inclusion of the additional infringement notices resulted in an increase in the number of unique offenders in both 2008–09 (12,677) and 2009–10 (13,809). This has resulted in an upward shift in the offender rates for Victoria, both overall and by offence type. The offence types most significantly affected were theft, public order offences and miscellaneous offences, which increased as follows: Division 8 - Theft: an extra 1,548 offenders in 2008–09 and 2,126 in 2009–10 Division 13 - Public order offences: 2,653 in 2008–09 and 2,135 in 2009–10 Division 16 - Miscellaneous offences: 8,141 in 2008-09 and 9,196 in 2009–10.
	 Briston 10 - Miscellateous offences: 0,141 in 2000-09 and 9,190 in 2009–10. 39 A trial Infringement Notice Project commenced in Victoria Police in July 2008 following the introduction of the Infringements and Other Acts Amendment Act 2008. This Act lists a number of additional offences which are able to be dealt with by way of an infringement notice by police. In addition, police have the ability to issue new official

Victoria continued	 warning notices for most offences in the trial. This trial is for two years. The offences include the following: failure of a person who is drunk to leave a licensed premises when requested consuming or having liquor on unlicensed premises shop theft under \$600 wilful damage indecent / obscene language offensive behaviour. 40 The Crimes (Family Violence) Act was repealed on the 8th December 2008 and replaced by the Family Violence Protection Act which allows for easier and broader prosecution of family violence orders, with expected associated increases in the number of breaches (ASOC Division 15).
Queensland	 41 Indigenous status data for 2008–09 and 2009–10 is considered to meet quality requirements for publication. Indigenous status data for 2007–08 were not considered to have met the required quality standards and were not previously published. 42 For public order offences, in comparison to other states and territories Queensland Police make greater use of arrest, summons, cautions, and notices to appear as an action against an offender, and only limited use of infringement/penalty notices. This results in Queensland police proceedings data having the highest proportion of overall proceedings which are police-initiated court proceedings. 43 Queensland has a relatively high number of principal offences with an unknown status. This is due to the Queensland police offender system containing reported offence details which are quite broad in their description, and where this occurs the offence may be deemed too broad to code to ASOC, resulting in it being listed as an Unknown Offence within ASOC.
Western Australia	 44 Western Australia police utilise two separate offender recording systems for police purposes. The data for the Recorded Crime – Offenders collection is sourced from both systems. Data were successfully matched between the two systems to enable the production of offender counts and associated demographic and offence information. Data on police proceedings however could not be matched between these two systems resulting in an overestimate of the number of proceedings. Therefore, data about police proceedings are not published. This affects Tables 3.4 and 3.10 and has resulted in national data not being available for police proceedings. 45 In 2009–10, further improvements to the matching process for the two offender recording systems resulted in revisions to 2008–09 data and a reduction in the count of unique offenders for that year. These improvements did not extend to data on police proceedings.
South Australia	46 Caution should be exercised with counts of offenders and proceedings with a principal offence of illicit drugs for South Australia as the data may be overstated. Data relating to offenders issued with Cannabis Expitation Notices (CEN) are stored on a separate infringements database and this information cannot be linked to other databases that store information about offenders who were proceeded against by police. Offenders with CEN's are effectively assigned a principal offence of illicit drugs. As offenders cannot be linked across the databases, if an offender has committed an offence in addition to a CEN then that offender may be counted as two separate offenders (i.e. counted twice). Furthermore, due to quality issues with respect to the recording of Indigenous status, all observations relating to drug diversion proceedings for Illicit drug offences are recorded as having an Indigenous status of 'not stated'.

ABS • RECORDED CRIME - OFFENDERS • 4519.0 • 2009-10 55

South Australia continued	47 General Expiation Notices (GEN), usually issued for public order and justice offences, are also stored in an infringement database and cannot be linked with other police databases that contain information about offenders who were proceeded against by police. While the impact on the offender counts and the associated principal offence counts associated with GENs is likely to be less than the impact for CENs, an offender may be counted twice if the person has committed an offence in addition to the GEN.
	48 Both of the above impacts may overstate the total offender counts and rates for South Australia, as well as potentially affect the police proceedings count.
Tasmania	49 Public order offences increased from 2007–08 to 2008–09 due to the targeting of antisocial behaviour by Tasmania Police and new legislation in 2007 which expanded the areas of public spaces that were regulated in relation to "the consumption of legal substances in regulated spaces". Additional infringement notices and/or cautions were issued during this period. A further expansion of public spaces that were regulated during 2009–10 resulted in a further increase in public order offences.
	50 Additional infringement notices relating to a range of offences coded to ASOC Division 16 were made available during 2009–10 for both the 2008–09 and 2009–10 years. They included a range of regulatory fishing, recreational boating, and littering offences. In 2009–10, a change of focus in enforcing a range of different offences resulted in a reduction in the issuing of infringement notices for some offence types.
Northern Territory	51 The introduction of new legislation in 2007 in the Northern Territory resulted in an increase in the count of offenders with a principal offence of public order. This included the commencement of the Northern Territory Emergency Response (NTER) Act prohibiting alcohol in certain regions. New legislation implemented during 2008–09 targeting group criminal activities (i.e. riot and affray) also resulted in increased public order charges.
Australian Capital Territory	52 A number of policing strategies in the Australian Capital Territory has resulted in less people being proceeded against for breach of the peace or intoxication. Use of "move on" powers and "sobering up" shelters has contributed to a decline in public order offences from 2007–08.
	53 The issuing of Criminal Infringement Notices (CINs) was introduced on the 24th of December 2009. CINs can be issued for a range of public order offences. These offences are not currently recorded on the primary Australian Capital Territory police recording system and as a result Australian Capital Territory data may be understated.
REVISIONS	54 Revised data for 2008–09 was received from a number of jurisdictions during the preparation of this publication. Some revisions relate to the inclusion of previously unavailable data, and others relate to ongoing quality improvement work. Revisions which had a significant impact on the data were received for Victoria (refer to Explanatory Notes paragraphs 37–38), Western Australia (refer to Explanatory Notes paragraph 45), and Tasmania (refer to Explanatory Notes paragraph 45), and Tasmania (refer to Explanatory Notes paragraph 45). Other jurisdictions which recorded less significant revisions related to updated data and quality improvements were received from New South Wales, Northern Territory and the Australian Capital Territory.
COMPARISONS TO OTHER ABS DATA Recorded Crime - Victims	 55 There are strong links between victims and offenders recorded by police in their administrative systems as once a victim is recorded by police an investigation may ensue which could result, although not always, in an offender being proceeded against by police. However, a number of limitations exist between the Recorded Crime – Offenders collection and data from the Recorded Crime – Victims collection: data cannot be directly linked;

Recorded Crime - Victims continued	 counting units vary as the concept of a principal offence is not applied in the victims collection. Victims may be counted more than once if multiple offences reside in different ASOC divisions; the reference period used in the victims collection is based on a calendar year, while the offenders collection is based on a financial year; police may detect offending without a victim reporting a crime, or in instances of 'victimless' crimes, such as illicit drug offences or regulatory offences. These are excluded from the victims collection; and, statistics about victims of assault and sexual assault are not strictly comparable across the jurisdictions in the victims collection. As a result, comparisons should not be made using assault and sexual assault counts from both collections. For more information about the victims collection, refer to <i>Recorded Crime – Victims, Australia</i> (cat. no. 4510.0).
	56 Despite these differences broad comparisons can be made between the two collections.
CRIMINAL COURTS DATA	57 Data relating to the number of police-initiated court proceedings are not strictly comparable to the number of defendants sourced from the Criminal Courts collection. Not all court related actions initiated by police will proceed to a criminal court as police proceedings may be withdrawn or changed to other legal actions by police during the course of an investigation. Furthermore, a defendant appearing in a criminal court in Australia may be prosecuted via charges initiated by authorities other than police. There will also be lags between when the police initiate action via a court method of proceeding and when a criminal court finalises a defendants case. In most cases the offender counts should be higher than defendant counts, however this may not be the case for all offence types due to charges laid by other authorities. For more information about criminal courts see <i>Criminal Courts, Australia</i> (cat. no. 4513.0).
CONFIDENTIALITY	58 Table cells containing small values have been randomly adjusted to avoid releasing confidential information. Due to the randomisation process, totals may vary slightly across tables.
ADDITIONAL DATA	59 A standard set of additional tables containing state and territory equivalents of the tables in this publication is available on the ABS website. Special tabulations may be able to be produced on request to meet individual user requirements. For further information, contact the National Centre for Crime and Justice Statistics by email through <crime.justice@abs.gov.au> or the contact person listed on the front cover of this publication.</crime.justice@abs.gov.au>
RELATED PUBLICATIONS ABS publications	 60 Other ABS publications which may be of interest include: <i>Australian Demographic Statistics</i> (cat. no. 3101.0) – issued quarterly <i>Australian Social Trends</i> (cat. no. 4102.0) – issued quarterly <i>Australian Standard Offence Classification, 2008</i> (cat. no. 1234.0) – irregular <i>Conceptual Framework for Family and Domestic Violence</i> (cat. no. 4529) - single issue <i>Corrective Services, Australia</i> (cat. no. 4512.0) – issued quarterly <i>Crime Victimisation, Australia</i> (cat. no. 4530.0) – issued annually <i>Criminal Courts, Australia</i> (cat. no. 4513.0) – issued annually <i>Experimental Estimates and Projections, Aboriginal and Torres Strait Islander Australians, 1991 to 2021</i> (cat. no. 3238.0) – issued five yearly <i>Information Paper: National Information Development Plan for Crime and Justice Statistics 2005</i> (cat. no. 4520.0) – single issue <i>Information Paper: National Criminal Justice Statistical Framework</i> (cat. no. 4525.0) - single issue

 Measures of Australia's Progress (cat. no. 1370.0) – issued biennially National Offence Index, 2009 (cat. no. 1234.0.55.001) – irregular Personal Safety Survey (cat. no. 4906.0) – irregular Prisoners in Australia (cat. no. 4517.0) – issued annually Year Book Australia (cat. no. 1301.0) – biennial
61 Current publications and other products released by the ABS are available from the ABS website <http: www.abs.gov.au="">. The ABS website includes a Release Calendar detailing products to be released in the next six months. The National Centre for Crime and Justice Statistics within the ABS releases <i>Crime and Justice News</i> (cat. no. 4500.0), an annual newsletter that is published on the ABS website. The National Centre for Crime and Justice Statistics can be contacted by email <crime.justice@abs.gov.au>.</crime.justice@abs.gov.au></http:>
 62 Non-ABS sources which may be of interest include: Australian Crime Commission, Australian Illicit Drug Report Australian Federal Police, Annual Report Australian Institute of Criminology, List of Publications Crime Research Centre, University of Western Australia, Crime and Justice Statistics for Western Australia New South Wales Bureau of Crime Statistics and Research, New South Wales Recorded Crime Statistics Office of Crime Prevention, Northern Territory Government, Northern Territory Quarterly Crime and Justice Statistics Office of Crime Statistics and Research, South Australia, Crime and Justice in South Australia Queensland Police Service, Statistical Review Steering Committee for the Review of Government Service Provision, Report on Government Services South Australian Police Department, Statistical Review Annual Report Tasmanian Department of Police and Public Safety, Annual Report Victoria Police, Crime Statistics.
 ABS Australian Bureau of Statistics ACT Australian Capital Territory ALSTP Australian Federal Police ASOC Australian Standard Offence Classification Australia Australia Catalogue number Catalogue number estimated resident population NCCJS National Centre for Crime and Justice Statistics, Australian Bureau of Statistics NCSU National Crime Statistics Unit NOI National Offence Index NSW New South Wales Northern Territory Queensland South Australia Tasmania

WA Western Australia

APPENDIX 1 LIST OF SUPPLEMENTARY DATA CUBES

STATE AND TERRITORY DETAIL	The following supplementary data cubes are available free from the ABS website:
All states	1. Offenders, Principal offence by states and territories, 2008–09
	2. Offenders, Principal offence by states and territories, 2009–10
	3. Offenders, Sex by states and territories, 2008–09 to 2009–10
	4. Offenders, Age by states and territories, 2008–09
	5. Offenders, Age by states and territories, 2009–10
	6. Offenders, Sex and number of times proceeded against by police by selected states and territories, 2008–09 to 2009–10
	7. Youth offenders, Age by states and territories, 2008–09 to 2009–10
	8. Youth offenders, Principal offence by states and territories, 2008–09
	9. Youth offenders, Principal offence by states and territories, 2009–10
	10. Selected offenders, Principal offence and Indigenous status by selected states and territories, 2008–09
	11. Selected offenders, Principal offence and Indigenous status by selected states and territories, 2009–10
	12. Selected offenders, Age and Indigenous status by selected states and territories, 2008–09
	13. Selected offenders, Age and Indigenous status by selected states and territories, 2009–10
	14. Selected offenders, Sex, number of times proceeded against by police and Indigenous status by selected states and territories, 2008–09
	15. Selected offenders, Sex, number of times proceeded against by police and Indigenous status by selected states and territories, 2009–10
State specific	16. Offenders, Age by selected principal offence, 2008–09
	17. Offenders, Age by selected principal offence, 2009–10
	18. Offenders, Age by Number of times proceeded against by police, 2008–09 to 2009–10
	19. Youth offenders, Age by sex, 2008–09 to 2009–10
	20. Youth offenders, Sex and age by number of times proceeded against by police, 2008–09 to 2009–10
	21. Selected offenders, Sex and age by Indigenous status, 2008–09 to 2009–10
	22. Selected offenders, Sex and number of times proceeded against by police by Indigenous status, 2008–09 to 2009–10
	23. Police proceedings, Principal offence by method of proceeding, 2008–09 to 2009–10
All states- additional tables	24. Youth offenders, Age and sex by states and territories, 2008–09
	25. Youth offenders, Age and sex by states and territories, 2009–10

APPENDIX 2

METHOD OF PROCEEDING CLASSIFICATION

Code	Method of proceeding
100 110 120 190	Court action, not further defined Charge and bail/remand Charge and summons Other court action, not elsewhere classified
200 210 220 230 240 250 290	Non-court action, not further defined Informal caution or informal warning Formal caution or formal warning Conference Counselling (includes drug diversion schemes) Penalty notices Other non-court action, not elsewhere classified
999	Not stated

.

APPENDIX 3

AUSTRALIAN STANDARD OFFENCE CLASSIFICATION (2008)

Division/Subdivision/Group Code 01 Homicide and related offences 011 Murder 0111 Murder 012 Attempted murder 0121 Attempted murder 013 Manslaughter and driving causing death 0131 Manslaughter 0132 Driving causing death 02 Acts intended to cause injury 021 Assault 0211 Serious assault resulting in injury 0212 Serious assault not resulting in injury 0213 Common assault 029 Other acts intended to cause injury 0291 Stalking 0299 Other acts intended to cause injury, nec Sexual assault and related offences 03 031 Sexual assault 0311 Aggravated sexual assault 0312 Non-aggravated sexual assault 032 Non-assaultive sexual offences 0321 Non-assaultive sexual offences against a child 0322 Child pornography offences 0323 Sexual servitude offences 0329 Non-assaultive sexual offences, nec 04 Dangerous or negligent acts endangering persons 041 Dangerous or negligent operation of a vehicle 0411 Driving under the influence of alcohol or other substance 0412 Dangerous or negligent operation (driving) of a vehicle 049 Other dangerous or negligent acts endangering persons 0491 Neglect or ill-treatment of persons under care 0499 Other dangerous or negligent acts endangering persons, nec 05 Abduction, harassment and other offences against the person Abduction and kidnapping 051 0511 Abduction and kidnapping Deprivation of liberty/false imprisonment 052 0521 Deprivation of liberty/false imprisonment 053 Harassment and threatening behaviour 0531 Harassment and private nuisance 0532 Threatening behaviour 06 Robbery, extortion and related offences 061 Robbery Aggravated robbery 0611 0612 Non-aggravated robbery Blackmail and extortion 062 0621 Blackmail and extortion 07 Unlawful entry with intent/burglary, break and enter 071 Unlawful entry with intent/burglary, break and enter 0711 Unlawful entry with intent/burglary, break and enter

APPENDIX 3 • AUSTRALIAN STANDARD OFFENCE CLASSIFICATION (2008)

08	Theft and related offences
081	Motor vehicle theft and related offences
0811	Theft of a motor vehicle
0812	Illegal use of a motor vehicle
0813	Theft of motor vehicle parts or contents
082	Theft (except motor vehicles)
0821	Theft from a person (excluding by force)
0822	Theft of intellectual property
0823	Theft from retail premises
0829	Theft (except motor vehicles), nec
083	Receive or handle proceeds of crime
0831	Receive or handle proceeds of crime
084	Illegal use of property (except motor vehicles)
0841	Illegal use of property (except motor vehicles)
09	Fraud, deception and related offences
091	Obtain benefit by deception
0911	Obtain benefit by deception
092	Forgery and counterfeiting
0921	Counterfeiting of currency
0922	Forgery of documents
0923	Possess equipment to make false/illegal instrument
093	Deceptive business/government practices
0931	Fraudulent trade practices
0932	Misrepresentation of professional status
0933	Illegal non-fraudulent trade practices
099	Other fraud and deception offences
0991	Dishonest conversion
0999	Other fraud and deception offences, nec
10	Illicit drug offences
101	Import or export illicit drugs
1011	Import illicit drugs
1012	Export illicit drugs
102	Deal or traffic in illicit drugs
1021	Deal or traffic in illicit drugs - commercial quantity
1022	Deal or traffic in illicit drugs - non-commercial quantity
103	Manufacture or cultivate illicit drugs
1031	Manufacture illicit drugs
1032	Cultivate illicit drugs
104	Possess and/or use illicit drugs
1041	Possess illicit drugs
1042	Use illicit drugs
109	Other illicit drug offences
1099	Other illicit drug offences, nec
11 111 1111 1112 1112 1119	Prohibited and regulated weapons and explosives offences Prohibited weapons/explosives offences Import or export prohibited weapons/explosives Sell, possess and/or use prohibited weapons/explosives Prohibited weapons/explosives offences, nec
112	Regulated weapons/explosives offences
1121	Unlawfully obtain or possess regulated weapons/explosives
1122	Misuse of regulated weapons/explosives
1123	Deal or traffic regulated weapons/explosives offences
1129	Regulated weapons/explosives offences, nec
12 121 1211 1212 1212 1219	Property damage and environmental pollution Property damage Property damage by fire or explosion Graffiti Property damage, nec

APPENDIX 3 • AUSTRALIAN STANDARD OFFENCE CLASSIFICATION (2008)

12	Property damage and environmental pollution cont.				
122	Environmental pollution				
1221	Air pollution offences				
1222	Water pollution offences				
1223	Noise pollution offences				
1224	Soil pollution offences				
1229	Environmental pollution, nec				
13	Public order offences				
131	Disorderly conduct				
1311	Trespass				
1312	Criminal intent				
1313	Riot and affray				
1319	Disorderly conduct, nec				
132	Regulated public order offences				
1321	Betting and gambling offences				
1322	Liquor and tobacco offences				
1323	Censorship offences				
1324	Prostitution offences				
1325	Offences against public order sexual standards				
1326	Consumption of legal substances in regulated spaces				
1329	Regulated public order offences, nec				
133	Offensive conduct				
1331	Offensive language				
1332	Offensive behaviour				
1333	Vilify or incite hatred on racial, cultural, religious or ethnic grounds				
1334	Cruelty to animals				
14	Traffic and vehicle regulatory offences				
141	Driver Licence offences				
1411	Drive while licence disqualified or suspended				
1412	Drive without a licence				
1419	Driver licence offences, nec				
142	Vehicle registration and roadworthiness offences				
1421	Registration offences				
1422	Roadworthiness offences				
143	Regulatory driving offences				
1431	Exceed the prescribed content of alcohol or other substance limit				
1432	Exceed the legal speed limit				
1433	Parking offences				
1439	Regulatory driving offences, nec				
144	Pedestrian offences				
1441	Pedestrian offences				
15	Offences against justice procedures, government security and government operations				
151	Breach of custodial order offences				
1511	Escape custody offences				
1512	Breach of home detention				
1513	Breach of suspended sentence				
152	Breach of community-based orders				
1521	Breach of community service order				
1522	Breach of parole				
1523	Breach of bail				
1524	Breach of bond - probation				
1525	Breach of bond - other				
1529	Breach of community-based order, nec				
153	Breach of violence and non-violence orders				
1531	Breach of violence order				
1532	Breach of non-violence order				
154	Offences against government operations				
1541	Resist or hinder government official (excluding police officer, justice official or government security officer)				
1542	Bribery involving government officials				
1543	Immigration offences				
1549	Offences against government operations, nec				

APPENDIX 3 • AUSTRALIAN STANDARD OFFENCE CLASSIFICATION (2008)

15 Offences against justice procedures, government security and government operations cont. 155 Offences against government security Resist or hinder government officer concerned with government security 1551 1559 Offences against government security, nec 156 Offences against justice procedures 1561 Subvert the course of justice 1562 Resist or hinder police officer or justice official 1563 Prison regulation offences 1569 Offences against justice procedures, nec 16 Miscellaneous offences 161 Defamation, libel and privacy offences 1611 Defamation and libel 1612 Offences against privacy 162 Public health and safety offences 1621 Sanitation offences 1622 Disease prevention offences 1623 Occupational health and safety offences 1624 Transport regulation offences 1625 Dangerous substances offences 1626 Licit drug offences 1629 Public health and safety offences, nec 163 Commercial/industry/financial regulation 1631 Commercial/industry/financial regulation 169 Other miscellaneous offences 1691 Environemental regulation offences Bribery excluding government officials 1692 1693 Quarantine offences 1694 Import/export regulations 1695 Procure or commit illegal abortion 1699 Other miscellaneous offences, nec

64 ABS • RECORDED CRIME - OFFENDERS • 4519.0 • 2009-10

GLOSSARY

Abduction, harassment and other offences against the person	Acts intended to threaten or harass, or acts that unlawfully deprive another person of their freedom of movement, that are against that person's will or against the will of any parent, guardian or other person having lawful custody or care of that person. This offence category is a Division of ASOC which includes the following Subdivisions: Abduction and kidnapping (051), Deprivation of liberty/false imprisonment (052), and Harassment and threatening behaviour (053).
Acts intended to cause injury	Acts, excluding attempted murder and those resulting in death, which are intended to cause non-fatal injury or harm to another person and where there is no sexual or acquisitive element. This is a Division of ASOC which includes the following Subdivisions: Assault (021) and Other acts intended to cause injury (029).
Age	Age is calculated at the earliest date a person was proceeded against by police during the reference period.
Australian Standard Offence Classification (ASOC)	The ASOC is a hierarchical classification developed by the ABS for use in the collection and publication of crime and justice statistics. It provides a classificatory framework for the comparison of statistics on offences across Australia. Within the classificatory structure of ASOC, divisions represent the broadest categories of offences. The subdivision and group levels provide increasingly detailed dissections of the broad categories. The 2008 version of ASOC is used to classify offence data within this publication. For further information refer to <i>Australian Standard Offence Classification</i> , <i>2008</i> (cat. no. 1234.0).
Dangerous or negligent acts endangering persons	Dangerous or negligent acts which, though not intended to cause harm, actually or potentially result in injury to oneself or another person. This is a Division of ASOC which includes the following Subdivisions: Dangerous or negligent operation of a vehicle (041) and Other dangerous or negligent acts endangering persons (049). Data relating to Subdivision 041 are not included in this publication.
Fraud, deception and related offences	Offences involving a dishonest act or omission carried out with the purpose of deceiving to obtain a benefit. This is a Division of ASOC which includes the following Subdivisions: Obtain benefit by deception (091), Forgery and counterfeiting (092), Deceptive business/government practices (093), and Other fraud and deception offences (099).
Homicide and related offences	Unlawfully kill, attempt to unlawfully kill or conspiracy to kill another person. This is a Division of ASOC which includes the following Subdivisions: Murder (011), Attempted murder (012), and Manslaughter and driving causing death (013).
Illicit drug offences	The possessing, selling, dealing or trafficking, importing or exporting, manufacturing or cultivating of drugs or other substances prohibited under legislation. This is a Division of ASOC which includes the following Subdivisions: Import or export illicit drugs (101), Deal or traffic in illicit drugs (102), Manufacture or cultivate illicit drugs (103), Possess and/or use illicit drugs (104) and Other illicit drug offences (109).
Indigenous	An offender who identifies as being of Aboriginal or Torres Strait Islander origin, or both, on at least one occasion that they are proceeded against by police during the reference period.
Method of proceeding	The method of proceeding describes the type of legal action (court or non court) initiated by police against a person as a result of an investigation of an offence(s). For details of the classification hierarchy, refer to Appendix 2.

GLOSSARY

Miscellaneous offences	Offences involving the breach of statutory rules or regulations governing activities that are <i>prima facie</i> legal, where such offences are not explicitly dealt with under any other Division of ASOC. This is a Division of ASOC which includes the following Subdivisions: Defamation, libel and privacy offences (161), Public health and safety offences (162), Commercial/industry/financial regulation (163) and Other miscellaneous offences (169).
National Offence Index (NOI)	The National Offence Index is a seriousness ranking of the ASOC codes and is used to determine a principal offence where a person is proceeded against for more than one offence type. Offences are allocated a ranking and the highest ranking offence (i.e. the offence closest to 1) is selected as the principal offence. The 2009 version of the NOI has been used for this publication.
Non-Indigenous	Offenders who identify as neither Aboriginal nor Torres Strait Islander origin.
Not stated Indigenous status	Indigenous status of the offenders is not able to be identified, therefore status is unknown.
Offence	Any act or omission by a person or persons for which a penalty could be imposed by the Australian legal system.
Offences against justice procedures, government security and government operations	An act or omission that is deemed to be prejudicial to the effective carrying out of justice procedures or any government operations. This includes general government operations as well as those specifically concerned with maintaining government security. This is a Division of ASOC which includes the following Subdivisions: Breach of custodial order offences (151), Breach of community-based orders (152), Breach of violence and non-violence orders (153), Offences against government operations (154), Offences against government security (155), and Offences against justice procedures (156). Breach of bail offences (ASOC group 1523) are excluded from the data in this publication.
Offender	A person aged 10 years or over who is proceeded against and recorded by police for one or more criminal offences. An offender is only counted once during the reference period irrespective of the number of offences committed or the number of separate occasions that police proceeded against that offender.
Offender rates	Offender rates are expressed as the number of offenders per 100,000 of the relevant Estimated Resident Population (ERP). See paragraphs 22 to 24 of the Explanatory Notes.
Police proceeding	A proceeding is a legal action initiated against an alleged offender for an offence(s). Police proceedings represent a count for each separate occasion on which police initiate a legal action against an offender. Each proceeding is classified to a principal offence and principal method of proceeding. It does not represent a count of offences.
Police proceedings - court actions	A type of legal action initiated by police against an offender. Court actions largely comprise the laying of charges against an alleged offender that must be answered in court. Offenders may be taken into custody, granted bail or issued with a summons for these charges pending an appearance in court.
Police proceedings - non-court actions	A type of legal action initiated by police against an offender. Non-court actions comprise legal actions such as informal or formal cautions/warnings, conferencing, counselling such as drug diversionary schemes, or the issuing of penalty or infringement notices, which do not require an appearance in court.
Principal method of proceeding	The main legal action (court or non-court) initiated by police for an offender based on the hierarchy of the Method of Proceeding Classification (see Appendix 2).
Principal offence	The offence category, based on ASOC (2008), that describes the most serious offence type that a person has been proceeded against by police during the reference period. The principal offence is determined by the rankings in the NOI (see National Offence Index).
Prohibited and regulated weapons and explosives offences	Offences involving prohibited or regulated weapons and explosives. This is a Division of ASOC which includes the following Subdivisions: Prohibited weapons/explosives offences (111) and Regulated weapons/explosives offences (112).

Property damage and environmental pollution	The wilful and unlawful destruction, damage or defacement of public or private property, or the pollution of property or a definable entity held in common by the community. This is a Division of ASOC which includes the following Subdivisions: Property damage (121) and Environmental pollution (122).
Public order offences	Offences involving personal conduct that involves, or may lead to, a breach of public order or decency, or that is indicative of criminal intent, or that is otherwise regulated or prohibited on moral or ethical grounds. In general these offences do not involve a specific victim or victims; however some offences, such as offensive language and offensive behaviour, may be directed towards a single victim. This is a Division of ASOC which includes the following Subdivisions: Disorderly conduct (131), Regulated public order offences (132), and Offensive conduct (133).
Robbery, extortion and related offences	Acts intended to unlawfully gain money, property or any other thing of value from, or to cause detriment to, another person by using the threat of force or any other coercive measure. This is a Division of ASOC which includes the following Subdivisions: Robbery (061) and Blackmail and extortion (062).
Sexual assault and related offences	Acts, or intent of acts, of a sexual nature against another person, which are non-consensual or where consent is proscribed. This offence category is a Division of ASOC which includes the following Subdivisions: Sexual assault (031) and Non-assaultive sexual offences (032).
Theft and related offences	The unlawful taking or obtaining of money or goods, not involving the use of force, threat of force or violence, coercion or deception, with the intent to permanently or temporarily deprive the owner or possessor of the use of the money or goods, or the receiving or handling of money or goods obtained unlawfully. This is a Division of ASOC which includes the following Subdivisions: Motor vehicle theft and related offences (081), Theft (except motor vehicles) (082), Receive or handle proceeds of crime (083) and Illegal use of property (except motor vehicles) (084).
Traffic and vehicle regulatory offences	Offences relating to vehicles and most forms of road traffic, including offences pertaining to licensing, motor vehicle registration, roadworthiness or use of vehicles, bicycle offences and pedestrian offences. This is a regulatory Division of ASOC which includes the following Subdivisions: Driving licence offences (141), Vehicle registration and roadworthiness offences (142), Regulatory driving offences (143) and Pedestrian offences (144). Data for this Division are not presented in this publication.
Unlawful entry with intent/burglary, break and enter	The unlawful entry of a structure with the intent to commit an offence, where the entry is either forced or unforced. This is a Division of ASOC which includes the following Subdivision: Unlawful entry with intent/burglary, break and enter (071).
Youth offenders	Alleged offenders aged 10 to 19 years proceeded against by police during the reference period.

FOR MORE INFORMATION .

INTERNET	www.abs.gov.au	the ABS website is the best place for
INTERNET	data from our pub	lications and information about the ABS.

INFORMATION AND REFERRAL SERVICE

	Our consultants can help you access the full range of information published by the ABS that is available free of charge from our website. Information tailored to your needs can also be requested as a 'user pays' service. Specialists are on hand to help you with analytical or methodological advice.
PHONE	1300 135 070
EMAIL	client.services@abs.gov.au
FAX	1300 135 211
POST	Client Services, ABS, GPO Box 796, Sydney NSW 2001

FREE ACCESS TO STATISTICS

All statistics on the ABS website can be downloaded free of charge.

WEB ADDRESS www.abs.gov.au