

2002 - 03

page

# PRIVATE HEALTH ESTABLISHMENTS

FREE STANDING DAY HOSPITAL FACILITIES DATA REPORT

EMBARGO: 11.30AM (CANBERRA TIME) MON 22 NOV 2004

## CONTENTS

Notoc	2
NULES	 <i>∠</i>

#### TABLES

List of Tables	 	 	• • • • •	 3
Private free-standing day hospital facilities	 	 		 4

#### INQUIRIES

 For further information about these and related statistics, contact the National Information and Referral Service on 1300 135 070 or Andrew Cumpsty on Brisbane (07) 3222 6374.

# NOTES

ABOUT THE PUBLICATION	This Special Data Series publication presents details on Private Free-standing Day Hospital Facilities from the 2002–2003 national census of private hospitals.
	The 2002–2003 national census of private hospitals used two forms to collect data: PHE1 for private acute and psychiatric hospitals and PHE2 for free-standing day hospital facilities. A copy of the relevant collection form can be provided on request. The form contains definitions which may help you with the interpretation of the data in the tables.
	Please note that in each table title, a reference to the relevant question number on the collection form is shown in brackets.
	State level data has been provided, where possible, for New South Wales, Victoria, Queensland and Balance.
	In most tables, data has been rounded. This rounding can cause totals to be different to the combine values of the data shown in the table.
	The associated publications, <i>Private Hospitals, Australia, 2002–2003</i> (cat. no. 4390.0), released 22 Septemer 2004 (\$23.00) and <i>Private Health Establishments, Private Acute and Psychiatric Hospitals Data Report 2002–2003</i> (cat. no. 4390.0.40.001) released 21 November 2004 (\$505.00) can be obtained by contacting any ABS office.
	Please contact Andrew Cumpsty (1800 806 415) if you would like to find out more about the tables provided herewith or the associated publications.
ABBREVIATIONS	ABS Australian Bureau of Statistics
	ACHS Australian Council on Healthcare Standards
	AIHW Australian Institute of Health and Welfare
	AN-DRG Diagnosis Related Groups
	ICD-10-AM International Statistical Classification of Diseases and Related Health Problems, 10th Revision, Australian Modification
	ICD-9-CM International Classification of Diseases, 9th Revision, Clinical Modification
	PHEC Private Health Establishments Collection

Dennis Trewin Australian Statistician

### LIST OF TABLES

#### page

#### PRIVATE HEALTH ESTABLISHMENTS COLLECTION, SPECIAL DATA SERIES, 2002-2003

#### SERIES 2 - FREE-STANDING DAY HOSPITAL FACILITIES

1	Operating theatres
2	Procedure rooms
3	Sessions and time used
4	Beds/chairs available7
5	Specialised services
6	Full-time equivalent staff9
7	Recurrent expenditure 11
8	Period contract services, Australia 13
9	Gross capital expenditure 14
10	Election status
11	Payment type 16
12	Separations, Age and sex 17
13	Principal diagnosis 19
14	Major diagnostic category 22
15	Procedures

OPERATING THEATRES(a): (Q9)-2002-2003

	Hospitals	Theatres
	no.	no.
NEW SOUTH WALE	S	
Hospitals with operating theatres numbering		
1 2 +	45 21	45 48
Total	66	93
VICTORIA		
Hospitals with operating theatres numbering 1	16	16
1 2 +	10	21
Total	26	37
	• • • • • • • •	
QUEENSLAND		
Hospitals with operating theatres numbering	45	45
1 2 +	15 11	15 28
Total	26	43
	• • • • • • • •	
BALANCE		
Hospitals with operating theatres numbering 1	23	23
1 2 +	23 10	23 21
Total	33	44
AUSTRALIA	• • • • • • • •	
Hospitals with operating theatres numbering 1	99	99
2 +	52	118
Total	151	217
(a) Details are far the week ended 20 lune		

(a) Details are for the week ended 30 June.

# PROCEDURE ROOMS(a): (Q9)-2002-2003

	Hospitals	Rooms
	no.	no.
NEW SOUTH WALES		
Hospitals with procedure rooms numbering		
1 2 +	27 17	27 51
Z + Total	44	78
VICTORIA		
Hospitals with procedure rooms numbering		
1	29	29
2 +	11	23
Total	40	52
QUEENSLAND		
Hospitals with procedure rooms numbering		
1	21	21
2 + Total	6 27	13 34
rotar	21	54
BALANCE		
Hospitals with procedure rooms numbering		
1	17	17
2 + Total	3 20	7 24
, otal	20	24
AUSTRALIA		• • • • • •
Hospitals with procedure rooms numbering		
1	94	94
2 +	37	94
Total	131	188
		• • • • • •

(a) Details are for the week ended 30 June.

	Operating theatres	Procedure rooms
NEW SOUT	H WALE	S
Number of sessions Time used (hours)	413 1 658	318 1 670
VICTO	DRIA	
Number of sessions Time used (hours)	146 692	188 808
QUEENS	SLAND	
Number of sessions Time used (hours)	239 846	117 501
BALA	NCE	
Number of sessions Time used (hours)	179 686	89 358
AUSTF	RALIA	
Number of sessions Time used (hours)	977 3 881	712 3 336
	• • • • • • •	

(a) Details are for the week ended 30 June.



## BEDS/CHAIRS AVAILABLE(a): (Q11)-2002-2003

	Hospitals	Beds/chairs
	no.	no.
NEW SOUTH WA	LES	
Hospitals with beds/chairs numbering		
0–5 beds	36	107
6–8 beds	28	191
over 9 beds	33	489
Total	97	787
VICTORIA		
Hospitals with beds/chairs numbering 0–5 beds	18	65
6–8 beds	23	155
over 9 beds	15	184
Total	56	404
• • • • • • • • • • • • • • • • • • • •		
QUEENSLAND	2	
Hospitals with beds/chairs numbering		
0–5 beds	10	31
6–8 beds	15	101
over 9 beds	19	292
Total	44	424
BALANCE		
Hospitals with beds/chairs numbering		
0–5 beds	21	65
6–8 beds	11	76
over 9 beds	10	154
Total	42	295
AUSTRALIA		• • • • • • • • •
Hospitals with beds/chairs numbering 0–5 beds	85	069
0–5 beds 6–8 beds	85 77	268 523
over 9 beds	77	1 119
Total	239	1 910

(a) Available beds/chairs (average for the year).

. . . . . .

#### NUMBER OF HOSPITALS OFFERING SPECIALISED SERVICES

. . . . . . . . . . . . . . . . . . .

	New				
	South Wales	Victoria	Queenaland	Balance	Australia
	wates	victoria	Queensland	Balarice	Australia
	no.	no.	no.	no.	no.
• • • • • • • • • • • • • • • • • • • •					
Cosmetic surgery	23	11	10	10	54
Endoscopy					
Bronchoscopy	np	_	_	np	11
Colonoscopy	41	34	17	8	100
Cystoscopy	11	5	np	np	21
Gastroscopy	42	34	16	7	99
Other	6	—	np	np	10
ENT	15	4	5	6	30
General surgical	24	9	8	6	47
Gynaecology	23	8	10	4	45
IVF/assisted reproduction	8	np	6	np	17
Interventional radiology	np	_	—	np	np
Oncology	5	np	np	—	9
Ophthalmic	40	10	17	11	78
Oral/dental	23	9	13	9	54
Orthopaedic	13	np	5	np	23
Paediatric	13	np	np	np	18
Plastic/hand	21	11	9	13	54
Renal dialysis	3	np	np	np	9
Urology	10	np	5	np	20
Therapeutic anaesthesia	3	np	_	np	np
Other specialised services	25	9	13	6	53
Total(a)	98	56	44	42	240

— nil or rounded to zero (including null cells)

np not available for publication but included in totals where applicable, unless otherwise indicated

(a) Many hospitals offer more than one category of specialised service and so are counted on more than one row.

#### FULL-TIME EQUIVALENT STAFF: (Q14)-2002-2003

Number of Number hospitals of staff NEW SOUTH WALES Salaried medical officers 15 23 Registered nurses(a) 98 359 Enrolled nurses 80 51 Student nurses np np Other personal care staff(b) np np 34 22 Diagnostic and health professionals 38 62 Administrative and clerical staff 264 94 Domestic staff 19 12 Other staff 5 5 98 Total 839 VICTORIA Salaried medical officers 9 6 Registered nurses(a) 139 51 Enrolled nurses 28 49 Student nurses np np Trainee/pupil nurses np np Other personal care staff(b) 8 7 Diagnostic and health professionals 6 5 Administrative and clerical staff 53 105 Domestic staff 15 7 Other staff np np Total 56 320 QUEENSLAND Salaried medical officers 5 6 Registered nurses(a) 44 245 Enrolled nurses 46 29 Student nurses np np Student nurses--Trainee/pupil nurses--Other personal care staff(b)13Diagnostic and health professionals7Administrative and clerical staff42The staff14 19 12 176 Domestic staff 14 11 Other staff np np Total 44 520 BALANCE Salaried medical officers 7 14 41 Registered nurses(a) 126 Enrolled nurses 25 24 Student nurses \_ \_ Trainee/pupil nurses \_ Other personal care staff(b) 13 15 
 Diagnostic and health professionals
 5

 Administrative and clerical staff
 41
 3 88 5 Domestic staff 11 Other staff 7 3 Total 42 276 — nil or rounded to zero (including null cells) np not available for publication but included in totals where applicable, unless otherwise indicated

 Including nurse administrators, nurse educators and other registered nurses.

(b) Including other nursing staff, orderlies and porters.



. . . . . . . .

#### FULL-TIME EQUIVALENT STAFF: (Q14)-2002-2003 continued

Number Number of hospitals of staff AUSTRALIA Salaried medical officers 36 49 234 133 869 Registered nurses(a) Enrolled nurses 199 Student nurses np np Trainee/pupil nurses np np Other personal care staff(b) 56 75 Diagnostic and health professionals Administrative and clerical staff Domestic staff 56 82 230 633 Domestic staff 59 34 13 Other staff 19 Total 240 1 955

np not available for publication but included in totals where applicable, unless otherwise indicated

 (a) Including nurse administrators, nurse educators and other registered nurses.

(b) Including other nursing staff, orderlies and porters.

Total separation \$000 NEW SOUTH WALES Wages and salaries including on-costs 46 868 286.	re er on \$ .4
pi Total separation \$'000 NEW SOUTH WALES Wages and salaries including on-costs 46 868 286.	er 5n \$ .4
Total separation \$000 NEW SOUTH WALES Wages and salaries including on-costs 46 868 286.	900 \$ .4 .6
NEW SOUTH WALES Wages and salaries including on-costs 46 868 286.	.4
Wages and salaries including on-costs 46 868 286.	6
	6
	6
Drug, medical and surgical supplies 24 162 147.	
Surgically implanted prostheses and homograft items 3 158 19.	3
Food supplies 544 3.	3
Fuel, light and power 890 5.	4
Other domestic services 558 3.	4
Repairs and maintenance2 05612.	
Administrative expenses 22 394 136.	
Interest payments 1 623 9.	
Depreciation         5 386         32.           Contract services         7 226         44.	
Other recurrent expenditure 879 5.	
Total         116 442         711.	
VICTORIA	
Wages and salaries including on-costs 16 328 154.	2
Drug, medical and surgical supplies 7 130 67.	3
	р
	p
Fuel, light and power4514.Other domestic services2482.	
Repairs and maintenance 963 9.	
Administrative expenses 6 666 63.	
Interest payments 423 4.	
Depreciation 1 313 12.	4
Contract services 3 310 31.	3
Other recurrent expenditure 80 0.	8
Total 38 318 361.	9
QUEENSLAND	•
Wages and salaries including on-costs 26 339 193.	1
Drug, medical and surgical supplies 13 220 96.	
Surgically implanted prostheses and homograft items 3 207 23.	
Food supplies 323 2.	4
Fuel, light and power 638 4.	7
Other domestic services 273 2.	0
Repairs and maintenance1 0197.	
Administrative expenses 10 659 78.	
Interest payments 1 045 7.	
Depreciation2 31617.Contract services4 48032.	
Other recurrent expenditure 148 1.	
Total 64 213 470.	
np not available for publication but included in totals where applicable, unless otherwis	е

indicated

		Average recurrent expenditure
	Total	per separation
	\$'000	\$
BALANCE		
Wages and salaries including on-costs	14 811	225.3
Drug, medical and surgical supplies	6 836	104.0
Surgically implanted prostheses and homograft items	np	np
Food supplies	np	np
Fuel, light and power	394	6.0
Other domestic services	32	0.5
Repairs and maintenance	797	12.1
Administrative expenses	5 655	86.0
Interest payments	225	3.4
Depreciation	2 150	32.7
Contract services	2 816	42.8
Other recurrent expenditure	75	1.1
Total	35 051	533.2
	• • • • • • • •	
AUSTRALIA		
Wages and salaries including on-costs	104 346	221.2
Drug, medical and surgical supplies	51 349	108.9
Surgically implanted prostheses and homograft items	8 031	17.0
Food supplies	1 230	2.6
Fuel, light and power	2 374	5.0
Other domestic services	1 110	2.4
Repairs and maintenance	4 835	10.3
Administrative expenses	45 374	96.2
Interest payments	3 316	7.0
Depreciation	11 165	23.7
Contract services	17 832	37.8
Other recurrent expenditure	1 182	2.5
Total	254 024	538.6

np not available for publication but included in totals where applicable, unless otherwise indicated

	Hospitals	Contract expenditure
	no.	\$'000
• • • • • • • • • • • • • • • • • • • •		
Type of service		
Laundry	178	2 831
Cleaning	191	2 268
Waste disposal	175	790
Catering	58	465
Building maintenance	92	838
Plant and equipment maintenance	129	2 713
Medical and allied health professionals	46	4 108
Management of services	18	1 225
Security	125	319
Information technology	125	1 057
Other	35	1 218
Total	227	17 832
••••••		

(a) Dissection by States not available due to confidentiality constraints.

	Hospitals	Gross capital expenditure
	no.	\$'000
NEW SOUTH	H WALES	
Land	_	_
Buildings and building services Constructions (other than	12	1 849
buildings)	np	np
Information technology	35	591
Major medical equipment Transport	40 np	9 120 np
Other equipment	38	1 653
Intangible assets	np	np
Other	5	54
Total	63	13 420
VICTO	RIA	
Land	_	_
Buildings and building	0	4 700
services Constructions (other than	9	1 706
buildings)	np	np
Information technology	26	357
Major medical equipment	21	1 452
Transport Other equipment	np 14	np 382
Other equipment Intangible assets	14 np	np
Other	np	np
Total	33	3 935
QUEENS	LAND	
Land	_	_
Buildings and building services	np	np
Constructions (other than buildings)		
Information technology	np 23	np 740
Major medical equipment	23	1 263
Transport	5	244
Other equipment	20	360
Intangible assets Other	np np	np np
Total	37	3 332
	57	5 552
BALAN	ICE	
Land		_
Buildings and building services	np	np
Constructions (other than		
buildings)	np	np
Information technology	19	436
Major medical equipment Transport	14 np	1 100 np
Other equipment	11p 20	484
Intangible assets	np	np
Other	np	np
Total	33	2 846
	••••	• • • • • • • • •
<ul> <li>— nil or rounded to zero (incl</li> </ul>	uding null ce	ells)

nil or rounded to zero (including null cells)

np not available for publication but included in totals where applicable, unless otherwise indicated

## GROSS CAPITAL EXPENDITURE: (Q20)-2002-2003 continued

	Hospitals	Gross capital expenditure
	no.	\$'000
AUSTR	ALIA	
Land	_	_
Buildings and building		
services	34	4 791
Constructions (other than		
buildings)	3	11
Information technology	103	2 124
Major medical equipment	98	12 935
Transport	9	310
Other equipment	92	2 879
Intangible assets	10	160
Other	10	324
Total	166	23 533
• • • • • • • • • • • • • • • • • • • •	•••••	• • • • • • • • •

— nil or rounded to zero (including null cells)



. . . . . .

## ELECTION STATUS, Australia(a): (Q24)-2002-2003

	Hospitals	Separations
	no.	no.
• • • • • • • • • • • • •	• • • • • • • •	
Public patients	18	7 517
Private patients	240	464 161
Total	240	471 678
• • • • • • • • • • • • •	• • • • • • • •	

(a) Dissection by States not available due to confidentiality constraints.



# PAYMENT TYPE: (Q27)-2002-2003

	New South	Viete vie	Quesendend	Deleves	A
	Wales	Victoria	Queensland	Balance	Australia
	'000	'000'	'000'	'000'	'000
• • • • • • • • • • • • • • • • • •				• • • • • • • • •	
Separations					
Self-paying patients	44.5	40.7	34.8	9.4	129.4
All other patients	119.2	65.2	101.5	56.3	342.2
Total	163.7	105.9	136.4	65.7	471.7
• • • • • • • • • • • • • • • • • •					

np not available for publication but included in totals where applicable, unless otherwise indicated

(a) Including sex not stated

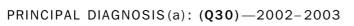
. . . . . . . . .

#### SEPARATIONS, Age & Sex: (Q28)-2002-2003 continued

Males Females Persons(a) no. no. no. BALANCE Age group (years) 20 Less than 1 np np np np 436 479 1\_4 493 5–14 4364791 8963 1801 7583 564 915 15–24 5 076 25–34 5 322 3 282 5 087 3 622 4 935 35–44 6 904 45–54 10 022 10 415 55–64 4 772 5 643 5 793 5 752 1 257 5 697 5 964 1 458 np 11 490 65–74 75–84 11 716 2 715 85 and over Not stated np np 30 882 34 780 np Total 65 735 . . . . . . . . . . . . . . . . AUSTRALIA Age group (years) np np 1 747 np 883 Less than 1 1 238 1–4 2 985 5–14 3 183 8 890 6 182 2 999 26 820 15–24 35 710 25–34 13 294 35 909 49 203 35–44 22 413 39 161 61 574 45–54 34 082 41 024 75 106 39 417 44 265 55–64 83 682 65–74 38 175 39 116 77 291 75–84 30 971 34 169 65 140 6 772 5 164 85 and over 11 936 Not stated np 1 986 np Total 198 175 271 568 471 678 

np not available for publication but included in totals where applicable, unless otherwise indicated

(a) Including sex not stated

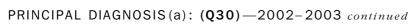


	Hospitals	Separations
	no.	%
NEW SOUTH WALES	• • • • • • •	
	50	
Certain infectious and parasitic diseases	53	0.4
Neoplasms	75	10.1
Diseases of the blood and blood-forming organs	43 52	1.0 0.7
Endocrine, nutritional and metabolic diseases Mental and behavioural disorders		
Diseases of the	np	np
Nervous system	38	2.3
Eve and adnexa	55	13.6
Ear and mastoid process	31	0.7
Circulatory system	51	5.4
Respiratory system	27	0.8
Digestive system	58	24.8
Skin and subcutaneous tissue	61	2.1
Musculoskeletal system and connective tissue	52	3.3
Genitourinary system	42	3.2
Pregnancy, childbirth and the puerperium	np	np
Certain conditions originating in the perinatal period	np	np
Congenital malformations, deformations and chromosomal abnormalities	46	0.4
Symptoms, signs and abnormal clinical and laboratory findings	40 55	5.6
njury, poisoning and certain other consequences of external causes	62	0.6
Factors influencing health status and contact with health services	84	19.4
-		
Total	98	100.0
VICTORIA		
Certain infectious and parasitic diseases	22	0.4
Veoplasms	40	6.6
Diseases of the blood and blood-forming organs	32	1.2
Endocrine, nutritional and metabolic diseases	15	0.2
Mental and behavioural disorders	np	np
Diseases of the		
Nervous system	14	0.2
Eye and adnexa	19	9.4
Ear and mastoid process	7	0.1
Circulatory system	31	3.3
Respiratory system	7	0.1
Digestive system	38	41.2
Skin and subcutaneous tissue	24	2.2
Musculoskeletal system and connective tissue	17	0.7
Genitourinary system	17	0.5
Programmy shildhirth and the numericum	np	np
Pregnancy, childbirth and the puerperium	np	np
Certain conditions originating in the perinatal period		0.1
	16	
Certain conditions originating in the perinatal period	16 36	10.2
Certain conditions originating in the perinatal period Congenital malformations, deformations and chromosomal abnormalities Symptoms, signs and abnormal clinical and laboratory findings Injury, poisoning and certain other consequences of external causes		10.2 0.7
Certain conditions originating in the perinatal period Congenital malformations, deformations and chromosomal abnormalities Symptoms, signs and abnormal clinical and laboratory findings	36	
Certain conditions originating in the perinatal period Congenital malformations, deformations and chromosomal abnormalities Symptoms, signs and abnormal clinical and laboratory findings Injury, poisoning and certain other consequences of external causes	36 13	0.7

np not available for publication but included in totals where applicable, unless otherwise indicated

. . . . . . .

(a) Based on the International Statistical Classification of Diseases and Related Health Problems, 10th Revision - Australian Modification (ICD-10-AM).

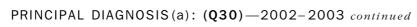


	Hospitals	Separations
	no.	%
QUEENSLAND	• • • • • • • •	
Certain infectious and parasitic diseases	25	0.2
Neoplasms	36	12.8
Diseases of the blood and blood-forming organs	21	1.3
Endocrine, nutritional and metabolic diseases Mental and behavioural disorders	26	1.6
Diseases of the	np	np
Nervous system	18	0.6
Eye and adnexa	22	14.3
Ear and mastoid process	11	0.5
Circulatory system	25	1.1
Respiratory system	16	0.8
Digestive system	30	20.2 2.2
Skin and subcutaneous tissue Musculoskeletal system and connective tissue	30 24	2.2
Genitourinary system	24	2.3
	14	7.3
Pregnancy, childbirth and the puerperium Certain conditions originating in the perinatal period	np	7.3 np
Congenital malformations, deformations and chromosomal abnormalities	26	0.3
Symptoms, signs and abnormal clinical and laboratory findings	23	4.0
Injury, poisoning and certain other consequences of external causes	26	0.7
Factors influencing health status and contact with health services	38	28.0
Total	44	100.0
		• • • • • • • • •
BALANCE		
Certain infectious and parasitic diseases	21	0.1
Neoplasms	29	15.4
Diseases of the blood and blood-forming organs	10	0.3
Endocrine, nutritional and metabolic diseases Mental and behavioural disorders	18	1.4
Diseases of the	np	np
Nervous system	19	0.9
Eye and adnexa	20	17.4
Ear and mastoid process	14	0.9
Circulatory system	14	1.0
Respiratory system	7	0.3
Digestive system	22	17.3
Skin and subcutaneous tissue Musculoskeletal system and connective tissue	21 17	3.3 3.7
Genitourinary system	17	1.0
Pregnancy, childbirth and the puerperium	np	np
Certain conditions originating in the perinatal period		···P
Congenital malformations, deformations and chromosomal abnormalities	21	0.2
Symptoms, signs and abnormal clinical and laboratory findings	23	2.3
Injury, poisoning and certain other consequences of external causes	22	1.1
Factors influencing health status and contact with health services	29	29.6
Total	42	100.0
	• • • • • • • •	

— nil or rounded to zero (including null cells)

np not available for publication but included in totals where applicable, unless otherwise indicated

(a) Based on the International Statistical Classification of Diseases and Related Health Problems, 10th Revision - Australian Modification (ICD-10-AM).



	Hospitals	Separations
	no.	%
AUSTRALIA	)	
Certain infectious and parasitic diseases Neoplasms Diseases of the blood and blood-forming organs Endocrine, nutritional and metabolic diseases Mental and behavioural disorders Diseases of the Nervous system Eye and adnexa Ear and mastoid process Circulatory system Respiratory system Digestive system Skin and subcutaneous tissue Musculoskeletal system and connective tissue Genitourinary system	121 180 106 111 np 89 116 63 121 57 148 136 110 95	0.3 10.8 1.0 0.9 np 1.1 13.4 0.6 3.1 0.6 26.1 2.3 2.3 2.0
Pregnancy, childbirth and the puerperium Certain conditions originating in the perinatal period Congenital malformations, deformations and chromosomal abnormalities Symptoms, signs and abnormal clinical and laboratory findings Injury, poisoning and certain other consequences of external causes Factors influencing health status and contact with health services	55 np 109 137 123 191	7.5 np 0.3 5.7 0.7 21.3
Total	240	100.0

np not available for publication but included in totals where applicable, unless otherwise indicated

. . . . . . . . .

(a) Based on the International Statistical Classification of Diseases and Related Health Problems, 10th Revision - Australian Modification (ICD-10-AM).



# MAJOR DIAGNOSTIC CATEGORY(a): (Q31)-2002-2003

	Hospitals	Separation
	no.	ç
NEW SOUTH WALES		
Diseases and disorders of the		
Nervous system	47 59	0. 14.
Eye Ear, nose, mouth and throat	59 49	14. 6.1
Respiratory system	np	n
Circulatory system	52	3.
Digestive system	52	30.
Hepatobiliary system and pancreas	24	0.:
Musculoskeletal system and connective tissue Skin, subcutaneous tissue and breast	59 67	3. 8.
Endocrine, nutritional and metabolic diseases and disorders	48	0.:
Diseases and disorders of the		
Kidney and urinary tract	24	4.
Male reproductive system	33 34	0.8 6.4
Female reproductive system		
Pregnancy, childbirth and puerperium	24	5.9
Newborns and other neonates Diseases and disorders of the blood and blood-forming organs	np 49	nı 1.0
Neoplastic disorders	43	4.0
Infectious and parasitic diseases	27	0.:
Mental diseases and disorders	10	_
Alcohol/drug use and alcohol/drug induced organic mental disorders	-	_
Injuries, poisoning and toxic effects of drugs Burns	39 np	0.: nj
Factors influencing health status and other contact with health services	70	6.0
Error DRG's	16	0.0
Pre-MDC	—	-
Total	98	100.
Diseases and disorders of the		
Nervous system	13	0.:
Nervous system Eye	21	9.8
Nervous system Eye Ear, nose, mouth and throat		9.8 3.1
Nervous system Eye	21 18	
Nervous system Eye Ear, nose, mouth and throat Respiratory system Circulatory system Digestive system	21 18 10 22 35	9.8 3.1 —
Nervous system Eye Ear, nose, mouth and throat Respiratory system Circulatory system Digestive system Hepatobiliary system and pancreas	21 18 10 22 35 6	9. 3.: 0.: 53.:
Nervous system Eye Ear, nose, mouth and throat Respiratory system Circulatory system Digestive system Hepatobiliary system and pancreas Musculoskeletal system and connective tissue	21 18 10 22 35 6 17	9.4 3.: 0.3 53.4 –
Nervous system Eye Ear, nose, mouth and throat Respiratory system Circulatory system Digestive system Hepatobiliary system and pancreas Musculoskeletal system and connective tissue Skin, subcutaneous tissue and breast	21 18 10 22 35 6 17 26	9.3 3.: 0.: 53.4 1.: 6
Nervous system Eye Ear, nose, mouth and throat Respiratory system Circulatory system Digestive system Hepatobiliary system and pancreas Musculoskeletal system and connective tissue Skin, subcutaneous tissue and breast Endocrine, nutritional and metabolic diseases and disorders	21 18 10 22 35 6 17	9.4 3.: 0.3 53.4 –
Nervous system Eye Ear, nose, mouth and throat Respiratory system Circulatory system Digestive system Hepatobiliary system and pancreas Musculoskeletal system and connective tissue Skin, subcutaneous tissue and breast	21 18 10 22 35 6 17 26	9.3 3.: 0.: 53.4 1.: 6
Nervous system Eye Ear, nose, mouth and throat Respiratory system Circulatory system Digestive system Hepatobiliary system and pancreas Musculoskeletal system and connective tissue Skin, subcutaneous tissue and breast Endocrine, nutritional and metabolic diseases and disorders Diseases and disorders of the Kidney and urinary tract Male reproductive system	21 18 10 22 35 6 17 26 32 np 11	9.4 3  0.: 53.4 - 1.: 6.4 0 0
Nervous system Eye Ear, nose, mouth and throat Respiratory system Circulatory system Digestive system Hepatobiliary system and pancreas Musculoskeletal system and connective tissue Skin, subcutaneous tissue and breast Endocrine, nutritional and metabolic diseases and disorders Diseases and disorders of the Kidney and urinary tract	21 18 10 22 35 6 17 26 32 np	9.4 3  0.: 53.4 - 1.: 6.4 0 0
Nervous system Eye Ear, nose, mouth and throat Respiratory system Circulatory system Digestive system Hepatobiliary system and pancreas Musculoskeletal system and connective tissue Skin, subcutaneous tissue and breast Endocrine, nutritional and metabolic diseases and disorders Diseases and disorders of the Kidney and urinary tract Male reproductive system Female reproductive system Pregnancy, childbirth and puerperium	21 18 10 22 35 6 17 26 32 np 11	9.3 3 - 0.3 53.4 - 1 6.4 0.4 0.4 0.4 0.4 0.4
Nervous system Eye Ear, nose, mouth and throat Respiratory system Circulatory system Digestive system Hepatobiliary system and pancreas Musculoskeletal system and connective tissue Skin, subcutaneous tissue and breast Endocrine, nutritional and metabolic diseases and disorders Diseases and disorders of the Kidney and urinary tract Male reproductive system Female reproductive system Pregnancy, childbirth and puerperium Newborns and other neonates	21 18 10 22 35 6 17 26 32 np 11 10 9 np	9.3 3 - 0.3 53.4 - 1.3 6.4 0.4 0.4 0.4 0.4 0.4 0.4 0.4 0.4 0.4 0
Nervous system Eye Ear, nose, mouth and throat Respiratory system Circulatory system Digestive system Hepatobiliary system and pancreas Musculoskeletal system and connective tissue Skin, subcutaneous tissue and breast Endocrine, nutritional and metabolic diseases and disorders Diseases and disorders of the Kidney and urinary tract Male reproductive system Female reproductive system Pregnancy, childbirth and puerperium Newborns and other neonates Diseases and disorders of the blood and blood-forming organs	21 18 10 22 35 6 17 26 32 np 11 10 9 np 32	9.3 3 - 0.3 53.3 - 1 6.4 0. 0. 0. 12.3 nµ 1
Nervous system Eye Ear, nose, mouth and throat Respiratory system Circulatory system Digestive system Hepatobiliary system and pancreas Musculoskeletal system and connective tissue Skin, subcutaneous tissue and breast Endocrine, nutritional and metabolic diseases and disorders Diseases and disorders of the Kidney and urinary tract Male reproductive system Female reproductive system Pregnancy, childbirth and puerperium Newborns and other neonates Diseases and disorders of the blood and blood-forming organs Neoplastic disorders	21 18 10 22 35 6 17 26 32 np 11 10 9 np	9.3 3 - 0.3 53.3 - 1 6.4 0.4 0.4 0.4 0.4 0.4 12.4 nj 1.1 -
Nervous system Eye Ear, nose, mouth and throat Respiratory system Circulatory system Digestive system Hepatobiliary system and pancreas Musculoskeletal system and connective tissue Skin, subcutaneous tissue and breast Endocrine, nutritional and metabolic diseases and disorders Diseases and disorders of the Kidney and urinary tract Male reproductive system Female reproductive system Pregnancy, childbirth and puerperium Newborns and other neonates Diseases and disorders of the blood and blood-forming organs	21 18 10 22 35 6 17 26 32 7 11 10 9 np 32 8	9.3 3 - 0.3 53.3 - 1 6.4 0. 0. 0. 12.3 nµ 1
Nervous system Eye Ear, nose, mouth and throat Respiratory system Circulatory system Digestive system Hepatobiliary system and pancreas Musculoskeletal system and connective tissue Skin, subcutaneous tissue and breast Endocrine, nutritional and metabolic diseases and disorders Diseases and disorders of the Kidney and urinary tract Male reproductive system Female reproductive system Pregnancy, childbirth and puerperium Newborns and other neonates Diseases and disorders of the blood and blood-forming organs Neoplastic disorders Infectious and parasitic diseases Mental diseases and disorders Alcohol/drug use and alcohol/drug induced organic mental disorders	21 18 10 22 35 6 17 26 32 np 11 10 9 np 32 8 11 np -	9.3 3 - 0.3 53.3 - 1 6 0 0 12.3 12 11 1 0 0 12 11 1 0
Nervous system Eye Ear, nose, mouth and throat Respiratory system Circulatory system Digestive system Hepatobiliary system and pancreas Musculoskeletal system and connective tissue Skin, subcutaneous tissue and breast Endocrine, nutritional and metabolic diseases and disorders Diseases and disorders of the Kidney and urinary tract Male reproductive system Female reproductive system Pregnancy, childbirth and puerperium Newborns and other neonates Diseases and disorders of the blood and blood-forming organs Neoplastic disorders Infectious and parasitic diseases Mental diseases and disorders Alcohol/drug use and alcohol/drug induced organic mental disorders Injuries, poisoning and toxic effects of drugs	21 18 10 22 35 6 17 26 32 np 11 10 9 np 32 8 11 np - 10	9.3 3 - 0.3 53.3 - 1 6 0 0 12.3 11 1 0 0 12 0 0 0
Nervous system Eye Ear, nose, mouth and throat Respiratory system Circulatory system Digestive system Hepatobiliary system and pancreas Musculoskeletal system and connective tissue Skin, subcutaneous tissue and breast Endocrine, nutritional and metabolic diseases and disorders Diseases and disorders of the Kidney and urinary tract Male reproductive system Female reproductive system Pregnancy, childbirth and puerperium Newborns and other neonates Diseases and disorders of the blood and blood-forming organs Neoplastic disorders Infectious and parasitic diseases Mental diseases and disorders Alcohol/drug use and alcohol/drug induced organic mental disorders Injuries, poisoning and toxic effects of drugs Burns	21 18 10 22 35 6 17 26 32 np 11 10 9 np 32 8 11 np - 10 np	9.3 3 - 0 53.4 - 1 6. 0. 0. 12 0. 12 1. 0 0. 12 n   1 0 0. 0. 12 1. 1. 0. 0.
Nervous system Eye Ear, nose, mouth and throat Respiratory system Circulatory system Digestive system Hepatobiliary system and pancreas Musculoskeletal system and connective tissue Skin, subcutaneous tissue and breast Endocrine, nutritional and metabolic diseases and disorders Diseases and disorders of the Kidney and urinary tract Male reproductive system Female reproductive system Pregnancy, childbirth and puerperium Newborns and other neonates Diseases and disorders of the blood and blood-forming organs Neoplastic disorders Infectious and parasitic diseases Mental diseases and disorders Alcohol/drug use and alcohol/drug induced organic mental disorders Injuries, poisoning and toxic effects of drugs Burns Factors influencing health status and other contact with health services	21 18 10 22 35 6 17 26 32 np 11 10 9 np 32 8 11 np - 10 np 33	9,4 3 - 0 53,4 - 1 6. 0 0 12 1 1 - 0 0 12 n   1 - 0 0 n   - 0 7
Nervous system Eye Ear, nose, mouth and throat Respiratory system Circulatory system Digestive system Hepatobiliary system and pancreas Musculoskeletal system and connective tissue Skin, subcutaneous tissue and breast Endocrine, nutritional and metabolic diseases and disorders Diseases and disorders of the Kidney and urinary tract Male reproductive system Female reproductive system Pregnancy, childbirth and puerperium Newborns and other neonates Diseases and disorders of the blood and blood-forming organs Neoplastic disorders Infectious and parasitic diseases Mental diseases and disorders Alcohol/drug use and alcohol/drug induced organic mental disorders Injuries, poisoning and toxic effects of drugs Burns	21 18 10 22 35 6 17 26 32 np 11 10 9 np 32 8 11 np - 10 np	9.3 3 - 0 53.4 - 1 6. 0. 0. 12 0. 12 1. 0 0. 12 n   1 0 0. 0. 12 1. 1. 0. 0.
Nervous system Eye Ear, nose, mouth and throat Respiratory system Circulatory system Digestive system Hepatobiliary system and pancreas Musculoskeletal system and connective tissue Skin, subcutaneous tissue and breast Endocrine, nutritional and metabolic diseases and disorders Diseases and disorders of the Kidney and urinary tract Male reproductive system Female reproductive system Pregnancy, childbirth and puerperium Newborns and other neonates Diseases and disorders of the blood and blood-forming organs Neoplastic disorders Infectious and parasitic diseases Mental diseases and disorders Alcohol/drug use and alcohol/drug induced organic mental disorders Injuries, poisoning and toxic effects of drugs Burns Factors influencing health status and other contact with health services Error DRG's	21 18 10 22 35 6 17 26 32 np 11 10 9 np 32 8 11 np - 10 np 33 20	9,4 3 - 0 53,4 - 1 6. 0 0 12 1,1 - 0 0 0 1,1 - 0 0 1,1 - 0 0 0 0 0 0 0 0 0
Nervous system Eye Ear, nose, mouth and throat Respiratory system Circulatory system Digestive system Hepatobiliary system and pancreas Musculoskeletal system and connective tissue Skin, subcutaneous tissue and breast Endocrine, nutritional and metabolic diseases and disorders Diseases and disorders of the Kidney and urinary tract Male reproductive system Female reproductive system Pregnancy, childbirth and puerperium Newborns and other neonates Diseases and disorders of the blood and blood-forming organs Neoplastic disorders Infectious and parasitic diseases Mental diseases and disorders Alcohol/drug use and alcohol/drug induced organic mental disorders Injuries, poisoning and toxic effects of drugs Burns Factors influencing health status and other contact with health services Error DRG's Pre-MDC	21 18 10 22 35 6 17 26 32 np 11 10 9 np 32 8 11 np 32 8 11 np 32 5 6 5 6 17 26 32 5 5 6 17 26 32 5 5 5 6 17 26 32 5 5 6 17 26 32 5 5 6 17 26 32 5 5 5 6 17 26 32 5 5 5 6 17 26 32 5 5 5 6 17 26 32 5 5 5 5 5 5 5 5 5 5 5 5 5	9.3 3 - 0.3 53.4 - 1.3 6 0 0 12 n <sub>1</sub> 1.3 - 0 0 12 n <sub>1</sub> 1.3 - 0 0 1.1 - 0 0 1.2 - 0 0 0 1.2 - 0 0 0 0 0 0 0
Nervous system Eye Ear, nose, mouth and throat Respiratory system Digestive system Hepatobiliary system and pancreas Musculoskeletal system and connective tissue Skin, subcutaneous tissue and breast Endocrine, nutritional and metabolic diseases and disorders Diseases and disorders of the Kidney and urinary tract Male reproductive system Female reproductive system Pregnancy, childbirth and puerperium Newborns and other neonates Diseases and disorders of the blood and blood-forming organs Neoplastic disorders Infectious and parasitic diseases Mental diseases and disorders Alcohol/drug use and alcohol/drug induced organic mental disorders Injuries, poisoning and toxic effects of drugs Burns Factors influencing health status and other contact with health services Error DRG's Pre-MDC Total	21 18 10 22 35 6 17 26 32 np 11 10 9 np 32 8 11 np 32 8 11 np 32 5 6 5 6 17 26 32 5 5 6 17 26 32 5 5 5 6 17 26 32 5 5 6 17 26 32 5 5 6 17 26 32 5 5 5 6 17 26 32 5 5 5 6 17 26 32 5 5 5 6 17 26 32 5 5 5 5 5 5 5 5 5 5 5 5 5	9.3 3 - 0.3 53.4 - 1.3 6 0 0 12 n <sub>1</sub> 1.3 - 0 0 12 n <sub>1</sub> 1.3 - 0 0 1.1 - 0 0 1.2 - 0 0 0 1.2 - 0 0 0 0 0 0 0



Hospitals Separations no. % OUEENSLAND Diseases and disorders of the Nervous system 23 1.5 23 15.5 Eve Ear, nose, mouth and throat 26 5.9 Respiratory system 14 0.1 Circulatory system 22 0.2 Digestive system 23 23.0 Hepatobiliary system and pancreas 13 0.2 Musculoskeletal system and connective tissue 23 2.1 Skin, subcutaneous tissue and breast 33 8.4 Endocrine, nutritional and metabolic diseases and disorders 21 0.9 Diseases and disorders of the Kidney and urinary tract 15 1.6 Male reproductive system 19 0.6 Female reproductive system 25 4.6 Pregnancy, childbirth and puerperium 14 7.3 Newborns and other neonates np np Diseases and disorders of the blood and blood-forming organs 24 1.6 Neoplastic disorders np np Infectious and parasitic diseases 16 Mental diseases and disorders 5 Alcohol/drug use and alcohol/drug induced organic mental disorders \_ \_ Injuries, poisoning and toxic effects of drugs 23 0.3 Burns np np Factors influencing health status and other contact with health services 32 5.1 Error DRG's 18 0.1 Pre-MDC Total 44 100.0 BALANCE Diseases and disorders of the Nervous system 18 5.5 Eye 20 19.5 Ear, nose, mouth and throat 23 9.1 Respiratory system np np Circulatory system 12 0.1 Digestive system 11 13.2 Hepatobiliary system and pancreas np np Musculoskeletal system and connective tissue 18 4.4 Skin, subcutaneous tissue and breast 22 14.4 Endocrine, nutritional and metabolic diseases and disorders 12 0.2 Diseases and disorders of the Kidney and urinary tract np np Male reproductive system 10 1.1 Female reproductive system 12 2.0 Pregnancy, childbirth and puerperium np np Newborns and other neonates np np Diseases and disorders of the blood and blood-forming organs 11 0.2 Neoplastic disorders np np Infectious and parasitic diseases 7 Mental diseases and disorders np np Alcohol/drug use and alcohol/drug induced organic mental disorders Injuries, poisoning and toxic effects of drugs 20 0.4 Burns 5 Factors influencing health status and other contact with health services 1.3 13 Error DRG's 12 0.2 Pre-MDC \_\_\_\_ Total 42 100.0 

— nil or rounded to zero (including null cells)

np not available for publication but included in totals where applicable, unless otherwise indicated

(a) Major diagnostic category per AR-DRG Version 4.2.



#### MAJOR DIAGNOSTIC CATEGORY(a): (Q31)-2002-2003 continued

Hospitals Separations no. % AUSTRALIA Diseases and disorders of the Nervous system 101 1.5 123 14.5 Eye Ear, nose, mouth and throat 116 5.8 Respiratory system 56 0.7 Circulatory system 108 1.4 Digestive system 121 31.0 Hepatobiliary system and pancreas np np Musculoskeletal system and connective tissue 117 2.7 Skin, subcutaneous tissue and breast 148 8.8 Endocrine, nutritional and metabolic diseases and disorders 113 0.5 Diseases and disorders of the Kidney and urinary tract 53 5.8 Male reproductive system 73 0.7 Female reproductive system 81 3.9 Pregnancy, childbirth and puerperium np np Newborns and other neonates np np Diseases and disorders of the blood and blood-forming organs 116 1.1 Neoplastic disorders 83 7.8 Infectious and parasitic diseases 61 0.1 Mental diseases and disorders 22 \_ Alcohol/drug use and alcohol/drug induced organic mental disorders \_ \_ Injuries, poisoning and toxic effects of drugs 92 0.2 Burns 9 Factors influencing health status and other contact with health services 5.4 148 Error DRG's 66 0.3 Pre-MDC \_ Total 240 100.0 

— nil or rounded to zero (including null cells)

np not available for publication but included in totals where applicable, unless otherwise indicated

(a) Major diagnostic category per AR-DRG Version 4.2.

. . . . . . .

## PROCEDURES(a): (Q33)-2002-2003

. . . . . . . . . . . . . . . . . . .

	Hospitals	Separation
	no.	
NEW SOUTH WALES		
Procedures on		
Nervous system	32	1.
Endocrine system	np	n _
Eye and adnexa	54	7.
Ear and mastoid process	20 39	0. 1.
Nose, mouth and pharynx		
Dental services	27	5.
Procedures on	19	0.
Respiratory system Cardiovascular system	19 46	0. 3.
Blood and blood-forming organs	40 20	0.
Digestive system	52	22.
Urinary system	23	2.
Male genital organs	30	0.
Gynaecological procedures	33	7.
Obstetric procedures	8	
Procedures on musculoskeletal system	53	1.
Dermatological and plastic procedures	61	8.
Procedures on breast	29	0.
Chemotherapeutic and radiation oncology procedures	np	n
Non-invasive, cognitive and interventions nec	86	35.
Imaging services	np	n
Total	98	100.
VICTORIA		
Procedures on		
Nervous system	13	0.
Endocrine system		-
Eye and adnexa	20	7.
Ear and mastoid process	np	n
Nose, mouth and pharynx	12	0.
Dental services	9	3.
Procedures on	Ū	0.
Respiratory system	np	n
Cardiovascular system	12	0.
Blood and blood-forming organs	np	n
Digestive system	36	39.
Urinary system	7	1.
Male genital organs	11	0.
Gynaecological procedures	11	7.
Obstetric procedures	np	n
Procedures on musculoskeletal system	16	0.
Dermatological and plastic procedures	24	6.
Procedures on breast	11	0.
Chemotherapeutic and radiation oncology procedures	6	0. 21
Non-invasive, cognitive and interventions nec Imaging services	38	31.
		-
Total	56	100.
• • • • • • • • • • • • • • • • • • • •	• • • • • • • •	
<ul> <li>nil or rounded to zero (including null cells)</li> </ul>		
np not available for publication but included in totals where	applicable, ur	niess otherw

np not available for publication but included in totals where applicable, unless otherwise indicated

(a) Based on the International Statistical Classification of Diseases and Related Health Problems, 10th Revision - Australian Modification (ICD-10-AM).

Hospitals Separations no. % QUEENSLAND Procedures on Nervous system 18 0.6 Endocrine system 20 Eye and adnexa 8.1 Ear and mastoid process 8 0.3 Nose, mouth and pharynx 18 1.1 Dental services 14 41 Procedures on Respiratory system np np Cardiovascular system 21 0.3 Blood and blood-forming organs np np Digestive system 23 14.9 Urinary system 11 0.9 Male genital organs 14 0.2 Gynaecological procedures 17 5.9 Obstetric procedures np np Procedures on musculoskeletal system 18 1.1 Dermatological and plastic procedures 29 7.7 Procedures on breast 10 0.6 Chemotherapeutic and radiation oncology procedures np np Non-invasive, cognitive and interventions nec 40 46.4 Imaging services np np Total 44 100.0 BALANCE Procedures on Nervous system 13 0.6 Endocrine system Eye and adnexa 19 12.1 Ear and mastoid process np np Nose, mouth and pharynx 17 1.2 6.9 Dental services 9 Procedures on Respiratory system np np Cardiovascular system 19 0.1 Blood and blood-forming organs 4 Digestive system 15 13.3 Urinary system np np Male genital organs 8 1.1 Gynaecological procedures 8 3.5 Obstetric procedures \_ Procedures on musculoskeletal system 16 4.0 Dermatological and plastic procedures 25 12.4 Procedures on breast 8 0.1 Chemotherapeutic and radiation oncology procedures 25 29.8 Non-invasive, cognitive and interventions nec Imaging services np np Total 42 100.0 nil or rounded to zero (including null cells)

np not available for publication but included in totals where applicable, unless otherwise indicated

(a) Based on the International Statistical Classification of Diseases and Related Health Problems, 10th Revision - Australian Modification (ICD-10-AM).

. . . . . . . . .

	Hospitals	Separations
	no.	%
AUSTRALIA		
Procedures on		
Nervous system	76	0.8
Endocrine system	np	np
Eye and adnexa	113	8.0
Ear and mastoid process	39	0.3
Nose, mouth and pharynx	86	0.9
Dental services Procedures on	59	4.6
Respiratory system	28	0.1
Cardiovascular system	98	1.4
Blood and blood-forming organs	38	0.3
Digestive system	126	22.4
Urinary system	np	np
Male genital organs	63	0.4
Gynaecological procedures	69	6.3
Obstetric procedures	13	_
Procedures on musculoskeletal system	103	1.6
Dermatological and plastic procedures	139	8.4
Procedures on breast	58	0.3
Chemotherapeutic and radiation oncology procedures	25	3.2
Non-invasive, cognitive and interventions nec	189	37.5
Imaging services	np	np
Total	240	100.0
<ul> <li>— nil or rounded to zero (including null cells)</li> </ul>		

not available for publication but included in totals where applicable, unless otherwise np indicated

(a) Based on the International Statistical Classification of Diseases and Related Health Problems, 10th Revision - Australian Modification (ICD-10-AM).

## FOR MORE INFORMATION .

INTERNET	<b>www.abs.gov.au</b> the ABS web site is the best place to start for access to summary data from our latest publications, information about the ABS, advice about upcoming releases, our catalogue, and Australia Now—a statistical profile.
LIBRARY	A range of ABS publications is available from public and tertiary libraries Australia-wide. Contact your nearest library to determine whether it has the ABS statistics you require, or visit our web site for a list of libraries.
CPI INFOLINE	For current and historical Consumer Price Index data, call 1902 981 074 (call cost 77c per minute).
DIAL-A-STATISTIC	For the latest figures for National Accounts, Balance of Payments, Labour Force, Average Weekly Earnings, Estimated Resident Population and the Consumer Price Index call 1900 986 400 (call cost 77c per minute).

#### **INFORMATION SERVICE**

	Data already published that can be provided within five minutes will be free of charge. Our information consultants can also help you to access the full range of ABS information—ABS user pays services can be tailored to your needs, time frame and budget. Publications may be purchased. Specialists are on hand to help you with analytical or methodological advice.
PHONE	1300 135 070
EMAIL	client.services@abs.gov.au
FAX	1300 135 211
POST	Client Services, ABS, GPO Box 796, Sydney NSW 2001

## WHY NOT SUBSCRIBE?

. . . . . . . . . . . . .

	ABS subscription services provide regular, convenient and prompt deliveries of selected ABS publications and products as they are released. Email delivery of monthly and quarterly publications is available.
PHONE	1300 366 323
EMAIL	subscriptions@abs.gov.au
FAX	(03) 9615 7848
POST	Subscription Services, ABS, GPO Box 2796Y, Melbourne Vic 3001



RRP \$200.00

. . . . . . . . . . . . . . . . . . .