COMMONWEALTH BUREAU OF CENSUS AND STATISTICS, CANBERRA.

OFFICIAL

YEAR BOOK

OF THE

COMMONWEALTH OF AUSTRALIA

No. 27.—1934.

Prepared under Instructions from The Honorable the Treasurer,

BY

E. T. MCPHEE, COMMONWEALTH STATISTICIAN.



By Authority:

L. F. JOHNSTON, COMMONWEALTH GOVERNMENT PRINTER, CANBERRA. 1C.S. No. 599.1—2278.

(Wholly set up and printed in Australia.)

This page was added on 03 December 2012 to included the Disclaimer below. No other amendments were made to this Product
DISCLAIMER
Users are warned that this historic issue of this publication series may contain language or views which, reflecting the authors' attitudes or that of the period in which the item was written, may be considered to be inappropriate or offensive today.



PREFACE.

J. O. YOUNG

By the Constitution of the Commonwealth of Australia, the Parliament of the Commonwealth is empowered "to make laws for the peace, order, and good government of the Commonwealth, with respect to Census and Statistics." In the exercise of the power so conferred, a "Census and Statistics Act" was passed in 1905, and in the year following, the "Commonwealth Bureau of Census and Statistics" was created. The first Official Year Book was published early in 1908. The publication here presented is the twenty-seventh Official Year Book issued under the authority of the Commonwealth Government.

The synopsis on pp. ix to xxii immediately following shows the general arrangement of the work. The special index (following the usual general index) provided at the end of the volume, together with certain references given in the various Chapters, will assist in tracing in previous issues matter which, owing to limitations of space, has been omitted or is not printed fully in the present volume.

Economic and financial conditions during recent years have caused a demand for new information, or information expressed in new terms, concerning many matters of finance, trade, production and industry. The need for economy hampers the collection of this material, and the need for abbreviation precludes adequate presentation of some that is available. The editing of the Year Book has, therefore, become particularly difficult, involving as it does the continual balancing of the claims of old material and new. Some progress has been made in the later volumes towards bringing closer to present day requirements the Chapters dealing with production, trade, finance, population and vital statistics, etc., while the Appendix furnishes a summary, brought up to the latest available date, of the chief events in connexion with the financial crisis. It is not proposed to refer here to the whole of the new matter or to the new treatment of existing matter, incorporated in the present volume, but attention may be drawn to the following:—

Chapter VII. Trade-Balance of Payments (Appendix).

Chapter XIII. Repatriation—Previously shown under Chapter on Defence (p. 340).

Chapter XV. Public Finance—Financial provisions of the Constitution in regard to the distribution of revenues received by the Commonwealth (p. 396).

Chapter XXV. Labour, Wages, etc.—Basic Wage Inquiry, 1934 (p. 719). Chapter XXVI. Population—Incorporation of available details of Census of the 30th June, 1933.

Later information which has come to hand since the various Chapters were sent to press has been incorporated in the Appendix (pp. 871 to 905).

The material contained in each issue is always carefully examined, but it would be idle to hope that all error has been avoided. I shall be grateful to those who will be kind enough to point out defects or make suggestions.

My best thanks are due to the State Statisticians, who have collected and compiled the data on which the greater part of the information given in the Year Book is based. Thanks are also due to the responsible officers of the various Commonwealth and State Departments, and to others, who have kindly, and often at considerable trouble, supplied information.

vi Preface.

All rates, etc., based on the mean population in the various chapters of this volume have been revised in accordance with the results of the Census of the 30th June 1933.

I wish to express my keen appreciation of the valuable work performed by Mr. J. Stonham, M.A., who has edited this Year Book since its inception and I also would place on record his departure from the Bureau on the 31st August, 1934, on the eve of his retirement from the Commonwealth Public Service. I have to thank the officers of the Bureau whose duty it has been to prepare or revise the chapters of the Year Book and especially Mr. H. J. Petrie and Mr. J. P. Dwyer for their work in editing the latter part of the present volume and seeing it through the press.

E. T. McPHEE, Commonwealth Statistician.

COMMONWEALTH BURBAU OF CENSUS AND STATISTICS, Canberra, March, 1935.

CONTENTS.

J. O. YOUNG

CHAPTER.		SUBJE	CT.				PAGB.
	STATISTICAL SUMMARY, 1871	-1933	••	• •			XXIII
	CHRONOLOGICAL TABLE OF (CHIEF I	Events	• •		• •	XXV
I.	DISCOVERY, COLONIZATION,	and Fi	EDERATION	OF AUS	TRALJA		I
II.	Physiography		٠	• •	• •	• •	33
III.	GENERAL GOVERNMENT	•••	• •			••	62
IV.	LOCAL GOVERNMENT		• •	• •		• •	79
v.	LAND TENURE AND SETTLE	MENT			• •		111
VI.	TRANSPORT AND COMMUNICA	MOIT				• •	141
VII.	Trade		••	••	• •		224
VIII.	EDUCATION	• •	• •	• •	• •		277
. IX.	Public Justice	••	• •			• •	294
X.	Public Benevolence		••				310
XI.	Public Hygiene		• •	• •			320
XII.	Defence		• •			• •	331
XIII	REPATRIATION	••	• •				340
XIV.	THE TERRITORIES OF THE	Соммон	WEALTH				344
XV.	PUBLIC FINANCE		••				376
XVI.	PRIVATE FINANCE		• • •				447
XVII.	MINERAL INDUSTRY						485
XVIII.	PASTORAL PRODUCTION		• •				522
XIX.	AGRICULTURAL PRODUCTION	••					551
XX.	FARMYARD, DAIRY, AND BE	EE Pro	DUCTS				608
XXI.	Forestry				, ··		621
XXII.	Fisheries		• •		٠		634
XXIII.	MANUFACTURING INDUSTRY						640
XXIV.	WATER CONSERVATION AND	IRRIG	ATION			٠	690
XXV	LABOUR, WAGES AND PRICE	ES					695
XXVI	POPULATION		••				749
XXVII.	VITAL STATISTICS		••				786
XXVIII	MISCELLANEOUS						850
XXIX.	STATISTICAL ORGANIZATION	AND S	OURCES OF	Inform	ATION		863
	APPENDIX						871
	GENERAL INDEX		• •				906
	INDEX TO MAPS, GRAPHS, I	STC.	••				937
	INDEX TO SPECIAL ARTICLE	ES, ETC.	, WHICH A	PPEARE	o in Pre	VIOUS	
	Issues						930



J. O. YOUNG SYNOPSIS.

CHAPTER I.—DISCOVERY, COLONIZATION, AND FEDERATION OF AUSTRALIA.

PAGE	PAGE
§ 1. General	§ 2. Establishment of the Commonwealth of
3 1. Coloria	Australia—continued. 4. Transfer of British New Guines or
	Papua 5. Transfer of Norfolk Island 2
§ 2. Establishment of the Commonwealth of	1
Australia-	3 0. Inc Exploration of Hustiania
ı. General, ı	§ 4. The Constitutions of the States and of the Commonwealth—
2. Transfer of the Northern Territory	1. General s
to the Commonwealth 1	2. Commonwealth Constitution Act 2
3. Transfer of the Federal Capital	3. The Royal Proclamation 20
Territory to the Commonwealth 2	4. Financial Agreement, 1928 21
CHAPTER II.—	PHYSIOGRAPHY.
§ 1. General Description of Australia—	§ 2. Climate and Meteorology of Australia—
1. Geographical Position 33	continued.
2. Area of Australia compared with	
Areas of Other Countries 33	7. Evaporation
3. Areas of Political Subdivisions 35	8. Rainfall
4. Coastal Configuration 35	ro. Snowfall 44
5. Geographical Features 36 6. Fauna, Flora, etc 36	11. Hail 51
	12. Barometric Pressures 51
§ 2. Climate and Meteorology of Australia— 1. Introductory	13. Wind
2. Meteorological Publications 36	14. Cyclones and Storms 51 15. Influences affecting Australian Cli-
3. General Description of Australia 36	mate 52
4. Meteorological Divisions 36	16. Rainfall and Temperatures, Various
5. Temperatures 37	Cities
6. Humidity 38	17. Climatological Tables 53
CHAPTER III.—GEN	ERAL GOVERNMENT.
§ 1. Scheme of Parliamentary Government-	§ 2. Parliaments and Elections—continued.
1. General 62	5. The Parliament of New South Wales 66
2. Powers and Functions of the	6. ,, ,, Victoria 67
Governor-General and of the State	7. ,, Queensland 68
Governors 62	8. ,, South Australia 69
3. Governor-General and State Governors 62	9. ,, Western Australia 69
4. The Cabinet and Executive	10. ,, ,, Tasmania 70
Government 62	§ 3. Administration and Legislation—
5. Number and Salary of Members of	1. The Commonwealth Parliaments 71
the Legislatures 64	2. Governors-General and Ministries 72
6. Enactments of the Parliament 64	3. State Ministries
§ 2. Parliaments and Elections—	5. Legislation during the current year 74
1. Qualifications for Membership and	§ 4. Cost of Parliamentary Government 75
for Franchise 64	1
2. The Federal Government 65	
3. Federal Elections 65 4 Referenda 66	§ 6. Consular Representatives of Foreign Countries in Australia
• •	
	CAL GOVERNMENT.
§ 1. Introduction—	§ 4. Summary of Local Government Finance—
1. General 79	1. General 93 2. Number, Revenue, Expenditure and
2. Municipalities, Shires, etc 79	Valuation of Local Authorities 94
3. Water Supply and Sewerage	3. Local Government Loans 95
5. Fire Brigades	§ 5. Water Supply, Sewerage and Drainage-
J ,,	1. New South Wales 95
§ 2. Government Roads, Bridges, etc.—	2. Victoria 98
1. New South Wales 79	3. Queensland
2. Victoria 80	4. South Australia
3. Queensland 81	6. Tasmania
4. South Australia 81	-
5. Western Australia 82 6. Tasmania 82	§ 6. Harbour Boards and Trusts— 1. New South Wales 105
7. Summary of Net Loan Expenditure	2. Victoria 106
on Roads and Bridges 82	3. Queensland 107
	4. Western Australia 108
§ 3. Municipalities, Shires, etc.—	5. Tasmania ro8
I. New South Wales 83	§ 7. Fire Brigades—
2. Victoria 87 3. Queensland 88	1. New South Wales 109 2. Victoria
4. South Australia 89	2. Victoria 109 3. Queensland 110
5. Western Australia 90	4. South Australia xxo
6. Tasmania	5. Western Australia zzo
7. Basis for Municipal Rating, etc 03	6. Tasmania IIO

CHAPTER V.-LAND TENURE AND SETTLEMENT.

f.f. Cambration	PAGE	PAGE
1. Introduction— 1. General		§ 7. Leases and Licences under Mining Acts—
2. State Land Legislation	111	1. General 125 2. New South Wales125
Northern Territory Land Legisla:	tion Tra	
 Northern Territory Land Legisla Federal Capital Territory I 	and	
5. Administration and Classificatio	n of	5. South Australia 126 Western Australia 126
	113	7. Tasmania 127
Classification of Tenures	113	8. Northern Territory 127
§ 2. Free Grants and Reservations—	_	9. Summary 127
I. New South Wales	116	§ 8. Settlement of Returned Soldiers and
1. New South Wales 2. Victoria	116	Sailors—
3. Queensland	116	I. General
4. South Australia	117	2. New South Wales 128
5. Western Australia 6. Tasmania	117	3. Victoria
6. Tasmania	117	
7. Northern Territory	117	5. South Australia 128
§ 3. Unconditional Purchases of Freehold-	-	Of the court it is a second it is a
1. New South Wales	118	7. Tasmania 128
2. Victoria	118	8. Summary 129
3. Queensland	118	9. Losses on Soldier Settlements 129
4. South Australia	119	10. Advances by Commonwealth to States
5. Western Australia	119	1
6. Tasmania	119	§ 9. Tenure of Land by Aliens 131
§ 4. Conditional Purchases of Freehold—		§ 10. Advances to Settlers—
1. General	119	1. General 131
2. New South Wales	119	2. New South Wales 131
3. Victoria	120	3. Victoria 131
	120	4. Queensland
5. South Australia	120	5. South Australia
6. Western Australia7. Tasmania	120	6. Western Australia 132
		7. Tasmania
§ 5. Leases and Licences under Land Acts- 1. General	120	7. Tasmania
1. General 2. New South Wales	120	§ 11. Alienation and Occupation of Crown
3. Victoria	121	Lands—
4. Queensland	121	1. General 134
4. Queensland 5. South Australia 6. Western Australia	122	2. New South Wales 134
6. Western Australia	122	3. Victoria 134
	122	4. Queensland
8. Northern Territory	122	5. South Australia
9. Federal Capital Territory	122	6. Western Australia 136
§ 6. Closer Settlement—		7. Tasmania
ı. General	123	8 Northern Territory 194
I. General	123	8 Northern Territory 194
1. General 2. New South Wales 3. Victoria	123 123	8 Northern Territory 194
1. General 2. New South Wales 3. Victoria	123 123 124	8. Northern Territory 137 9. Federal Capital Territory 137 § 12. Classification of Alienated Holdings According to Size 138
1. General 2. New South Wales 3. Victoria 4. Queensland 5. South Australia 6. Western Australia	123 123 124 124	8. Northern Territory
1. General 2. New South Wales 3. Victoria 4. Queensland 5. South Australia 6. Western Australia	123 123 124 124 124 124	8. Northern Territory
General New South Wales Victoria Queensland South Australia	123 123 124 124 124	8. Northern Territory
1. General 2. New South Wales 3. Victoria 4. Queensland 5. South Australia 6. Western Australia 7. Tasmania 8. Summary	123 123 124 124 124 125	8. Northern Territory
1. General 2. New South Wales 3. Victoria 4. Queensland 5. South Australia 6. Western Australia 7. Tasmania 8. Summary	123 123 124 124 124 125	8. Northern Territory
1. General 2. New South Wales 3. Victoria 4. Queensland 5. South Australia 6. Western Australia 7. Tasmania 8. Summary CHAPTER VI.—TRAN	123 123 124 124 124 125	8. Northern Territory
1. General 2. New South Wales 3. Victoria 4. Queensland 5. South Australia 6. Western Australia 7. Tasmania 8. Summary CHAPTER VI.—TRAÑ A. SHIPPING.	123 123 124 124 124 125	8. Northern Territory
1. General 2. New South Wales 3. Victoria 4. Queensland 5. South Australia 6. Western Australia 7. Tasmania 8. Summary CHAPTER VI.—TRAM A. SHIPPING. § 1. System of Record 4. Oversea Shipping—	123 123 124 124 124 124 125 125	8. Northern Territory 9. Federal Capital Territory 137 § 12. Classification of Alienated Holdings According to Size 1. Condition of Land Settlement— 1. Condition of Public Estate 2. Diagram showing Condition of Public Estate. 1. Typic Estate. 1. AND COMMUNICATION. A. SHIPPING—continued. 5. Miscellaneous—continued.
I. General 2. New South Wales 3. Victoria 4. Queensland 5. South Australia 6. Western Australia 7. Tasimania 8. Summary CHAPTER VI.—TRAP A. SHIPPING. 11. System of Record 2. Oversea Shipping— 1. Total Movement	123 124 124 124 124 125 125 NSPORT	8. Northern Territory 9. Federal Capital Territory 137 § 12. Classification of Alienated Holdings According to Size 1. Condition of Land Settlement— 1. Condition of Public Estate 2. Diagram showing Condition of Public Estate 1. Type Condition of Public Estate 2. Diagram Showing Condition of Public Estate 3. National Communication AND COMMUNICATION. A. SHIPPING—continued. 5. Shipping Casualties 6. Commonwealth Navigation and
I. General 2. New South Wales 3. Victoria 4. Queensland 5. South Australia 6. Western Australia 7. Tasmania 8. Summary CHAPTER VI.—TRAP A. SHIPPING. § 1. System of Record 5. Oversea Shipping— 1. Total Movement 2. Shipping Communication with V	123 124 124 124 124 125 125 NSPORT	8. Northern Territory 9. Federal Capital Territory 137 § 12. Classification of Alienated Holdings According to Size 1. Condition of Land Settlement— 1. Condition of Public Estate 2. Diagram showing Condition of Public Estate 1. Type Condition of Public Estate 2. Diagram Showing Condition of Public Estate 3. National Communication AND COMMUNICATION. A. SHIPPING—continued. 5. Shipping Casualties 6. Commonwealth Navigation and
I. General 2. New South Wales 3. Victoria 4. Queensland 5. South Australia 6. Western Australia 7. Tasmania 8. Summary CHAPTER VI.—TRAP A. SHIPPING. § 1. System of Record 5. Oversea Shipping— 1. Total Movement 2. Shipping Communication with V	123 124 124 124 124 125 125 NSPORT	8. Northern Territory 9. Federal Capital Territory 137 § 12. Classification of Alienated Holdings According to Size 1. Condition of Land Settlement— 1. Condition of Public Estate 2. Diagram showing Condition of Public Estate 1. Toolditon of Public Estate 2. Diagram showing Condition of Public Estate 3. AND COMMUNICATION. A. SHIPPING—continued. § 7. Miscellaneous—continued. 5. Shipping Casualties 6. Commonwealth Navigation and
I. General 2. New South Wales 3. Victoria 4. Queensland 5. South Australia 6. Western Australia 7. Tasmania 8. Summary CHAPTER VI.—TRAP A. SHIPPING. 11. System of Record 12. Oversea Shipping 13. Total Movement 24. Shipping Communication with Vous Countries 3. Nationality of Oversea Shipping 3. Nationality of Oversea Shipping 3. Nationality of Oversea Shipping	123 123 124 124 124 125 125 NSPORT 141 141 141	8. Northern Territory
1. General 2. New South Wales 3. Victoria 4. Queensland 5. South Australia 6. Western Australia 7. Tasmania 8. Summary CHAPTER VI.—TRAN 4. SHIPPING. 51. System of Record 52. Oversea Shipping— 1. Total Movement 2. Shipping Communication with Vous of Shipping Communication with Vous Shipping Oversea Shipping 12. Shipping of Ports	123 124 124 124 124 125 125 NSPORT	8. Northern Territory 9. Federal Capital Territory 137 § 12. Classification of Alienated Holdings According to Size 13. Present Position of Land Settlement— 1. Condition of Public Estate 2. Diagram showing Condition of Public Estate
I. General 2. New South Wales 3. Victoria 4. Queensland 5. South Australia 6. Western Australia 7. Tasmania 8. Summary CHAPTER VI.—TRAN A. SHIPPING. 11. System of Record 2. Oversea Shipping— 1. Total Movement 2. Shipping Communication with Vous Countries 3. Nationality of Oversea Shipping 13. Shipping of Ports 4. Vessels Built and Registered—	123 123 124 124 124 125 125 NSPORT 141 141 143 143	8. Northern Territory 9. Federal Capital Territory 137 § 12. Classification of Alienated Holdings According to Size 1. Condition of Land Settlement— 1. Condition of Public Estate 2. Diagram showing Condition of Public Estate 2. Diagram showing Condition of Public Estate 3. AND COMMUNICATION. A. SHIPPING—continued. § 7. Miscellaneous—continued. § 7. Miscellaneous—continued. § 6. Commonwealth Navigation and Shipping Legislation
I. General 2. New South Wales 3. Victoria 4. Queensland 5. South Australia 6. Western Australia 7. Tasmania 8. Summary CHAPTER VI.—TRAN A. SHIPPING. 11. System of Record 2. Oversea Shipping— 1. Total Movement 2. Shipping Communication with Vous Countries 3. Nationality of Oversea Shipping 13. Shipping of Ports 4. Vessels Built and Registered—	123 123 124 124 125 125 125 NSPORT 141 141 141 141 144 144	8. Northern Territory 9. Federal Capital Territory 137 § 12. Classification of Alienated Holdings According to Size 1. 138 § 13. Present Position of Land Settlement— 1. Condition of Public Estate 2. Diagram showing Condition of Public Estate
1. General 2. New South Wales 3. Victoria 4. Queensland 5. South Australia 6. Western Australia 7. Tasmania 8. Summary CHAPTER VI.—TRAN A. SHIPPING. 11. System of Record 2. Oversea Shipping— 1. Total Movement 2. Shipping Communication with Vous Countries. 3. Nationality of Oversea Shipping 12. Shipping of Ports 4. Vessels Built and Registered— 1. Vessels Built 2. Vessels Registered	123 123 124 124 124 125 125 NSPORT 141 141 143 143	8. Northern Territory 9. Federal Capital Territory 137 § 12. Classification of Alienated Holdings According to Size 1. Condition of Land Settlement— 1. Condition of Public Estate 2. Diagram showing Condition of Public Estate 3. Diagram showing Condition of Public Estate 4. AND COMMUNICATION. A. SHIPPING—continued. 5. Shipping Casualties 5. Shipping Casualties 6. Commonwealth Navigation and Shipping Legislation 152 7. Ports and Harbours 152 8. RAILWAYS. § 1. General— 1. Introduction 152 2. Improvement of Railway Statistics 152
I. General 2. New South Wales 3. Victoria 4. Queensland 5. South Australia 6. Western Australia 7. Tasmania 8. Summary CHAPTER VI.—TRAP A. SHIPPING. 11. System of Record 2. Oversea Shipping— 1. Total Movement 2. Shipping Communication with Vous Countries 3. Nationality of Oversea Shipping 12. Shipping of Ports 4. Vessels Built 2. Vessels Built 2. Vessels Built 2. Vessels Registered 5. Interstate Shipping—	123 123 124 124 125 125 125 NSPORT 141 141 141 141 144 144	8. Northern Territory 9. Federal Capital Territory 137 § 12. Classification of Alienated Holdings According to Size 1. Condition of Land Settlement— 1. Condition of Public Estate 2. Diagram showing Condition of Public Estate 3. Diagram showing Condition of Public Estate 4. AND COMMUNICATION. A. SHIPPING—continued. 5. Shipping Casualties 5. Shipping Casualties 6. Commonwealth Navigation and Shipping Legislation 152 7. Ports and Harbours 152 8. RAILWAYS. § 1. General— 1. Introduction 152 2. Improvement of Railway Statistics 152
I. General 2. New South Wales 3. Victoria 4. Queensland 5. South Australia 6. Western Australia 7. Tasmania 8. Summary CHAPTER VI.—TRANA A. SHIPPING. 11. System of Record 2. Oversea Shipping 1. Total Movement 2. Shipping Communication with Vous Countries 3. Nationality of Oversea Shipping 12. Vessels Built 12. Vessels Built 13. Vessels Built 14. Vessels Built 15. Interstate Shipping 15. System of Record 2. Vessels and Tonnage Entered 2. Vessels and Tonnage Entered	123 123 124 124 125 125 125 125 141 141 141 143 144 145 147	8. Northern Territory 9. Federal Capital Territory 137 § 12. Classification of Alienated Holdings According to Size 1. 138 § 13. Present Position of Land Settlement— 1. Condition of Public Estate 2. Diagram showing Condition of Public Estate
1. General 2. New South Wales 3. Victoria 4. Queensland 5. South Australia 6. Western Australia 7. Tasmania 8. Summary CHAPTER VI.—TRAE 4. System of Record 5. Oversea Shipping— 1. Total Movement 2. Shipping Communication with Vous Countries 3. Nationality of Oversea Shipping 12. Shipping of Ports 5. Vessels Built 1. Vessels Built 2. Vessels Built 2. Vessels Registered 5. Interstate Shipping 1. System of Record 2. Vessels and Tonnage Entered 3. Oversea Vessels Moving Intersta	123 123 124 124 125 125 125 125 141 141 143 144 145 145 145 147	8. Northern Territory 9. Federal Capital Territory 137 § 12. Classification of Alienated Holdings According to Size 1. 138 § 13. Present Position of Land Settlement— 1. Condition of Public Estate 2. Diagram showing Condition of Public Estate
1. General 2. New South Wales 3. Victoria 4. Queensland 5. South Australia 6. Western Australia 7. Tasmania 8. Summary CHAPTER VI.—TRAN A. SHIPPING. §1. System of Record §2. Oversea Shipping— 1. Total Movement 2. Shipping Communication with Vous Countries. 3. Nationality of Oversea Shipping 14. Vessels Built 1. Vessels Built 2. Vessels Registered 5. Interstate Shipping— 1. System of Record 2. Vessels and Tonnage Entered 3. Oversea Vessels Moving Intersta 4. Vessels magaed Solely in Inters	123 123 124 124 124 125 125 125 141 141 143 144 144 145 145 147 tatle	8. Northern Territory 9. Federal Capital Territory 137 § 12. Classification of Alienated Holdings According to Size 1. 138 § 13. Present Position of Land Settlement— 1. Condition of Public Estate 2. Diagram showing Condition of Public Estate 3. Diagram showing Condition of Public Estate 4. Shipping Casualties 5. Shipping Casualties 6. Commonwealth Navigation and Shipping Legislation 7. Ports and Harbours 1. Introduction 2. Improvement of Railway Statistics 1. Grafton-South Brisbane (Uniform Gauge) Line 1. Gauge) Line 1. Shipping Casualties 1. Grafton-South Brisbane (Uniform Gauge) Line 1. Grafton-Touth Brisbane (Uniform Gauge) Line 1. Shipping Capital Brisbane (Uniform Gauge) Line 1. Shi
1. General 2. New South Wales 3. Victoria 4. Queensland 5. South Australia 6. Western Australia 7. Tasmania 8. Summary CHAPTER VI.—TRAM A. SHIPPING. §1. System of Record §2. Oversea Shipping— 1. Total Movement 2. Shipping Communication with Vous Countries 3. Nationality of Oversea Shipping 12. Shipping of Ports 4. Vessels Built 2. Vessels Built 2. Vessels Built 1. System of Record 2. Vessels And Tonnage Entered 3. Oversea Vessels Moving Intersta 4. Vessels engaged Solely in Intersta Trade	123 123 124 124 125 125 125 125 NSPORT 141 141 141 144 145 145 145 145 145 147 148	8. Northern Territory 9. Federal Capital Territory 137 § 12. Classification of Alienated Holdings According to Size 1. Condition of Public Estate 2. Diagram showing Condition of Public Estate 2. Diagram showing Condition of Public Estate 3. Niescellaneous—continued. 5. Miscellaneous—continued. 5. Shipping Casualties 6. Commonwealth Navigation and Shipping Legislation 7. Ports and Harbours 1. Sports and Harbours 1. Introduction 1. Introduction 2. Improvement of Railway Statistics 3. Railway Communication in Australia 4. Grafton—South Brisbane (Uniform Gauge) Line 5. Mileage Open for Traffic, all Lines 1. Sports and Lailway Facilities 1. Comparative Railway Facilities 1. Comparative Railway Facilities 1. Comparative Railway Facilities 1. Sports 1. Classification of Lines According to
1. General 2. New South Wales 3. Victoria 4. Queensland 5. South Australia 6. Western Australia 7. Tasmania 8. Summary CHAPTER VI.—TRAP A. SHIPPING. 11. System of Record 2. Oversea Shipping— 1. Total Movement 2. Shipping Communication with Vous Countries 3. Nationality of Oversea Shipping 12. Shipping of Ports 4. Vessels Built and Registered— 1. Vessels Built 2. Vessels Registered 5. Interstate Shipping— 1. System of Record 2. Vessels and Tonnage Entered 3. Oversea Vessels Moving Interstat 4. Vessels engaged Solely in Inters Trade 5. Total Interstate Movement of S	123 123 124 124 125 125 125 125 141 141 143 144 145 145 147 148 148 148	8. Northern Territory 9. Federal Capital Territory 137 § 12. Classification of Alienated Holdings According to Size 1. Condition of Public Estate 2. Diagram showing Condition of Public Estate 2. Diagram showing Condition of Public Estate 3. Niescellaneous—continued. 5. Miscellaneous—continued. 5. Shipping Casualties 6. Commonwealth Navigation and Shipping Legislation 7. Ports and Harbours 1. Sports and Harbours 1. Introduction 1. Introduction 2. Improvement of Railway Statistics 3. Railway Communication in Australia 4. Grafton—South Brisbane (Uniform Gauge) Line 5. Mileage Open for Traffic, all Lines 1. Sports and Lailway Facilities 1. Comparative Railway Facilities 1. Comparative Railway Facilities 1. Comparative Railway Facilities 1. Sports 1. Classification of Lines According to
1. General 2. New South Wales 3. Victoria 4. Queensland 5. South Australia 6. Western Australia 7. Tasmania 8. Summary CHAPTER VI.—TRAM A. SHIPPING. §1. System of Record 9. Total Movement 9. Shipping Communication with Vous Countries 9. Nationality of Oversea Shipping 12. Shipping of Ports 9. Nationality of Oversea Shipping 13. Shipping of Ports 9. Vessels Built 12. Vessels Built 15. Interstate Shipping— 16. System of Record 17. Vessels and Tonnage Entered 18. Oversea Vessels Moving Intersta 19. Vessels engaged Solely in Inters 19. Trade 19. Total Interstate Movement of Sping 19. Total Interstat	123 123 124 124 125 125 125 125 141 141 143 144 145 147 147 148 148 hip- tate 148	8. Northern Territory 9. Federal Capital Territory 137 § 12. Classification of Alienated Holdings According to Size 1. Condition of Public Estate 2. Diagram showing Condition of Public Estate 2. Diagram showing Condition of Public Estate 3. Niescellaneous—continued. 5. Miscellaneous—continued. 5. Shipping Casualties 6. Commonwealth Navigation and Shipping Legislation 7. Ports and Harbours 1. Sports and Harbours 1. Introduction 1. Introduction 2. Improvement of Railway Statistics 3. Railway Communication in Australia 4. Grafton—South Brisbane (Uniform Gauge) Line 5. Mileage Open for Traffic, all Lines 1. Sports and Lailway Facilities 1. Comparative Railway Facilities 1. Comparative Railway Facilities 1. Comparative Railway Facilities 1. Sports 1. Classification of Lines According to
1. General 2. New South Wales 3. Victoria 4. Queensland 5. South Australia 6. Western Australia 7. Tasmania 8. Summary CHAPTER VI.—TRAN § 1. System of Record § 2. Oversea Shipping— 1. Total Movement 2. Shipping Communication with Vous Countries 5. Nationality of Oversea Shipping 12. Shipping of Ports 1. Vessels Built 1. Vessels Built 2. Vessels Built 2. Vessels Registered 1. Vessels Registered 2. Vessels Registered 3. Oversea Vessels Moving Interstate Shipping— 1. System of Record 2. Vessels and Tonnage Entered 3. Oversea Vessels Moving Interstate 4. Vessels engaged Solely in Inters Trade 5. Total Interstate Movement of Sping 6. Interstate and Coastal Services	123 123 124 124 125 125 125 125 141 141 143 144 145 145 147 148 148 148	8. Northern Territory 9. Federal Capital Territory 137 9 12. Classification of Alienated Holdings According to Size 1. Condition of Land Settlement— 1. Condition of Public Estate 2. Diagram showing Condition of Public Estate 2. Diagram showing Condition of Public Estate 3. AND COMMUNICATION. A. SHIPPING—continued. 5. Shipping Casualties 5. Shipping Casualties 6. Commonwealth Navigation and Shipping Legislation 152 7. Ports and Harbours 152 154 B. RAILWAYS. 5. Infroduction 154 1. Introduction 2. Improvement of Railway Statistics 3. Railway Communication in Australia 4. Grafton–South Brisbane (Uniform Gauge) Line 155 156 157 158 159 159 150 150 150 151 151 152 153 154 155 155 155 155 156 156 157 156 156 157 156 156 157 156 156 157 156 156 157 156 156 157 156 156 157 156 156 157 156 156 157 156 156 157 156 156 157 156 157 156 156 157 156 156 157 156 156 157 156 156 157 156 156 157 156 157 156 156 157 156 157 156 157 156 157 156 157 156 157 156 157 156 157 156 157 157 157 157 157 157 157 157 157 157
1. General 2. New South Wales 3. Victoria 4. Queensland 5. South Australia 6. Western Australia 7. Tasmania 8. Summary CHAPTER VI.—TRAN A. SHIPPING. 11. System of Record 12. Oversea Shipping— 1. Total Movement 2. Shipping Communication with Vous Countries 3. Nationality of Oversea Shipping 12. Shipping of Ports 14. Vessels Built and Registered— 1. Vessels Built 2. Vessels Built 2. Vessels Registered 15. Interstate Shipping— 1. System of Record 2. Vessels and Tonnage Entered 3. Oversea Vessels Moving Interstate Vessels and Tonnage Entered 4. Vessels engaged Solely in Interstate Strade 5. Total Interstate Movement of Sping. 6. Interstate and Coastal Services 16. Tonnage of Cargo—		8. Northern Territory 9. Federal Capital Territory 137 § 12. Classification of Alienated Holdings According to Size 1. Condition of Public Estate 2. Diagram showing Condition of Public Estate 2. Diagram showing Condition of Public Estate 3. Niescellaneous—continued. 5. Miscellaneous—continued. 5. Shipping Casualties 6. Commonwealth Navigation and Shipping Legislation 7. Ports and Harbours 1. Sports and Harbours 1. Introduction 1. Introduction 2. Improvement of Railway Statistics 3. Railway Communication in Australia 4. Grafton—South Brisbane (Uniform Gauge) Line 5. Mileage Open for Traffic, all Lines 1. Sports and Lailway Facilities 1. Comparative Railway Facilities 1. Comparative Railway Facilities 1. Comparative Railway Facilities 1. Sports 1. Classification of Lines According to
1. General 2. New South Wales 3. Victoria 4. Queensland 5. South Australia 6. Western Australia 7. Tasmania 8. Summary CHAPTER VI.—TRAN § 1. System of Record § 2. Oversea Shipping— 1. Total Movement 2. Shipping Communication with Vous Countries 5. Nationality of Oversea Shipping 12. Shipping of Ports 1. Vessels Built 1. Vessels Built 2. Vessels Built 2. Vessels Registered 1. Vessels Registered 2. Vessels Registered 3. Oversea Vessels Moving Interstate Shipping— 1. System of Record 2. Vessels and Tonnage Entered 3. Oversea Vessels Moving Interstate 4. Vessels engaged Solely in Inters Trade 5. Total Interstate Movement of Sping 6. Interstate and Coastal Services	123 123 124 124 125 125 125 125 141 141 143 144 145 147 147 148 148 hip- tate 148	8. Northern Territory 9. Federal Capital Territory 137 § 12. Classification of Alienated Holdings According to Size 1. Condition of Land Settlement— 1. Condition of Public Estate 2. Diagram showing Condition of Public Estate 2. Diagram showing Condition of Public Estate 3. Nisperson Settlement— 4. SHIPPING—continued. 5. Shipping Casualties 6. Commonwealth Navigation and Shipping Legislation 7. Ports and Harbours 1. State Settlement—152 8. RAILWAYS. 5. I. General—1. Introduction 2. Improvement of Railway Statistics 3. Railway Communication in Australia 4. Grafton—South Brisbane (Uniform Gauge) Line 5. Mileage Open for Traffic, all Lines 6. Comparative Railway Facilities 7. Classification of Lines According to 6. Gauge 1. Track Mileage—Government Railways 5. Track Mileage—Government Railways 5. Federal Railways—
1. General 2. New South Wales 3. Victoria 4. Queensland 5. South Australia 6. Western Australia 7. Tasmania 8. Summary CHAPTER VI.—TRAE A. SHIPPING. 11. System of Record 2. Oversea Shipping— 1. Total Movement 2. Shipping Communication with Vous Countries 3. Nationality of Oversea Shipping 12. Shipping of Ports 4. Vessels Built 2. Vessels Built 2. Vessels Built 2. Vessels Built 3. Shipping of Ports 5. Interstate Shipping— 1. System of Record 2. Vessels Registered 5. Interstate Shipping 1. System of Record 2. Vessels and Tonnage Entered 3. Oversea Vessels Moving Interstat 4. Vessels engaged Solely in Inters 5. Total Interstate Movement of Sping 6. Interstate and Coastal Services 16. Tonnage of Cargo— 1. Oversea and Interstate Cargo 2. Nationality 17. Microllaneous	123 124 124 124 125 125 127 128 129 129 129 141 141 141 143 144 145 145 145 147 146 147 149 149 149 151	8. Northern Territory 9. Federal Capital Territory 137 § 12. Classification of Alienated Holdings According to Size 11. Condition of Land Settlement— 1. Condition of Public Estate 2. Diagram showing Condition of Public Estate 3. Diagram showing Condition of Public Estate 4. Commonweath Settlement— 5. Shipping Casualites 6. Commonweath Navigation and Shipping Legislation 152 7. Ports and Harbours 152 8. RAILWAYS. § 1. General— 1. Introduction 152 2. Improvement of Railway Statistics 153 3. Railway Communication in Australia 153 4. Grafton–South Brisbane (Uniform Gauge) Line 153 5. Mileage Open for Traffic, all Lines 153 6. Comparative Railway Facilities 154 7. Classification of Lines According to Gauge 155 8. Sunmary of Operations 155 9. Track Mileage—Government Railways 156
1. General 2. New South Wales 3. Victoria 4. Queensland 5. South Australia 6. Western Australia 7. Tasmania 8. Summary CHAPTER VI.—TRAF A. SHIPPING. 11. System of Record 2. Oversea Shipping— 1. Total Movement 2. Shipping Communication with Vous Countries 3. Nationality of Oversea Shipping 12. Shipping of Ports 4. Vessels Built and Registered— 1. Vessels Built 2. Vessels Registered 3. System of Record 4. Vessels Registered 5. Interstate Shipping— 1. System of Record 2. Vessels and Tonnage Entered 3. Oversea Vessels Moving Interstat 4. Vessels engaged Solely in Inters Trade 5. Total Interstate Movement of Sping 6. Interstate and Coastal Services 1. Oversea and Interstate Cargo 2. Nationality 7. Miscellaneous— 1. Lighthouses	123 123 124 124 125 125 125 125 141 141 143 144 145 145 148 hip- 148 149 149 149 151	8. Northern Territory 9. Federal Capital Territory 137 § 12. Classification of Alienated Holdings According to Size 11. Condition of Land Settlement— 1. Condition of Public Estate 2. Diagram showing Condition of Public Estate 2. Diagram showing Condition of Public Estate 3. Nisperson Settlement— 4. SHIPPING—continued. 5. Shipping Casualties 6. Commonwealth Navigation and Shipping Legislation 7. Ports and Harbours 152 8. RAILWAYS. 5. General— 1. Introduction 2. Improvement of Railway Statistics 3. Railway Communication in Australia 4. Grafton—South Brisbane (Uniform Gauge) Line 5. Mileage Open for Traffic, all Lines 6. Comparative Railway Facilities 7. Classification of Lines According to 6. Gauge 1. Track Mileage—Government Railways 5. Track Mileage—Government Railways 5. Federal Railways— 1. General 2. North Australia Railway 1. 156 2. North Australia Railway 1. 156
1. General 2. New South Wales 3. Victoria 4. Queensland 5. South Australia 6. Western Australia 7. Tasmania 8. Summary CHAPTER VI.—TRAN A. SHIPPING. §1. System of Record 5. Oversea Shipping— 1. Total Movement 5. Shipping Communication with Vous Countries 7. Nationality of Oversea Shipping 9. Shipping of Ports 9. Nationality of Oversea Shipping 12. Shipping of Ports 9. Vessels Built 12. Vessels Built 13. Shipping— 15. System of Record 15. Interstate Shipping— 16. Vessels and Tonnage Entered 17. Oversea Vessels Moving Intersta 18. Vessels engaged Solely in Inters 19. Trade 19. Total Interstate Movement of Sping 10. Interstate and Coastal Services 10. Interstate and Interstate Cargo 10. Nationality 9. Miscellaneous— 10. Lighthouses 10. Distances by Sea		8. Northern Territory 9. Federal Capital Territory 137 § 12. Classification of Alienated Holdings According to Size 11. Condition of Land Settlement— 1. Condition of Public Estate 2. Diagram showing Condition of Public Estate 2. Diagram showing Condition of Public Estate 3. Nisperson Settlement— 4. SHIPPING—continued. 5. Shipping Casualties 6. Commonwealth Navigation and Shipping Legislation 7. Ports and Harbours 152 8. RAILWAYS. 5. General— 1. Introduction 2. Improvement of Railway Statistics 3. Railway Communication in Australia 4. Grafton—South Brisbane (Uniform Gauge) Line 5. Mileage Open for Traffic, all Lines 6. Comparative Railway Facilities 7. Classification of Lines According to 6. Gauge 1. Track Mileage—Government Railways 5. Track Mileage—Government Railways 5. Federal Railways— 1. General 2. North Australia Railway 1. 156 2. North Australia Railway 1. 156
1. General 2. New South Wales 3. Victoria 4. Queensland 5. South Australia 6. Western Australia 7. Tasmania 8. Summary CHAPTER VI.—TRAN A. SHIPPING. §1. System of Record 5. Oversea Shipping— 1. Total Movement 5. Shipping Communication with Vous Countries 7. Nationality of Oversea Shipping 9. Shipping of Ports 9. Nationality of Oversea Shipping 12. Shipping of Ports 9. Vessels Built 12. Vessels Built 13. Shipping— 15. System of Record 15. Interstate Shipping— 16. Vessels and Tonnage Entered 17. Oversea Vessels Moving Intersta 18. Vessels engaged Solely in Inters 19. Trade 19. Total Interstate Movement of Sping 10. Interstate and Coastal Services 10. Interstate and Interstate Cargo 10. Nationality 9. Miscellaneous— 10. Lighthouses 10. Distances by Sea	123 123 124 124 125 125 125 141 141 143 144 145 145 145 148 149 149 149 151 151	8. Northern Territory 9. Federal Capital Territory 137 § 12. Classification of Alienated Holdings According to Size 11. Condition of Land Settlement— 1. Condition of Public Estate 2. Diagram showing Condition of Public Estate 2. Diagram showing Condition of Public Estate 3. Nisperson Settlement— 4. SHIPPING—continued. 5. Shipping Casualties 6. Commonwealth Navigation and Shipping Legislation 7. Ports and Harbours 152 8. RAILWAYS. 5. General— 1. Introduction 2. Improvement of Railway Statistics 3. Railway Communication in Australia 4. Grafton—South Brisbane (Uniform Gauge) Line 5. Mileage Open for Traffic, all Lines 6. Comparative Railway Facilities 7. Classification of Lines According to 6. Gauge 1. Track Mileage—Government Railways 5. Track Mileage—Government Railways 5. Federal Railways— 1. General 2. North Australia Railway 1. 156 2. North Australia Railway 1. 156
1. General 2. New South Wales 3. Victoria 4. Queensland 5. South Australia 6. Western Australia 7. Tasmania 8. Summary CHAPTER VI.—TRAF A. SHIPPING. 11. System of Record 2. Oversea Shipping— 1. Total Movement 2. Shipping Communication with Vous Countries 3. Nationality of Oversea Shipping 12. Shipping of Ports 4. Vessels Built and Registered— 1. Vessels Built 2. Vessels Registered 3. System of Record 4. Vessels Registered 5. Interstate Shipping— 1. System of Record 2. Vessels and Tonnage Entered 3. Oversea Vessels Moving Interstat 4. Vessels engaged Solely in Inters Trade 5. Total Interstate Movement of Sping 6. Interstate and Coastal Services 1. Oversea and Interstate Cargo 2. Nationality 7. Miscellaneous— 1. Lighthouses		8. Northern Territory 9. Federal Capital Territory 137 § 12. Classification of Alienated Holdings According to Size 11. Condition of Land Settlement— 1. Condition of Public Estate 2. Diagram showing Condition of Public Estate 2. Diagram showing Condition of Public Estate 3. National Settlement— 4. Condition of Public Estate 5. Republic Estate 6. Commonwealth Navigation and Shipping Casualties 7. Ports and Harbours 8. RAILWAYS 5. General— 1. Introduction 2. Improvement of Railway Statistics 3. Railway Communication in Australia 4. Grafton-South Brisbane (Uniform Gauge) Line 5. Mileage Open for Traffic, all Lines 6. Comparative Railway Facilities 7. Classification of Lines According to Gauge 7. Track Mileage—Government Railways 8. Street Railways 9. Track Mileage—Government Railways 9. Track Mileage—Government Railways 9. Track Mileage—Government Railways 1. General 2. North Australia Railway 1. 56 1. South Aust

J. O. YOUNG

CHAPTER VI.—TRANSPORT AND COMMUNICATION—continued.

					_	P	AGB					·	F	162
				AYS—conti							RAFT—con	anued.		
ş	2.	Fede	ral Railways	-continued	l				7.	Gliding	lool Aids to	Assistion	•••	195
-		•	Trans-Austr	alian Kailw	av (Kalge	oor-			0	Meteorologi Wireless		AVIBLION		195 196
		_	lie to Port Lines Open, Mileage Op	Augusta)		• •	757		70	Aircraft Co	nstruction		• •	196
		6.	Lines Open	Surveyed,	etc.				11.	Training of	Air Pilota	::		196
		7.	miles run	en, worked	i, and it	3: :7-		ł	12.	Aircraft Co Training of Notable Fli	ghts	••		196
		8.		truction an	d Equipm	ie :	:		13.	Statistical S	Summary			197
		q.		nue		•••	أخناه		14.	New Guine	a Activities	• • •		198
		10.	Working Ex	penses			ıta¦	l		E MOT	OD VEUIC	TEC		
		II,	Working Ex Passenger	Journeys a	nd Tone	age		1	1.		Car and M	otor Ind	natro	700
			of Goods a	ind Live St	ock		162	l		Registration	n			
		12.	Rolling Sto		• •	• •	167	1		Public Veh			• • • • • • • • • • • • • • • • • • • •	199
		I 3.	Employees	• •	• •		167	İ	4.	Motor Omn	ibuses			199
			Accidents	• •	••	• •	167		5.	Motor Vehi	icles Regist	ered, etc		
ş	3.	State	Railways—					1	6.	. Comparativ	ve Motor V	7ehicle 8	tath-	
		I.	Administra	tion and	Control	of		i		tics	• •			201
			State Rail		• •		168	F 1	DV6.	re TELECE	ADUC AN	n TELE	DUAL	JE Q
		2.	Mileage Op	en	-i . D-11		168		Gen	rs, Telegr	CAPRIS AN	DIELE	rnor	۱Eン.
		3.	Length an	n Each Stat	of Rail	way	169	3 1.	Gen	The Comm	onwealth F	ostal De	nart-	
		4.	Average Mi	lenge Work	o	ain-	109		-	ment	OL WOLLDER I			202
		4.	miles Run		ou unu 11		169	1	2.	Postal Faci	llities			
		5.	Lines under	Constructi	on and L	ines		1	3	. Gross I	Revenue,	Postmi	sster-	
			Authorize	d			169	1		General's	Departmen	t	• •	203
		6.	Cost of Con	struction an	d Equipn	nent	171		4	. Expenditur	re, Postma	ster-Gen	eral's	
		7.	Gross Reve	nue	• •		173	i	_	Departme	ent		<u>;</u> :	204
		8.	Working Ex Salaries and	k penses	• •	• •	175		5	Profit or Lo	oss, rustima ent	*2 v61 - C4 611	OLRY B	205
		9.	Net Revent	i wages	••	• •	177 178	1	6	. Capital Acc		• •	• •	405
		11.	Interest		• •	• •	179	5.0	Pos	-		••	• • •	
		12.	Profit or Lo	988	• • • • • • • • • • • • • • • • • • • •		179	3 2	FOS	. Postal Mat	ter Dealt W	71th		206
		13.	Traffic				180	ĺ	2	Value-paya	ble Parcel	Post.		207
		14.	Passenger-r	nlleage and	Ton-mile	age	183		3	Sea-horne	Mail Service	44		208
		15.	Passenger I	ares and G	oods Rate	æ	185	1	4.		of Carriage	of Malla		209
		16.	Rolling Sto			• • •	105	ł	5	, Transactioi	ns of the	Dead L		
		17.	Employees Accidents	••	••	• •	185 186			Offices	: i p		••	209
		10.	Consumption	n of Oil and	i Fuel	• • •	186			. Money Ord	ers and Pos	tal Notes	•	209
			ate Railways			• •		§ 3.	Tele	graphs-				
*	e	Liivi	Total Milea	re Open			187	1	1.	General Telegraph	O# Ta		T !	211
		2.	Lines Open	for General	Traffic	• •	187		2.	and Wire	Omces, Le	ugen or .	TATION	213
						••	,		2	Number of	Telegrams	Dianatch	ed	214
		_	C. I	RAMWAYS			- 0 -		4.	Letter-teleg	rams	- Laparon	• • • •	214
		I.	Systems in New South	Operation Wales	••		187	j	5.	. Revenue ar	nd Expendi	ture		214
		2.	Victoria	wates	••	• •	189 190	ļ	6.	Telegraph l	Density	• •		815
				•••	::		190	§ 4.	Ove	rseas Cable	and Radio	Comm	mica-	
		5.	South Austr	ralia			191	1		tion—				
		v.	TT CBUCKER TEU	strali a			191	1	I,	First Cable	Communic	ation wit		
		7.	Tasmania	• •			192	l		Old World	d	••	• •	215
		8.	Australia	• •	• •	• •	193	ĺ	2.		f Cable			815
				AIRCRAFT.	•			i	3.	Interests	T CADIO	BIIG WID		815
		I.	Historical	٠			193	l	4.	Overseas Ca	able and R.	adio Bus	lnees	215
		2.	Foundation		il Avla				5.	Cable and I	Radio (Bear	m) Rates		216
		_	Departme Aerodromes	ond Tand	ing Green	ında	193	§ 5.	Tele	phones-				
		3.	General Fly	ing Activiti	ea Tig Grou		103	١, ٥.	1.	Telephone S	Services			217
			Ai Services			::			2.	Telephone S Revenue fr	om Telepho	nes		220
		6.	" Survey	• • • • • • • • • • • • • • • • • • • •	::	::		§ 6.		io Telegraphy				220
			•		CHAI							•	• •	
_					CHA	LIL	ar V							
5	1. l	TITIO	ductory— nstitutional	Powers o	the C	nm-		§ 3.		le Represent	atives—			
		- 00	monwealth i	n regard to	Commerc	ю .	224		I.	Oversea				241
				- 108414 00					2.	In Australia	а.		• •	24I
	9 4	C	anwaaleh	Legislatio	n Affec	·		E 4	Mosi	had of Basse	dina I	E.		
3	٠. ٦	OIII)	monwealth Oversea Tra		n Wilec	-errig		y 4.		hod of Record				
		1.	General			:	224			Value of Im		• •		241
		2.	Customs Ta	riff 1933		:	224		2.	Customs Ar	rports	••	• •	242
		3.	Primage Du	ty	••	:	225		3.	Statistical	Classificatio	n of Im	norte	243
		4.	Preferential	Lariff	••	•••			4.	and Expo	rts			243
		5.	Reciprocal 'Preferential	Taris C	the TI-	1+0.4	230		5.	The Trade	Year			243
		0,	Kingdom	TALIE OI	the Uni	itea	226			Records of	Past Years	• •		243
		7.	Tariff Boar	d Act	••		237		7.	Ships' Store	3	• •		243
		á.	Customs Ta	riff (Industr	ies Preser	va-	٠,		Λ	T : 1				
			tion) Act			:	239	8 Þ.		rsea Trade-				
		9.	Commerce (Trade Desc	riptions) .	Act :	239			Total Overs				243
		10.	Acts passed	In 1932	• •	:	239			Balance of		• •		245
		II.	" "	1933	••	•••	240		3.	"	Payments	• •	• •	246

CHAPTER VII.	E—continued.
PAGE	PAGE
§ 6. Direction of Oversea Trade— 1. Imports according to Country of	§8. Classified Summary of Australian Oversea Trade—continued.
Origin 247 2. Percentage of Imports from Various	Exports of Merchandise, Specie, and
Countries 247	Bullion 263 7. Imports in Tariff Divisions 263
3. Direction of Exports 249 4. Percentage of Exports to Various	8. Imports and Net Customs Revenue 265
Countries 250	§ 9. Ships' Stores 265
5. Balance of Trade with Principal	§ 10. Movement of Specie and Bullion— 1. Imports and Exports
6. Principal Imports and Exports—	2. Imports and Exports by Countries 266
Countries 252	§ 11. Exports According to Industries—
7. Imports—States	1. Classification 267 2. Relative Importance of Industrial
§ 7. Trade with Eastern Countries—	Groups 268
1. Principal Articles Exported 257 2. Destination of Exports of Merchan-	3. Australian Production and Exports according to Industry
dise	§ 12. External Trade of Australia and Other Countries—
ern Countries 258	I. Essentials of Comparisons 269
6. Classified Summary of Australian Oversea Trade—	2. "Special Trade" of Various Countries
1. Imports 258	§ 13. Trade of the United Kingdom with
2. Exports	Australia compared with that of Competing Countries 270
4. Exports of Principal Articles of	§ 14. Oversea Trade in Calendar Years 274
Australian Produce 262 5. Imports of Merchandise, Specie, and	§ 15. Excise 275
Bullion 263	§ 16. Interstate Trade 276
CHAPTER VIII	-EDUCATION.
§1. Evolution of Educational Systems in	§ 5. Universities—
Australia—	1. Origin and Development 284
2. Later Development in State	2. Teachers and Students
Educational Systems 277	4. ,, Expenditure 286
3. School Age 277 4. Australian Council for Educational	5. ,, Extension 286 6. The Canberra University College 286
Research 277	7. Workers' Educational Association 287
5. Imperial Educational Conference 278	§ 6. Technical Education—
§ 2. State Schools— I. General 278	1. General 287 2. Returns for Year 1932 287
2. Returns for Year 278	3. Expenditure on Technical Education 288
 Increase in Average Attendance 279 Distribution of Educational Facili- 	§ 7. Business Colleges and Shorthand Schools 288
ties 279	§ 8. Diffusion of Education—
5. Teachers	1. General Education 289 2. Education as shown by Marriage
7. Expenditure 281	Registers 289
8. School Savings Banks 283	§ 9. Miscellaneous—
§ 3. Private Schools— 1. Returns for Year 283	1. Scientific Societies 289 2. Public Libraries 290
2. Growth of Private Schools 283	3 Museums and Art Galleries 202
3. Registration of Private Schools 284 § 4. Free Kindergartens 284	4. State Expenditure on Education,
• = ====	Science and Art 292
	PUBLIC JUSTICE.
1. General	§ 4. Prisons—
2. Strength of Police Force 294	I. Prison Accommodation and Prisoners 304
3. Duties of the Police 295 4. Cost of Police Forces 295	2. Prisoners in Gaol 304
5. Interstate Police Conferences 296	3. Improvement in Prison Methods 305
\$ 2. Lower (Magistrates') Courts— 1. General	
1. General 296 2. Powers of the Magistrates 296	§ 5. Civil Courts—
3. Persons Charged at Magistrates'	I. Lower Courts 305
Courts	2. Superior Courts 306
5. ,, for Serious Crime 297	3. Divorces and Judicial Separations 306 4. Probates 307
6. Decrease in Serious Crime	5. Bankruptcies 307
8. First Offenders 301	6. High Court of Australia 308
9. Children's Courts 301 10. Committals to Superior Courts 301	7. Commonwealth Court of Conciliation and Arbitration 308
13. Superior Courts—	
1. Convictions at Superior Courts 302	
2. Offences for which Convictions were Recorded at Superior Courts 303	§ 6. Cost of Administration of Justice—
3. Habitual Offenders 303	r. Expenditure by the States 308
4. Capital Punishment 303	2. Federal Expenditure 309

CHAPTER	A.—PUL	enevolence.	
	PAG.	, PA	ge.
§ 1. Introductory	310	§ 2. The Larger Charities of Australia-con-	
§ 2. The Larger Charities of Australia	-	tinued.	
1. Public Hospitals (other	than	6. Care of the Feebleminded 3	18
Hospitals for the Insane)	310	7. Protection of Aborigines	18
2. Benevolent and Destitute	Asylums 312	8. Royal Life Saving Society 3	II
3. Orphanages, Industrial Scho 4. Leper Hospitals	ools, etc. 313	9. Royal Humane Society	119
5. Hospitals for the Insane	314	11. Total Expenditure on Charities 3	319
J. 1200p	** 5-4	11. Total Expenditure on Chartnes 3	,+9
CHAPT	TER XI.—PI	UBLIC HYGIENE.	
§ 1. Public Health Legislation and	Adminis-	§ 5. Tropical Diseases—continued.	
tration	320	3. Control of Introduced Malaria and	
§ 2. Inspection and Sale of Food and l	Drugs 320		323
		4. Hookworm 3. 5. Australian Institute of Tropical	323
§ 3. Supervision of Dairies, Milk Sup			323
 General Number of Dairy Premises R 	320	6. School of Public Health and Tropical	
		Medicine, Sydney University 3	324
§ 4. Prevention and Control of Infect	tious and	7. Royal Commission on National Health, etc	
Contagious Diseases— 1. General	320		
2. Quarantine	320	1	324
3. Notifiable Diseases—		§ 7. Medical Inspection of School Children—	
A. General B. Venereal Diseases	321	1. General	325
4. Vaccination	322		326
5. Commonwealth Serum Lab	oratories 322	4. Queensland 3	327
6. Health Laboratories	322	5. South Australia	328
 7. Industrial Hygiene 8. Veterinary Hygiene and 	Plant 323	6. Western Australia	328 328
Quarantine	323		329
§ 5. Tropical Diseases -		§ 8. Supervision and Care of Infant Life-	
1. General	323		329
 Transmission of Disease I 	by Mos-	2. Government Activities	330
quitoes	323	3. Nursing Activities	330
CL	IADTED VI	I.—DEFENCE.	
==	IM ILIC M	1 4 4 T 15 TO 6	-
§ 1. Military Defence—		§ 4. Expenditure on Defence	337
1. State Systems 2. Commonwealth System	331 331	§ 5. Munitions Supply—	
	331	I. General	338
§ 2. Naval Defence		2. Factories	338
r. State Systems	335	§ 6. Remount Depot 3	339
· ·	335	§ 7. Australian Contingents—	
§ 3. Air Defence—		ı. General	339
r. General	337	2. Australian Troops (Great War) 3	339
2. Establishment	· 337 · 337	§ 8. War Gratuity	339
4. Civil Aviation	337	§ 9. Special Defence Legislation 3	339
·			
СНАР	TER XIII	-REPATRIATION.	
§ 1. General	340	§ 3. Miscellaneous—	
§ 2. War Pensions—		1. Summary of other Departmental	
I. General	340	1	
2. Expenditure, etc	341		143
4. Number of Pensioners and E	Expendi-	2. Expenditure of Department of	
ture	342	Repatriation 3	343
5. Summary	342	gog an Caldian Cattlement	
	342	ses on Soldier Settlement 3	343
CHAPTER XIV.—THE	E TERRITO	RIES OF THE COMMONWEALTH.	
GENERAL	344	THE NORTHERN TERRITORY-continued.	
	• • • • • • • • • • • • • • • • • • • •	§ 4. Climate, Fauna and Flora-	
THE NORTHERN TERRITO	RV	1 '	
-		r. The Seasons	346 346
§ 1. Area and Population—		3. Flora	340 346
r. Introductory	344	1	
2. Population	344	§ 5. Production-	
E S. Tanislasian and Administration		T. Holdings	216
§ 2. Legislation and Administration	345	2. Agriculture	346 346
§ 3. Physiography—		3. Pastoral Industry 3	347
	iter our	4. Mining 5. Pearl, Bêche-de-mer and Other	347
 Tropical Nature of the Cour Contour and Physical Characterist 	cteristics 345	Fisheries	348
-	- 57-		. • .

					PAGI	1						PAGE
1	HE I	NORTHERN TE	RRITOR	Y-con	tinued.	1	TH	E MANDATED	TERRITO	DRY OF		
§ 6.	Land	Tenure			348	1		NEW G	UINEA.			
§ 7.	Com	merce and Ship	oing and	Air S	ervices—		C	oral Dagarinsian				-64
	I.	Trade			348		. Gen	eral Description	• • •	••	• •	362
	2.	Trade Shipping Air Services	••	• •			Com	ernment—				
				••	348	3 ~						_
9 6.	Inter	nal Communicat Railways			240	1	I,	The Military (ccupation		• •	363
	2.	Posts	••	• •	349	1	2.	New Guinea A	ct	• •	• •	-,-
	3.	Telegraphs		::	349	1	4.	Legislative Co	uncil	::		363
§ 9.	Finar	nce-				1	5.	Expropriation				363
	I,	Revenue and E	xpenditu	re 1932	2-33 349			Departments a Statute Law	and Distri	cts	• •	303
	2.	Debt	••	• •	349	1	7. 8	Reports to the	Teogue o	f Nations		363 363
							٠.	rector to the	League o	1 114010115	,	303
	TITE	EEDEDAL CA	D170 A T 770	contr	OBV	8.3	Pon	ulation				
		FEDERAL CAI		EKKII	URY.	130	_					
	I.	Introductory Transfer of Par		••	350		1.	White Populat	lon	••	• •	364
	2.	Transfer of Par.	liament	• •	350		2.	Native ,.		••	٠.	364 364
	3.	Administration Progress of Wo	rb	• •	350		٦.	,,,		••	••	304
	Ž.		• •	••	351	8 4	The	Natives—				
	ő.	Lands		::	352	1						
	7.	Railways	••		352	1		General	••	• •	٠.	
	8.	Population	• •		352	ł	2.	Land Tenure Research World	· · ·	••	• •	365 365
	9.	Live Stock		• •	•• 353	i	4.	Education		••	::	365
		Educational Fa- Finance	citicies	• •	· 353	i	5.	Health of Nati	ves	••		
	***	· ·	••	••	555	1	6.	Missions	••	• •		366
						1						
		NORFOLK	ISLANI) .		§ 5	. Land	l Poli cy —				
						1	1.	Acquisition of	Land			366
	I.	Area, Location,	etc.		354	1	2.	Land Policy of	the Prese	nt Admir	ais-	
		Settlement	• •		354			tration				366
	3.	Administration Population		• •	355	1	3.	Registration of	Titles	• •		366
		Live Stock		••	· · 355							
	6.	Production, Tra Communication	de, etc.	::	355	§ 6	. Prod	luction—				
	7.	Communication	'		355	1	т.	General				366
	8.	Social Condition	3		356	1	2.	Agriculture		• • • • • • • • • • • • • • • • • • • •	::	300
	9.	Finances	• •	• •	356	1	2	Live Stock				308
						1	4.	Timber		• •	• •	368
		PAP	ITA			1		Fisheries Mining	• •	• •	• •	368 368
		PAP	UA.			ı	0.	Tunng	••	••	• •	300
§ 1.	Gene	ral Description-	-			8 7	Trad	la				
-		Early Administ			356	3 "						_
		Administration		nmonw	ealth	[Total Trade		::	• •	369
					356	ł		Principal Item	s or Impo	rts -to	• •	370
	3.	Area, etc.			356		3.	Exports of Cor	Expor	regs.	::	370 370
	_ :					1	5.	Banks		••	::	370
8 2.	Popu	lation	••	• •	357	1						٠.
§ 3.	Nativ	e Labour, Taxat	ion, Hea	lth, Et	c.—	§ 8.	Ship	ping and Comm	unication-	-		
		Native Labour				1	_	General				077
	2	Tayes		••	· · 357		2.	Oversea Tonna	ge in ros	2-23		37I 37I
	3.	Care of Half-cas	te Childa	en	357	1	3.	Local Shipping			::	371
	4.				357	1	4.	Land Commun	ication		٠.	
		_				1	5.	Communication	n by Air	• •		371
₫.		Tenure—				1						
		Method of Obta		nd	358	§ 9.	. Reve	nue and Expend	iture—			
	2.	Holdings	• •	• •	358		ı.	Revenue				372
	D J.	uction—				1	2.	Expenditure		••		372
g 3.						1						
	I.	General	• •	• •	358							
	2.	Agriculture Forestry	••	••	358	1		NAURU (MANDATI	Ξ).		
	ā	Live Stock		• •	· · 359		_	•		-		
	5.	Fisheries	••	::	359	1		General History	••	••	••	372
	6.	Mining			359	}	2.	Administration	••		::	372 373
	7.	Water Power		• •	360	1	4.	Population	• • •		::	
	177.	T J P ·	1 3 61 1		_	1	5.	Health Education				373
ď.		ice, Trade, Posto	and Shi	hbrng-		1	6.	Education	• •	• •	٠.	37 3 37 4
	I.	Finance	••	• •	360	1	7.	Judiciary	• •	• •	• •	374
	2.	Trade	• •	• •	361 36 1	i	8. 9.	Religion Phosphate Dep	osita	• •	::	
	3.	Shipping	••	••	301		10.	Trade	03103	• •		
	_	oes of Porms			362	ı		Revenue and E		••		375

CHAPTER XV.—PUBLIC FINANCE.

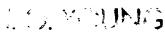
PAGE	PAGB
A. GENERAL 376	B. COMMONWEALTH FINANCE—continued.
	§ 7. Maternity Allowance—
B. COMMONWEALTH FINANCE.	•
§ 1. General—	1. General 412 2. Claims Paid in each State 413
r. Financial Provisions of the Con-	
stitution	8. Commonwealth Public Service Super-
z. Accounts of Commonwealth Govern-	annuation Fund 413
ment 377	§ 9. Currency and Coinage—
2. Consolidated Revenue Fund-	I. Australian Mints 414
	2. Standard Weight and Fineness of
DIVISION 1. NATURE OF FUND 377	Coinage 414
DIVISION II. REVENUE.	3. Gold Receipts and Issues 414
z. General 377	4. Price of Gold 415
2. Taxation 378	5. Silver and Bronze Coinage 416
3. Business Undertakings 300	6. Australian Note Issue 417 7. Legal Tender Extant
4. Other Sources of Revenue 387	7. Legal Tender Extant 418
Democrate III Democrate	·
DIVISION III. EXPENDITURE.	C. STATE FINANCE.
z. Nature of Commonwealth Expendi-	§ 1. General—
ture 387	1. Functions of State Governments 419
	2. Accounts of State Governments 419
solidated Revenue 387	3. Inter-relation of Commonwealth and
DIVISION IV. PAYMENTS TO OR FOR	State Finances 419
THE STATES.	§ 2. Consolidated Revenue Funds-
I. Introductory 396	
2. Uniform Customs Duties	DIVISION I. REVENUE.
3. Special Western Australia Tariff 396	- I. General 419
4. Distribution of Commonwealth	2. Revenue Received 420
Revenue 396	3. Sources of Revenue 421
5. Special Grants	DIVISION II, EXPENDITURE.
7. Grants for Road Construction 398	I. General 427
8. Amounts Paid	2. Total Expenditure 428
VI 1111001110 11110 11 11 11 11 11 11 11 1	3. Details of Expenditure 428
§ 3. Trust Funds 399	Division III. Subplus Revenus 429
	§ 3. State Trust Funds-
§ 4. Commonwealth Loan Funds and Public	1. Nature 430
Debt—	2. Extent 430
1. General 399	§ 4. State Loan Funds—
2. Loans taken over from South Australia 399	DIVISION I. LOAN EXPENDITURE.
Australia	1. General 430
demptions, etc 399	2. Loan Expenditure, 1932-33 431
4. Properties Transferred from States 401	3. Net Loan Expenditure 1928-29 to
5. War Loan from the Imperial Govern-	1932-33 432 4. Total Loan Expenditure to 30th
ment	June, 1933 433
6. Flotation of War Loans in Australia 401	
7. London Conversion Loans 401 8. Loan Raisings, 1932-33 402	DIVISION II. STATE PUBLIC DEBTS. 1. General
8. Loan Raisings, 1932-33 402 9. Public Debt for Commonwealth	2. State Debts 434
Purposes 403	3. Place of Flotation of Loans 435
10. Sinking Funds 408	4. Rates of Interest
	5. Dates of Maturity 437
§ 5. Cost of War and Repatriation 408	6. Sinking Funds 438
& 6. Old-oga and Invalid Pensions—	
§ 6. Old-age and Invalid Pensions—	D. COMMONWEALTH AND STATE FINANCE.
r. General 409 2. Old-age Pensions 411	
2. Old-age Pensions 411 3. Invalid Pensions 411	
4. Cost of Administration 412	2. Taxation
5. Summary 412	4. The Australian Loan Council 446
•	•
CHAPTER XVI.—I	PRIVATE FINANCE.
A. GENERAL 447	B. BANKING—continued.
B. BANKING.	· § 2. Savings Banks—
1. Cheque-Paying Banks	z. General 460
 Banking Legislation Presentation of Banking Statistics Banks in Operation—Capital Re- 	2. The Commonwealth Savings Bank 461
2. Presentation of Banking Statistics 447	3. Recent Amalgamations 461
	4. Extension of Facilities 461 5. Classification of Depositors' Balances 461
sources, etc	6. Number of Accounts
5. Other Cheque-paying Banks 452	7. Rates of Interest on Deposits
6. All Cheque-paying Banks 453	8. Statistical Returns 463
7 Denosit Kates 457	i o All Savings Ranks 465
8. Clearing House Returns 457	10. Commonwealth Savings Bank 464
o. Rates of Exchange 458	II. State Savings Banks

CHAPTER XVI.—PRIV	ATE FINANCE—continued.
PAGE	PAGE
C. COMPANIES.	D. INSURANCE—continued.
§ 1. General	§ 3. Fire, Marine and General Insurance—
§ 2. Trustees, Executors and Agency Companies 468	I. Australasian Companies 479
§ 3. Registered Building and Investment Societies—	2. Aggregate Australian Business 480
I. Summary 468	
2. Liabilities and Assets 469	r Friedry Cocremes
§ 4. Co-operative Societies— 1. General	E. FRIENDLY SOCIETIES.
2. Liabilities and Assets 470	1. General 481
D. INSURANCE.	2. Number of Societies, Lodges and Members 482
§ 1. General 472	3. Sickness and Death Returns 482
§ 2. Life Assurance— 1. General 473	4. Revenue and Expenditure 483
2. Companies Transacting Business 474	5. Funds 483
3. Australian Business, 1927–1932 474	į
4. Receipts and Expenditure 475 5. Liabilities and Assets 476	F. PROBATES.
6. New Policies issued in Australia 478	
7. Policies discontinued in Australia 478 8. Conspectus of Australian Life As-	r. Probates and Letters of Administra-
surance Legislation 479	tion
5	,
CHAPTER XVII —M	INERAL INDUSTRY.
§ 1. The Mineral Wealth of Australia—	§ 8. Iron—
r. Place of Mining in Australian Development	1. General 504 2. Production 504
velopment 485 2. Extent of Mineral Wealth 485	3. Iron and Steel Bounties
3. Quantity and Value of Production	4. World's Production of Iron and Steel 505
in 1932 485 4. Value of Production, Quinquennium 487	§ 9. Other Metallic Minerals 506
5. Total production to end of 1932 487	§ 10. Coal—
6. Decline in the Metalliferous Industry 488 7. Geophysical Methods for Detection	I. Production in each State 506
of Ore Deposits 488	2. Distribution and Production of Coal
	in each State 506 3. Production in various Countries 509
§ 2. Gold—	3. Production in various Countries 509 4. Exports 510
 r. Discovery in various States 2. Production at various Periods 488 488 	5. Consumption in Australia 511
a. Unanges in Relative Positions of	6. Prices
States as Gold Producers 490 4. Place of Australia in the World's	8. Employment and Accidents in Coal
Gold Production 490	Mining 512
5. Employment in Gold ailming 493	§ 11. Coke 513
6. Bounty on Production 493	§ 12. Oil Shale and Mineral Oil 514
§ 3. Platinum and Platinoid Metals—	§ 13. Other Non-Metallic Minerals 515
1. Platinum 494	§ 14. Gems and Gemstones—
2. Osmium, Iridium, etc 494	- Diamonda
§ 4. Silver, Lead, and Zinc-	2. Sapphires 515
1. Occurrence in each State 494	3. Precious Opals 515
2. Production 494	4. Other Gems 515
3. World's Production 496 4. Prices of Silver, Lead, and Zinc 497	§ 15. Numbers Engaged, Wages Paid, and Acci-
5. Employment in Silver, Lead, and	dents in Mining— 1. Total Employment in Mining 516
Zinc Mining 497	2. Wages paid in Mining
§ 5. Copper—	3. Accidents in Mining, 1932 517
z. Production 498	§ 16. Government Aid to Mining—
2. Sources of Production	I. Commonwealth 518
4. World's Production of Copper 499	2. New South Wales 518
5. Employment in Copper Mining 500	3. Victoria
§ 6. Ti=-	5. South Australia 519
I. Production 500	6. Western Australia 519 7. Tasmania
2. Sources of Production 501	8. Northern Territory 519
3. World's Production 502 4. Prices 502	
5. Employment in Tin Mining 503	§ 17. Metallic Contents of Ores, etc., Produced and Exported—
§ 7. Zinc—	1. Local Production 520
# Deadwetten	2. Metallic Contents of Ores, Concen-
2. World's Production	trates, etc., Exported 520
e. Prices 504	§ 18. Oversea Exports of Ores, Metals, etc 521

Synopsis xvii

CHAPTER XVIII.—PASTORAL PRODUCTION.

PAGE	PAG
§ 1. Initiation and Growth of Pastoral Industry-	§ 4. Sheep—
r Farly Statistics	1. Initiation of the Pastoral Industry 53
2. Subsequent Statistics 522	2. Distribution throughout Australia 53 3. Proportion in the Several States
3. Increase in Live Stock 522	and Territories 53
4. Fluctuations 522 5. Live Stock in Relation to Popula-	4. Comparison with other Countries 53
tion 523	5. Oversea imports and Exports of
6. Live Stock in Relation to Area 523	6. Sheep Slaughtered
 7. Minor Classes of Live Stock 523 8. Net Exports of Principal Pastoral 	7. Production and Consumption of
Products 523	Mutton and Lamb
g. Value of Pastoral Production 529	8. Exports of Frozen Mutton and
10. Consumption of Meats 529	9. Resolutions at Ottawa Conference 54
	10. Imports of Frozen Mutton and Lamb
§ 2. Horses—	into the United Kingdom 54
r. Suitability of Australia for Horse-	§ 5. Wool—
breeding 530	I. General 54
2. Distribution throughout Australia 530 3. Proportions in the Several States	2. Value
and Territories 531	3. Greasy and Scoured Wool 54
4. Relation to Population 531 5. Comparison with other Countries 531	4. Production 54 5. Care Needed in Comparing Clips 54
5. Comparison with other Countries 531 6. Oversea Trade in Horses 532	6 World's Wool Production
o. Oversea trade in Horses 552	7. Wool Locally Used
	9. Average Export Value 54
§ 3. Cattle—	1 10. ,, Market value 54
r. Purposes for which Raised 532	11. Exports and Local Sales of Wool 54
2. Distribution throughout Australia 532	12. The Wool Market 13. United Kingdom Importation of
3. Comparison with other Countries 533 4. Imports and Exports of Cattle 534	Wool 54
4. Imports and Exports of Cattle	14. Inquiry into Wool Industry 54
6. Production and Consumption of	§ 6. Trade in Hides and Skins—
Beet 534	1. Extent of Trade 54
 Export of Frozen Beef 534 Agreements regarding Meat at the 	2. Sheepskins with Wool 54
Ottawa Conference 535	l o without Wool
9. Imports of Chilled and Frozen Beef into the United Kingdom 536	4. Hides
CHAPTER XIX.—AGRICUI	
§ 1. Introductory 551	1. 1 ogress of Cuttivation 50
§ 2. Progress of Agriculture—	
I. Early Records 551	3. Prices of Oats 57 4. Imports and Exports 57
2. Progress of Cultivation 551	5. Oatmeal, etc 57
3. Artifically-sown Grasses 552 4. Australian Agricultural Council	6. Value of Oat Crop 57
4. 11-11-11-11-11-11-11-11-11-11-11-11-11-	§ 6. Maize—
§ 3. Distribution, Production, and Value of	r. States Growing Maize 57 2. Progress of Cultivation 57
Crops—	2. Progress of Cultivation
1. Distribution of Crops	4. Price of Maize 57
2. Relative Areas of Crops in States	
and Territories 553 3. Area under Chief Crops. Australia 554 4. Total and Average Production, Chief Crops, Australia 555	6. Maize Products
4. Total and Average Production, Chief	
Crops, Australia 555 5. Average Production per Acre, Chief	
Crops, Australia 555 6. Gross Value of Agricultural Produc-	2. Comparison with other Countries 57
6. Gross Value of Agricultural Produc-	3. World's Production 57
tion, Australia 555 7. Value of Production—Gross and Net 556	4. Prices
/· ···········	5. Imports and Exports 6. Imports and Exports of Malt 57
§ 4. Wheat-	7. Value of Barley Crop 57
1. Progress of Wheat-growing 557	§ 8. Rice 57
2. Australian and Foreign Wheat	· · · · · · · · · · · · · · · · · · ·
Yields 559 3. Export Price of Wheat 563	§ 9. Other Grain and Pulse Crops 57
Fyports of Wheat and Flour 564	§ 10. Potatoes—
5. Exports—Fincipal Countries 505	1. Progress of Cultivation
7. Consumption of Wheat	3. Value of Potato Crop 58
8. Value of the Wheat Crop 568	§ 11. Other Root and Tuber Crops-
9. Stocks of Wheat and Flour	ı. General 58
ro. Voluntary Wheat Pools 568	2. Imports and Exports 58



CHAPTER AIX,—AGRICULTU	RAL PRODUCTION—continued.
PAGR	PAGE
§ 12. Hay—	§ 17. Minor Crops— 1. General
1. General 580 2. Comparison with Other Countries 582	
3. Imports and Exports	2 Grass Seed 508
4. Value of Hay Crop 583	4. Tobacco 598
§ 13. Green Forage—	5. Pumpkins and Melons 600
1. Nature and Extent 583 2. Value of Green Forage Crops 583	6. Hops 600 7. Flax 600
	8. Millet 600
§ 14. Sugar-cane and Sugar-beet— 1. Sugar-cane 2. 583	o. Nurserles 600
2. 34241-0660	ro. Cotton 60r
3. Sugar Bounties 587	11. Coffee
4. Sugar rurchase by Commonwealth	•
Government 587 5. Sugar Agreement—Embargo on	§ 18. Bounties 602
Imports etc. 587	§ 19. Fertilizers—
b. Net Keturn for Sugar Crop 588	I. General 603
7. Imports and Exports of Sugar	2. Fertilizers Acts 604 3. Imports 604
9. Sugar Prices 589	4. Exports 604
§ 15. Vinevards—	5. Quantities Locally Used 605
I. Progress of Cultivation	6. Local Production 606
2. Imports and Exports of Wine 591	§ 20. Ensilage-
3. Other Viticultural Products 591 4. Imports and Exports of Raisins and	I. Government Assistance in Produc-
Currants 502	tion 606 2. Quantity Made 606
5. Marketing of Raisins and Currants 593	2. Quantity Made 606
6. Prices of Australian Sultanas and	§ 21. Agricultural Colleges and Experimental
Currants 593	Farms—
§ 16. Orchards and Fruit Gardens— 1. Progress of Cultivation	1. General 606 2. Agricultural Colleges and Experi-
1. Progress of Cultivation	mental Farms 607
3. Principal Fruit Crops 595	3. Agricultural and Stock Depart-
4. Imports and Exports of Fruit 596	ments 607
CHAPTER XX.—FARMYARD, § 1. Introductory—	DAIRY AND BEE PRODUCTS. § 4. Total Dairy Production 615
I. General 608	
Others Supervision of Industry 608	§ 5. Poultry Farming—
2. Official Supervision of Industry 608	§ 5. Poultry Farming— 1. General
2. Official Supervision of Industry	1. General 616
2. Official Supervision of Industry	1. General 616 2. Poultry Products 616 3. Oversea Trade in Poultry Products 616
2. Official Supervision of Industry 608 3. Stabilization Scheme 608 4. Mixed Farming 609 5. Factory System 609 6. Butter and Cheese Factories 609	1. General
2. Official Supervision of Industry 608 3. Stabilization Scheme 608 4. Mixed Farming 609 5. Factory System 609 6. Butter and Cheese Factories 609 7. Ottawa Conference 609	1. General 2. Poultry Products 3. Oversea Trade in Poultry Products. 616 5 6. Bee Farming 1. General 2. Production of Honey and Beeswax. 617
2. Official Supervision of Industry 608 3. Stabilization Scheme . 608 4. Mixed Farming . 609 5. Factory System . 609 6. Butter and Cheese Factories 7. Ottawa Conference . 609 \$ 2. Dairy Cattle and Dairy Products	1. General
2. Official Supervision of Industry 608 3. Stabilization Scheme . 608 4. Mixed Farming . 609 5. Factory System . 609 6. Butter and Cheese Factories 609 7. Ottawa Conference 609 \$ 2. Dairy Cattle and Dairy Products— 1. Dairy Herds . 610 2. Milk . 610	1. General
2. Official Supervision of Industry 608 3. Stabilization Scheme 608 4. Mixed Farming 609 5. Factory System 609 6. Butter and Cheese Factories 609 7. Ottawa Conference 609 2. Dairy Cattle and Dairy Products 1. Dairy Herds 610 2. Milk 610 5. Butter and Cheese 611	1. General 2. Poultry Products 3. Oversea Trade in Poultry Products. 616 5 6. Bee Farming 1. General 2. Production of Honey and Beeswax. 617
2. Official Supervision of Industry 608 3. Stabilization Scheme . 608 4. Mixed Farming . 609 5. Factory System . 609 6. Butter and Cheese Factories 609 7. Ottawa Conference 609 \$ 2. Dairy Cattle and Dairy Products— 1. Dairy Herds . 610 2. Milk . 610 5. Butter and Cheese 611 4. Condensed or Concentrated Milk 612	1. General
2. Official Supervision of Industry 608 3. Stabilization Scheme 608 4. Mixed Farming 609 5. Factory System 609 6. Butter and Cheese Factories 609 7. Ottawa Conference 609 2. Dairy Cattle and Dairy Products 610 2. Milk 610 3. Butter and Cheese 611 4. Condensed or Concentrated Milk 612 5. Oversea Trade in Butter, Cheese, and Milk 612	1. General
2. Official Supervision of Industry 608 3. Stabilization Scheme 668 4. Mixed Farming 609 5. Factory System 609 6. Butter and Cheese Factories 609 7. Ottawa Conference 609 2. Dairy Cattle and Dairy Products 610 2. Milk 610 3. Butter and Cheese 611 4. Condensed or Concentrated Milk 612 5. Oversea Trade in Butter, Cheese, and Milk 612 6. Local Consumption of Butter and	1. General 2. Poultry Products 3. Oversea Trade in Poultry Products. 616 5 6. Bee Farming— 1. General 2. Production of Honey and Beeswax. 617 3. Oversea Trade in Bee Products 5 7. Value of Farmyard, Dairy and Bee Products 618 5 8. Exports of Australian Farmyard, Dairy and Bee Products 619
2. Official Supervision of Industry 608 3. Stabilization Scheme 608 4. Mixed Farming 609 5. Factory System 609 6. Butter and Cheese Factories 609 7. Ottawa Conference 609 2. Dairy Cattle and Dairy Products 610 2. Milk 610 5. Butter and Cheese 611 4. Condensed or Concentrated Milk 612 5. Oversea Trade in Butter, Cheese, and Milk 612 6. Local Consumption of Butter and Cheese 613	1. General 2. Poultry Products 3. Oversea Trade in Poultry Products. 616 3. Oversea Trade in Poultry Products. 616 5 6. Bee Farming— 1. General 2. Production of Honey and Beeswax. 617 3. Oversea Trade in Bee Products 5 7. Value of Farmyard, Dairy and Bee Products 618 5 8. Exports of Australian Farmyard, Dairy and Bee Products 619 5 9. British Imports of Dairy Products— 1. Quantities and Values
2. Official Supervision of Industry 608 3. Stabilization Scheme 668 4. Mixed Farming 609 5. Factory System 609 6. Butter and Cheese Factories 609 7. Ottawa Conference 609 2. Dairy Cattle and Dairy Products 610 2. Milk 610 3. Butter and Cheese 610 4. Condensed or Concentrated Milk 612 5. Oversea Trade in Butter, Cheese, and Milk 612 6. Local Consumption of Butter and Cheese 613 Cheese 613 5. Pigs and Pig Products 613	1. General 2. Poultry Products 3. Oversen Trade in Poultry Products 5. 6. Bee Farming— 1. General 2. Production of Honey and Beeswax. 617 3. Oversea Trade in Bee Products 5. Value of Farmyard, Dairy and Bee Products 5. Value of Farmyard, Dairy and Bee Products 6. Exports of Australian Farmyard, Dairy and Bee Products 6. Exports of Australian Farmyard, Dairy and Bee Products 6. Exports of Australian Farmyard, Dairy and Bee Products 6. Exports of Australian Farmyard, Dairy and Bee Products 6. Exports of Dairy Products— 1. Quantities and Values 6. 619 2. Butter 6. 620
2. Official Supervision of Industry 608 3. Stabilization Scheme 608 4. Mixed Farming 609 5. Factory System 609 6. Butter and Cheese Factories 609 7. Ottawa Conference 609 2. Dairy Cattle and Dairy Products 610 2. Milk 610 5. Butter and Cheese 611 4. Condensed or Concentrated Milk 612 5. Oversea Trade in Butter, Cheese, and Milk 612 6. Local Consumption of Butter and Cheese 613 5. Pigs and Pig Products 613	1. General 2. Poultry Products 3. Oversea Trade in Poultry Products 56. Bee Farming— 1. General 2. Production of Honey and Beeswax. 617 3. Oversea Trade in Bee Products 618 7. Value of Farmyard, Dairy and Bee Products 618 8. Exports of Australian Farmyard, Dairy and Bee Products 619 9. British Imports of Dairy Products— 1. Quantities and Values
2. Official Supervision of Industry 608 3. Stabilization Scheme 668 4. Mixed Farming 609 5. Factory System 609 6. Butter and Cheese Factories 609 7. Ottawa Conference 609 2. Dairy Cattle and Dairy Products 610 2. Milk 610 3. Butter and Cheese 611 4. Condensed or Concentrated Milk 612 5. Oversea Trade in Butter, Cheese, and Milk 612 6. Local Consumption of Butter and Cheese 613 4. System 613 6. Jegs and Pig Products 613 6. Bacon and Hain 613 6. Pork Consumption 613	1. General
2. Official Supervision of Industry 608 3. Stabilization Scheme 608 4. Mixed Farming 609 5. Factory System 609 6. Butter and Cheese Factories 609 7. Ottawa Conference 609 2. Dairy Cattle and Dairy Products 610 2. Milk 610 3. Butter and Cheese 611 4. Condensed or Concentrated Milk 612 5. Oversea Trade in Butter, Cheese, and Milk 612 6. Local Consumption of Butter and Cheese 613 6. Joean Cheese 613 6. Pigs and Pig Products 613 6. Bigs 613 6. Local Cheese 613	1. General 2. Poultry Products 3. Oversea Trade in Poultry Products 5. 6. Boe Farming— 1. General 2. Production of Honey and Beeswax. 617 3. Oversea Trade in Bee Products 5. 7. Value of Farmyard, Dairy and Bee Products 618 5. Exports of Australian Farmyard, Dairy and Bee Products 619 5. Exports of Dairy Products— 1. Quantities and Values 2. Butter 3. Cheese 4. Bacon and Ham 620
2. Official Supervision of Industry 608 3. Stabilization Scheme 668 4. Mixed Farming 609 5. Factory System 609 6. Butter and Cheese Factories 609 7. Ottawa Conference 609 2. Dairy Cattle and Dairy Products 610 2. Milk 610 3. Butter and Cheese 611 4. Condensed or Concentrated Milk 612 5. Oversea Trade in Butter, Cheese, and Milk 612 6. Local Consumption of Butter and Cheese 613 4. System 613 6. Jegs and Pig Products 613 6. Bacon and Hain 613 6. Pork Consumption 613	1. General
2. Official Supervision of Industry 608 3. Stabilization Scheme 668 4. Mixed Farming 669 5. Factory System 669 6. Butter and Cheese Factories 669 7. Ottawa Conference 669 7. Ottawa Conference 609 \$ 2. Dairy Cattle and Dairy Products— 1. Dairy Herds 610 2. Milk 610 3. Butter and Cheese 611 4. Condensed or Concentrated Milk 612 5. Oversea Trade in Butter, Cheese, and Milk 612 6. Local Consumption of Butter and Cheese 613 4. Pigs and Pig Products— 1. Pigs 613 2. Bacon and Ham 613 3. Pork Consumption 613 4. Oversea Trade in Pig Products 614	1. General
2. Official Supervision of Industry 608 3. Stabilization Scheme 668 4. Mixed Farming 609 5. Factory System 609 6. Butter and Cheese Factories 609 7. Ottawa Conference 609 2. Dairy Cattle and Dairy Products 610 2. Milk 610 3. Butter and Cheese 611 4. Condensed or Concentrated Milk 612 5. Oversea Trade in Butter, Cheese, and Milk 612 6. Local Consumption of Butter and Cheese 613 7. Pigs 613 7. Pigs 613 7. Pigs 613 7. Pigs 613 7. Pork Consumption 613 7. Pork Consumption 613 7. Oversea Trade in Pig Products 614	1. General
2. Official Supervision of Industry 608 3. Stabilization Scheme 608 4. Mixed Farming 609 5. Factory System 609 6. Butter and Cheese Factories 609 7. Ottawa Conference 609 2. Dairy Cattle and Dairy Products 610 2. Milk 610 3. Butter and Cheese 611 4. Condensed or Concentrated Milk 612 5. Oversea Trade in Butter, Cheese, and Milk 612 6. Local Consumption of Butter and Cheese 613 3. Pigs and Pig Products 613 2. Bacon and Ham 613 3. Pork Consumption 613 4. Oversea Trade in Pig Products 614 CHAPTER XX § 1. General—	1. General 2. Poultry Products 3. Oversea Trade in Poultry Products 5. 6. Bee Farming— 1. General 2. Production of Honey and Beeswax. 617 3. Oversea Trade in Bee Products 5. 7. Value of Farmyard, Dairy and Bee Products 618 5. Exports of Australian Farmyard, Dairy and Bee Products 619 6. Exports of Dairy Products 1. Quantities and Values 2. Butter 2. Butter 3. Cheese 4. Bacon and Ham 620 5. Pork 6. Other Products 620 631.—FORESTRY. 6. Forestry Production— 646 656 657 658 658 659 659 650 650 650 650 650 650 650 650 650 650
2. Official Supervision of Industry 608 3. Stabilization Scheme 668 4. Mixed Farming 609 5. Factory System 609 6. Butter and Cheese Factories 609 7. Ottawa Conference 609 2. Dairy Cattle and Dairy Products 610 2. Milk 610 3. Butter and Cheese 611 4. Condensed of Concentrated Milk 612 5. Oversea Trade in Butter, Cheese, and Milk 612 6. Local Consumption of Butter and Cheese 613 7. Pigs 613 7. Pork Consumption 613 7. Oversea Trade in Pig Products 614 CHAPTER XX § 1. General— 1. Objects of Forestry 621	1. General
2. Official Supervision of Industry 608 3. Stabilization Scheme 608 4. Mixed Farming 609 5. Factory System 609 6. Butter and Cheese Factories 609 7. Ottawa Conference 609 2. Dairy Cattle and Dairy Products 610 2. Milk 610 3. Butter and Cheese 611 4. Condensed or Concentrated Milk 612 5. Oversea Trade in Butter, Cheese, and Milk 612 6. Local Consumption of Butter and Cheese 613 3. Pigs and Pig Products 613 2. Bacon and Ham 613 3. Pork Consumption 613 4. Oversea Trade in Pig Products 614 CHAPTER XX § 1. General—	1. General 2. Poultry Products 3. Oversea Trade in Poultry Products 5. 6. Bee Farming— 1. General 2. Production of Honey and Beeswax. 617 3. Oversea Trade in Bee Products 5. 7. Value of Farmyard, Dairy and Bee Products 618 5. Exports of Australian Farmyard, Dairy and Bee Products 619 6. Exports of Dairy Products 1. Quantities and Values 2. Butter 2. Butter 3. Cheese 4. Bacon and Ham 620 5. Pork 6. Other Products 620 631.—FORESTRY. 6. Forestry Production— 646 656 657 658 658 659 659 650 650 650 650 650 650 650 650 650 650
2. Official Supervision of Industry 608 3. Stabilization Scheme 668 4. Mixed Farming 609 5. Factory System 609 6. Butter and Cheese Factories 609 7. Ottawa Conference 609 2. Dairy Cattle and Dairy Products 610 2. Milk 610 3. Butter and Cheese 611 4. Condensed or Concentrated Milk 612 5. Oversea Trade in Butter, Cheese, and Milk 612 6. Local Consumption of Butter and Cheese 613 3. Pigs and Pig Products 613 2. Bacon and Ham 613 3. Pork Consumption 613 4. Oversea Trade in Pig Products 614 CHAPTER X § 1. General— 1. Objects of Forestry 621 2. Extent of Forests 621 3. Requisite Proportion of Forest Area 623	1. General 2. Poultry Products 3. Oversea Trade in Poultry Products 56. Bee Farming— 1. General 2. Production of Honey and Beeswax. 617 3. Oversea Trade in Bee Products 618 57. Value of Farmyard, Dairy and Bee Products 618 58. Exports of Australian Farmyard, Dairy and Bee Products 619 59. British Imports of Dairy Products— 1. Quantities and Values 620 3. Cheese 620 4. Bacon and Ham 620 5. Pork 620 6. Other Products 620 KI.—FORESTRY. 56. Forestry Production— 1. Timber 627 2. Other Forest Products 629 3. Value of Production 629
2. Official Supervision of Industry 608 3. Stabilization Scheme 668 4. Mixed Farming 669 5. Factory System 669 6. Butter and Cheese Factories 669 7. Ottawa Conference 669 2. Dairy Cattle and Dairy Products 610 2. Milk 610 3. Butter and Cheese 611 4. Condensed or Concentrated Milk 612 5. Oversea Trade in Butter, Cheese, and Milk 612 6. Local Consumption of Butter and Cheese 613 4. Oversea Trade in Figure 613 7. Pigs 613 7. Pigs 613 7. Pigs 613 7. Pigs 613 7. Pork Consumption 613 7. Oversea Trade in Pig Products 614 CHAPTER XI § 1. General— 1. Objects of Forestry 621 7. Extent of Forestry 621 7. Extent of Forestry 621	1. General 2. Poultry Products 3. Oversea Trade in Poultry Products 5. 6. Bec Farming— 1. General 2. Production of Honey and Beeswax. 617 3. Oversea Trade in Bee Products 5. 7. Value of Farmyard, Dairy and Bee Products 5 618 5. Exports of Australian Farmyard, Dairy and Bee Products 5. Exports of Australian Farmyard, Dairy and Bee Products 1. Quantities and Values 2. Butter 2. Butter 3. Cheese
2. Official Supervision of Industry 608 3. Stabilization Scheme 608 4. Mixed Farming 609 5. Factory System 609 6. Butter and Cheese Factories 609 7. Ottawa Conference 609 2. Dairy Cattle and Dairy Products 610 2. Milk 610 3. Butter and Cheese 611 4. Condensed or Concentrated Milk 612 5. Oversea Trade in Butter, Cheese, and Milk 612 6. Local Consumption of Butter and Cheese 613 3. Pigs and Pig Products 613 2. Bacon and Ham 613 3. Pork Consumption 613 4. Oversea Trade in Pig Products 614 CHAPTER X § 1. General 1. Objects of Forestry 621 2. Extent of Forestry 621 3. Requisite Proportion of Forest Area 623 § 2. Forestry Activities of the Commonwealth 623 § 3. State Forestry Departments 623	1. General
2. Official Supervision of Industry 608 3. Stabilization Scheme 608 4. Mixed Farming 609 5. Factory System 609 6. Butter and Cheese Factories 609 7. Ottawa Conference 609 2. Dairy Cattle and Dairy Products 610 2. Milk 610 3. Butter and Cheese 611 4. Condensed or Concentrated Milk 612 5. Oversea Trade in Butter, Cheese, and Milk 612 6. Local Consumption of Butter and 613 6. Local Consumption of Butter and 613 2. Bacon and Ham 613 3. Pork Consumption 613 4. Oversea Trade in Pig Products 614 CHAPTER X 5. CHAPTER X 5. I. General— 1. Objects of Forestry 621 2. Extent of Forestry 621 3. Requisite Proportion of Forest Area 623 5. Forestry Activities of the Commonwealth Government 623 5. State Forestry Departments— 1. Intoions 624	1. General 2. Poultry Products
2. Official Supervision of Industry 608 3. Stabilization Scheme 609 4. Mixed Farming 609 5. Factory System. 609 6. Butter and Cheese Factories 609 7. Ottawa Conference 609 2. Dairy Cattle and Dairy Products— 1. Dairy Herds 610 2. Milk 610 3. Butter and Cheese 611 4. Condensed or Concentrated Milk 612 5. Oversea Trade in Butter, Cheese, and Milk 612 6. Local Consumption of Butter and Cheese 613 7. Pigs 613 7. Pigs 613 7. Pigs 613 7. Pork Consumption 624 7. Porestry Activities of the Commonwealth 624 7. Inctions 624 7. Porest Reservations 624	1. General
2. Official Supervision of Industry 608 3. Stabilization Scheme 668 4. Mixed Farming 609 5. Factory System 609 6. Butter and Cheese Factories 609 7. Ottawa Conference 609 2. Dairy Cattle and Dairy Products 610 2. Milk 610 3. Butter and Cheese 611 4. Condensed of Concentrated Milk 612 5. Oversea Trade in Butter, Cheese, and Milk 612 6. Local Consumption of Butter and Cheese 613 7. Pigs 613 7. Pork Consumption 613 7. Oversea Trade in Pig Products 614 CHAPTER X S. 1. General 613 7. CHAPTER X S. 1. General 621 7. Objects of Forestry 621 7. Extent of Forests 621 7. Requisite Proportion of Forest Area 623 7. Forest Reservations 624 7. Forest Reservations 624 7. Forest Reservations 624 7. Sylvicultural Nurseries and Plantations 625	1. General 2. Poultry Products 3. Oversea Trade in Poultry Products 5. 6. Bee Farming— 1. General 2. Production of Honey and Beeswax. 617 3. Oversea Trade in Bee Products 5. Oversea Trade in Bee Products 6. 618 5. Value of Farmyard, Dairy and Bee Products 6. Exports of Australian Farmyard, Dairy and Bee Products 6. Exports of Australian Farmyard, Dairy and Bee Products 6. Exports of Dairy Products— 1. Quantities and Values 2. Butter 2. Butter 3. Cheese 4. Bacon and Ham 6.20 5. Pork 6. Other Products 6. Cother Products 6. Cother Products 6. Forestry Production— 1. Timber 2. Other Forest Products 6. Commercial Uses of Principal Australian 6. Timbers— 1. General 6. Coversea Trade— 6. Oversea Trade— 6. Overs
2. Official Supervision of Industry 608 3. Stabilization Scheme 609 4. Mixed Farming 609 5. Factory System. 609 6. Butter and Cheese Factories 609 7. Ottawa Conference 609 2. Dairy Cattle and Dairy Products— 1. Dairy Herds 610 2. Milk 610 3. Butter and Cheese 611 4. Condensed or Concentrated Milk 612 5. Oversea Trade in Butter, Cheese, and Milk 612 6. Local Consumption of Butter and Cheese 613 7. Pigs 613 7. Pigs 613 7. Pigs 613 7. Pork Consumption 624 7. Porestry Activities of the Commonwealth 624 7. Inctions 624 7. Porest Reservations 624	1. General 2. Poultry Products 3. Oversea Trade in Poultry Products 5. 6. Bec Farming— 1. General 2. Production of Honey and Beeswax. 617 3. Oversea Trade in Bee Products 5. Oversea Trade in Bee Products 5. Oversea Trade in Bee Products 618 5. Value of Farmyard, Dairy and Bee Products 9. Exports of Australian Farmyard, Dairy and Bee Products 1. Quantities and Values 2. Butter 2. Butter 3. Cheese 4. Bacon and Ham 620 5. Pork 6. Other Products 620 63. Other Products 6420 65. Other Products 653. Value of Products 6643 675. Other Forest Products 665 677. Commercial Uses of Principal Australian Timbers— 1. General 2. Lack of Uniformity in Nomenclature 658. Oversea Trade— 1. Imports 659 68. Oversea Trade— 1. Imports 669
2. Official Supervision of Industry 608 3. Stabilization Scheme 668 4. Mixed Farming 609 5. Factory System 609 6. Butter and Cheese Factories 609 7. Ottawa Conference 609 2. Dairy Cattle and Dairy Products 610 2. Milk 610 3. Butter and Cheese 611 4. Condensed of Concentrated Milk 612 5. Oversea Trade in Butter, Cheese, and Milk 612 6. Local Consumption of Butter and Cheese 613 7. Pigs 613 7. Pork Consumption 613 7. Oversea Trade in Pig Products 614 CHAPTER X S. 1. General 613 7. CHAPTER X S. 1. General 621 7. Objects of Forestry 621 7. Extent of Forests 621 7. Requisite Proportion of Forest Area 623 7. Forest Reservations 624 7. Forest Reservations 624 7. Forest Reservations 624 7. Sylvicultural Nurseries and Plantations 625	1. General 2. Poultry Products 3. Oversea Trade in Poultry Products 5. 6. Bee Farming— 1. General 2. Production of Honey and Beeswax. 617 3. Oversea Trade in Bee Products 5. Oversea Trade in Bee Products 6. 618 5. Value of Farmyard, Dairy and Bee Products 6. Exports of Australian Farmyard, Dairy and Bee Products 6. Exports of Australian Farmyard, Dairy and Bee Products 6. Exports of Dairy Products— 1. Quantities and Values 2. Butter 2. Butter 3. Cheese 4. Bacon and Ham 6.20 5. Pork 6. Other Products 6. Cother Products 6. Cother Products 6. Forestry Production— 1. Timber 2. Other Forest Products 6. Commercial Uses of Principal Australian 6. Timbers— 1. General 6. Coversea Trade— 6. Oversea Trade— 6. Overs

CHAPTER XX	II.—FISHERIES.
PAGE	PAGE
1. General—	§ 3. Oversea Trade in Fishery Products—
1. Fish Stocks	1. Imports of Fish 638 2. Exports of Fish 639 3. Exports of Pearl and Other Shell 639
etc	§ 4. The Commonwealth Department of Fish-
1. Boats and Men Engaged, and Take 636 2. Fish Preserving 637	eries 639 § 5. Trawling in Australian Waters 639
3. State Revenue from Fisheries 638	3 of Flaving in Australian Waters.
CHAPTER XXIII.—MANI	JFACTURING INDUSTRY.
1. Number and Classification of Factories-	§ 7. Salaries and Wages Paid and Value of
1. Number of Factories in each State 640	Production— 1. General 653
2. Classification of Factories, Australia 640	2. Salaries and Wages Paid 653
3. " States 641	3. Value of Power, Fuel and Light Used 657 4. ,, Materials Used 657
	5. Total value of Output
§ 2. Classification of Factories according to Number of Employees—	6. Value of Production
1. States 641	
2. Australia 642	§ 8. Value of Land, Buildings, Plant and Machinery—
	1. General
3. Power Used in Factories-	3. ,, Plant and Machinery 664
1. States 643	§ 9. Individual Industries—
2. Australia 643	1. General 665 2. Tanning, Currying and Leather
3. Classes of Industry 644	Dressing 666
	3. Soap and Candle Factories 667 4. Saw Mills, etc
§ 4. Employment in Factories—	5. Agricultural Implement Works 660
1. Total Number Employed 644	6. Engineering Works 670 7. Smelting, Converting, Refining and
2. Rates of Increase 645 3. Employees in Classes of Industry,	Rolling of Iron and Steel 670
Australia 646	8. Railway and Tramway Workshops 671 9. Extracting and Refining of Other
4. Employees in Classes of Industry, States	Metals and Alloys 672
5. Employees According to Nature of Employment 647	10. Bacon-curing Factories 672 11. Butter. Cheese, and Condensed Milk Factories 673
_	12. Meat and Fish Preserving Works 674
§ 5. Sex Distribution in Factories—	13. Bakeries 675 14. Jam and Fruit Preserving, Pickles,
r. Employment of Females 648	Sauces, and Vinegar Factories 675
2. Distribution of Employees accord-	15. Confectionery Factories 676 16. Grain Milling 677
ing to Sex 648 3. Rate of Variation for each Sex 649	17. Sugar Mills 678
4. Masculinity of Employees in Fac-	18. ,, Refinerles 679 19. Breweries 679
tories 649 5. Employment of Females in Particu-	20. Distilleries 681
lar Industries 649	21. Tobacco, etc., Factories 681 22. Woollen and Tweed Mills 682
	23. Boot Factories
§ 6. Child Labour in Factories—	Factories 684
1. Conditions of Child Labour 650	25. Dressmaking and Millinery Establishments 685
2. Average number of Children Em-	26. Printing and Binding Works 686
ployed 651 3. Percentage of Children on Total	27. Motor Vehicles and Cycles 687 28. Furniture, Cabinet Making and
3. Percentage of Children on Total Number of Employees 651	Upholstery 688
4. Industries Employing Child Labour 652 5. Apprenticeship 652	29. Electric Light and Power Works 688 30. Gas Works 688
CHAPTER XXIV.—WATER COI	NSERVATION AND IRRIGATION.
1. Artesian Water—	§ 2. Irrigation—
1. General 690	I. General 693
2. The Great Australian Artesian	2. Areas Irrigated 694
Basin 690 3. The Western Australian Basins 690	3. Crops on Irrigated Areas 694
4. The Murray River Basin 690	!

CHAPTER XXV.—LABOU	R, WAGES, AND PRICES.
PAGE	PAGI
A. PRICES.	B. WAGES—continued. § 3. The Basic Wage and Child Endowment in
\$ 1. Wholesale Prices— I. General	Australia— 1. The Basic Wage 2. Basic Wage Inquiry, 1934 3. State Basic Wage Rates
1. Introduction	Wage, 1920
\$ 3. Variations in the Cost of Food, Groceries, Rent, Clothing and Miscellaneous Expenditure ("C" Series.)— 1. General 2. Methods Adopted 699 3. Period Selected as Base 699 4. Variations in Cost in the Principal Towns 699 5. Relative Household Expenditure 701	2. Industrial Disputes involving Stoppage of Work, Classified in Industrial Froups
§ 4. Retail Price Index-numbers, 200 Towns— I. General	\$ 2. Fluctuations in Employment—
Industrial Arbitration Acts— 1. General	D. ASSOCIATIONS. § 1. Labour Organizations— I. Registration
4. Weighted Average Nominal Weekly Hours of Labour, Adult Males 714 5. Nominal and Real Wages 715	4. Federations of Employers' Associations
§ 1. Enumerations and Estimates 749	r. Variations in Natural Increase
§ 2. Accuracy of Estimates of Population 749	2. ,, ,, Net Immigration 771 § 7. Influences affecting Increase and Distri- bution 771
\$ 3. Censuses, 1881 to 1933— 1. Census of 1933	§ 8. Density— r. General 2. Position of the British Empire 3. 772
\$ 4. Distribution and Fluctuation of Population— 1. Present Number	§ 9. General Characteristics— 1. Sex Distribution
8. Principal Cities of the World 764	§ 11. Oversea Migration— 1. Oversea Migration during Present
1. Natural Increase	Century

Synopsis. xxi

CHAPTER XXVI.—PO	PULATION—continued.
§ 12. Immigration—	§ 13. Naturalization—
(A) THE ENCOURAGEMENT OF IMMI- GRATION INTO AUSTRALIA. 1. Joint Commonwealth and States'	1. Commonwealth Legislation 784 2. Certificates granted 784
Immigration Scheme	§ 14. Population of Territories 784
INTO AUSTRALIA. 1. Powers and Legislation of the Commonwealth	§ 15. The Aboriginal Population of Australia 785
Australia	§ 16. The Chinese in Australia 785
European Races 783 (C) PASSPORTS 783	§ 17. The Pacific Islanders in Australia 785
CHAPTER XXVII	-VITAL STATISTICS.
§ 1. Births—	§ 3. Deaths—continued.
	5. Infantile Deaths and Death Rates 811
2. Birth Rates 795	6. Deaths in Age Groups 815
3. ,, Of various Countries 796 4. Masculinity of Births 796	7. Deaths at Single Ages and in Age Groups 816
4. Masculinity of Births 796 5. Ex-nuptial Births 797	8. Deaths of Centenarians 816
6. Legitimations 798	 Length of Residence in Australia
7. Multiple Births	of Persons who died 817 10. Birthplaces of Persons who died 818
9. Birthplaces of Parents	10. Birthplaces of Persons who died 818
ro. Occupations of Fathers 800	12. Causes of Death 819
11. Mother's Age, Duration of Marriage, and Issue	13. Deaths from Specific Causes 825
12. Interval between Marriage and	14. Causes of Deaths in Classes 844 15. Ages at Death of Married Males and
First Birth 803	Females, and Issue 845
13. Interval between Birth and Regis-	16. Ages at Marriage of Deceased Males
tration of Birth 804	and Females, and Issue 846 17. Birthplaces of Deceased Married
§ 2. Marriages—	Males and Females, and Issue 847
1. Marriages, 1933 804	18. Occupations of Deceased Married
2. Marriage Rates in various Countries 805	Males, and Issue 848
3. Ages and Conjugal Condition at Marriage 805	§ 4. Australian Life Tables 848
4. Previous Conjugal Condition 807	§ 5. Registration of Births, Deaths, and
5. Birthplaces of Persons Married 807 6. Occupations and Ages of Bride-	Marriages in the Territory for the Seat of Government 848
grooms 807 7. Fertility of Marriages 808	
8. Celebration of Marriages 808	§ 6. Graphical Representation of Vital Statistics—
§ 3. Deaths—	1. General 849 2. Graphs of Annual Births, Mar-
1. Deaths, 1933 809 2. Crude Death Rates 809	2. Graphs of Annual Births, Marriages, and Deaths 849
3. Index of Mortality 809	3. Graphs of Annual Birth, Marriage,
4. Crude Death Rates of various Countries 810	and Death Rates, and Rate of Natural Increase 849
CHAPTER XXVIII.—!	MISCELLANEOUS.
§ 1. Patents, Trade Marks and Designs—	§ 5. Commonwealth Council for Scientific
1. Patents 850	and Industrial Research—
2. Trade Marks and Designs 850	1. General 853 2. Science and Industry Research Act
§ 2. Copyright-	2. Science and Industry Research Act
T. Legislation 851	1. Science and industry Endowment
2. Applications and Registrations 852	Act 1926 853 4. Work of the Council 853
§ 2. Local Option, and Reduction of Licences 852	
	§ 6 Australian Institute of Anatomy—
§ 4. Lord Howe Island—	1. Foundation of Institute 854
1. Area, Location, etc. 852 2. Settlement 852	2. Additions to Original Collection 854 3. Endowments for Orations and
2 Population 852	Lectures 855
4. Production, Trade, etc 853	4. Ultimate Scope of the Institute 855



Synopsis.

CHAPTER XXVIIIMI	SCELLANEOUS—continued.
	\$ 10. Film Censorship— 1. Legislation
\$ 1. General	§ 3. Select list of Representativo Works dealing with Australia 864
APPE	INDIX.
Chapter III.—General Government— § 1. Scheme of Parliamentary Government— 3. Governor-General and State Governors	The Financial Crisis—continued. 3. Attempts to meet the Situation
I. General	§ 12. Oil Shale and Mineral Oil— 1. Shale Oil 2. Production of Oil from Coal by the Hydrogenation Process 900 Chapter XIX.—Agricultural Production— § 4. Wheat— 7. Voluntary Wheat Pools 901
The Financial Crisis— 1. General	Chapter XXV.—Labour, Wages, and Prices— (A) PRICES— § 2. Retail Prices and House Rents 903

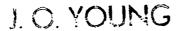
STATISTICAL SUMMARY.

STATISTICAL SUMMARY, AUSTRALIA.

	1	Years.					
Heading.	1871.	1881.	1891.	1901.	1911.	1921.	1933.
	_						
Mal			1,736,617				3,379,483
Population(s) { Femal							3,277,429 6,656,912
Dietha S N	0. 63,625	80,004	110,187	102,945	122,193	136,198	111,269
(100					27.21 47,869	24.95 54,076	16.78
Deaths $\left\{\begin{array}{cc} R_8 \end{array}\right\}$			14.84	12.22	10.66	9.91	59,117 8,92
Marriages $\left\{egin{array}{c} N \ m Rs \end{array} ight.$	0. 11,623	17,244	23,862	27,753		46,869 8.59	46,595 7.0 3
	1871-72.	1881-82.	1891-92.	1901-02.	1911-12.	1921-22.	1932-33.
Agriculture—					2		
Wheat Area, a Yld., bs.	s. 1,279,778 d. 11,917,741			5,115,965 38,561,619	7,427.834	9,719,042	15,765,504 213,926,981
ĻΑv.,	9.31	7.16	7.70	7 - 54	9.64	13.28	13.57
Area, a		194,816	246,129		616,794		1,027.262
Oats $$ { Yld., bs Av., ,	il. 4,251,630		5,726,256 23.27				16,159,628 15.7 3
(Area, a	s. 48,164	75,864	68,068	74,511	116,466	298,910	442,833
Barley Yld., bs	nl. 726,158		1,178,560		2,056,836		8,770,077
Area, a	15.08 142,078	17.84	284,428			305,186	19.58 228,260
Malze Yld., bs	al. 4,576,635	5,726,266		7,034,786	8,939,855		5,066,321
LAv. "	32.21	34 - 54	32.56		26.29		22.20
Hay Area, a							2,727,408 3,571,047
Av. ,	I.24		1.13	1.20	1.14	1.30	1.31
Area, a	s. 67,911		112,884	109,685			147,485
Potatoes(b) Yld., to	ns 212,896 3.13				301,489 2.31		384,271 2.61
(Area. a					101,010		212,842
Sugar Cane(*) \ Yld., to	ns 176,632	349,627	573 ₂ 573	1,367,802	1,682,250	2,436,890	3,703,188
(Av. ,, Area, a	25. 25 26,253			15.73 63,677			17.40
Vineyards { Wine, g		14,570			4,975,147		114,446 16,417,661
Total value all agricul	-	1		1			
tural production Pastoral, dairying, etc	£ 8,941,000	15,519,000	16,988,000	23,835,000	38,774,000	81,890,000	75,562,000
Sheep N	0. 40,072,955	65.002.710	106,421,068	72,040,211	96,886,234	86,119,068	112,926,931
Tive Stock Cattle	, 4,277,288	8,010,991	11,112,112	8,491,428	11,828,954	14,441,309	12.783,137
(a) Horses	, 701,530			1,620,420			1,765.437
Wool prod., lb. (greas	, 586,017				721.208.288	960,385	1,162,407 1,061,672,628
Butter production)	b. (d)	(d)	42,314,585	103,747,295	212,073,745	267,071,340	419.674.803
Cheese ,, }(e),	, (d)	(d)	10,130,945	11,845,153	15,886,712	32,653,003	36.933,306
Bacon and ham Total estimated value of	(d)	(d)	16,771,886	34,020,629	53,335,092	58,626,469	68,365,534
pastoral and dairyin							
production	£ 20,736,000	29,538,000	39,256,000	36,890,000	72,883,000	119,399,000	104,473,000
	1871.	1881.	1891.	1901.	1911.	1921.	1933.
Mineral production—	0						
Gold Silver and lead	£ 7,916,627 £ 36,046	5,194,390 45,622	5,281,861 3,736,352		10,551,624 3,022,177	4,018,685	6,406,069
Copper	£ 830,242	714,003	367,373	2,215,431	2,564,278	803,957	2,570,262 531,153
Tin	£ 24,020	1,145,889	560,502	448,234	1,209,973	418,418	540,331
Zinc Coal (Black)		200 637 865	2,979	4,067	1,415,169	283,455	283,845
Total (Black) Total value all minera production	1]	637,865 7,820,290		2,602,733	3,927,360 23,302,878	10,983,757	5,975,900
production	£ 9,190,330	7,020,290	12,074,106	41,010,7/2	43,302,070	19,977,384	17,651,202
Forestry production— Quantity of local tim						1921-22.	1932-33.
ber sawn or hewn 1,000 sup. ft	. (a)	(d)	(d)	452,131	604,794	500 405	207.555
Lious sup. 10	.) (6)	(4)	(40)	432,131	004,794	590,495	307,075

⁽a) At 31st December (d) Information not available, ended June.

⁽b) Partly estimated 1871 and 1881. (c) Area of productive cane. (e) Years ended December, except for last column which refers to year



STATISTICAL SUMMARY, AUSTRALIA-continued.

	Years.						
Heading.	1871.	1881.	1891.	1901.	1911.	1921-22.	1932-33.
Manufactories— No. of factories Hands employed No. Wages paid \$\frac{\pmathbf{x}}{2}\$ Value of production \$\frac{\pmathbf{x}}{2}\$ Total value of output \$\frac{\pmathbf{x}}{2}\$ Shipping—	(a)	(6)	(a)	(a) {	51,259,004		370,727 59,416,436 119,072,247
Oversea vessels No. ent. & cleared ton. Commerce—	2,748 1,312,642	3,284 2,549,364	3,778 4,726,307	4,028 6,541,991		3,111 9,081,278	3,114 11,841,640
Imports oversea £	17,017,000	29,067,000	37,711,000	42,434,000	66,967,488	103,066,436	(b) 58,013,860
,, per head £ Exports oversea £	10/3/3	12/16/2	11/16/0 36,043,000		70.482.258	18/14/1	8/15/8 (b) 96,857,471
,, per head £	12/19/6	12/2/8	11/5/6	13/2/2	17/13/10	23/4/1	14/13/4
Total oversea trade £ , per head £	38,742,000 23/2/9	56,595,000 24/18/10	73,754,000 23/1/6	92,130,000	146,449,746 32/12/0	230,912,971 41/18/2	(b) 154,871,331 23/9/0
Customs and excise				i			•
duties £ ,, per head £ Principal Oversea Ex-	(c)	4,809,326 2/2/5	7,440,869 2/6/7	8,656,530 2/5/8	13,515,005	27,565,199 5/0/1	
ports (d)—			c 0				
Wool $\begin{cases} \text{lb. (greasy)} \\ & \text{£} \end{cases}$	176,635,800 9,459,629	328,309,200 13,173,026	19,040,020	510,010,100 15,237,454	720,304,900	47,977,044	1,005,417,253 36,406,990
Wheat { cental £	479,954	3,218,792	5,876,875	12,150,035	33,088,704	59,908,334	71,733,563
> +ong	193,732 12,988	1,189,762 49,549	1,938,864	2,774,643 96,814	9,641,608	359,734	17,804,849 631,459
Flour \ £	170,415	519,635	33,363 328,423	589,604	1,391,529	5,519,881	4,148,973
Butter $\left\{\begin{array}{cc} \text{Ib.} \\ \mathfrak{L} \end{array}\right\}$	1,812,700 45,813	1,298,800 39,383	4,239,500 206,868	1,451,168	4,637,362	127,347,400 7,968,078	226,329,334 9,264,665
Skins and hides £	100,123	316,878	873,695	1,250,938	3,227,236	3,136,810	2,366,941
Tallow £ Meats £	914,278 566,780	644,149 362,965	571,069 460,894	677,745 2,611,244		1,441,795 5,542,102	790,405 5,998,187
Timber (undressed) £	42,586	118.117	38,448	731,301	1,023,960	1,158,166	275,491
Gold £	7,184,833 37,891	6,445,365 57,954	5,703,532 1,932,278	14,315,741 2,250,253	12,045,766 3,212,584		22,544,252 3,179,412
Copper £	598,538	676,515	417,687	1,619,145	2,345,961	705,358	248,897
Coal £ Govt. Railways—	¥34,355	361,081	645,972	986,957	900,622	1,099,899	281,512
Lgth. of line open, mls.	970	3,832	9,541	12,579		23,502	
Capital cost £ Cross revenue £	19,269,786	42,741,350	99,764,090 8,654,085	123,223,779	152,194,603	244,353,233	
Working expenses £ Per cent. of working	1,102,650 608,332		5,630,182				
expenses on earnings % Postal—	55.17	54.77	65.06	64.63	61.33	78.07	72.43
Letters and postcards dealt with No.	24,382,000	67 640 000	757 007 000	220 852 000	452 062 000	661 072 105	(e) 752,755,100
" per head " Newspapers dealt with	14.54	29.61	49.07	58.26	100.90	102.01	
No. per head ,, Cheque-paying Banks(f)—	3,336,000 7·95	38,063,000 16.66	85,280,000 26.61	1 02,727,0 00 27.10	141,638,000 31.54	140,477,184 25.50	140,733,500 21.2 3
Note circulation £	2,456,487	3,978,711	4,417,269	3,399,462	3,718,458	(g) 213,868	180,397
Coin & bullion held £ Advances £	6.168,869 26,039,573	9,108,243	16,712,923 129,741,583	19,780,528	33,470,770 108,578,774	21,020,832	2,806,787 259,913,138
Deposits £	21,856,959	53,849,455		91,487,148	143,446,910	273,866,737	(i) 319,776,090
Savings Banks(j)— Total deposits £ Aver. per head of	3,193,285	7,854,480	15,536,592	30,882,645	59,393,682	(<i>h</i>) 154,396,051	202,282,000
population £	1/18/9	3/10/5	4/18/7	8/3/0	13/8/5	28/0/4	30/10/2
						1921.	1932.
State Schools— Number of schools	2,502	4,494	6,231	7,012	8,060	9,445	10,246
Teachers No.	4,641	9,028	12,564	14,500	16,971	26,120	32,725
Enrolment . ,,	236,710	432,320	561,153	638,478	638,850	819,042	934,075

⁽a) Owing to variation in classification and lack of information effective comparison is impossible.

(b) British currency values. The corresponding recorded values were Imports £58,013,860, and Exports £121,267,974.

(c) Not available. (d) Australian produce, except gold, which includes re-exports.

(f) Figures for the first three years are averages for the December quarter; the remainder for the June quarter. (2) Decrease due to prohibition of re-issue. (h) Includes Commonwealth Savings Bank Deposits. (i) Government Set off accounts, Interstate (Commonwealth Bank) excluded.

(g) First three years—at 31st December; remainder, 30th June.


CHRONOLOGICAL TABLE.

CHRONOLOGICAL TABLE OF CHIEF EVENTS SINCE THE ESTABLISHMENT OF SETTLEMENT IN AUSTRALIA.

NOTE.—The Government was centralized in Sydney, New South Wales, up to 1825, when Tasmania (Van Diemen's Land) was made a separate colony. In the Table, the names now borne by the States serve to indicate the localities.

Year

- 1788 N.S.W.—Arrival of "First Fleet" at Botany Bay. Land in vicinity being found unsuitable for settlement, the expedition moved to Sydney Cove. Formal proclamation of colony on 7th February. Branch Settlement established at Norfolk Island. French navigator Lapérouse visited Botany Bay. First cultivation of wheat and barley. First grape vines planted.
- 1789 N.S.W.—First wheat harvest at Parramatta, near Sydney. Discovery of Hawkesbury River.
- 1790 N.S.W.—"Second Fleet" reached Port Jackson. Landing of the New South Wales Corps.
- 1791 N.S.W.—Arrival of "Third Fleet." Territorial seal brought by Governor King.
- 1792 N.S.W.—Visit of Philadelphia, first foreign trading vessel.
- 1793 N.S.W.—First free immigrants arrived in the Bellona. First Australian church opened at Sydney. Tas.—D'Entrecasteaux discovered the Derwent River.
- 1794 N.S.W.—Establishment of settlement at Hawkesbury River.
- 1795 N.S.W.—Erection of the first printing press at Sydney. Descendants of strayed cattle discovered at Cowpastures, Nepean River.
- 1796 N.S.W.—First Australian theatre opened at Sydney. Coal discovered by fishermen at Newcastle.
- 1797 N.S.W.—Introduction of merino sheep from Cape of Good Hope.
- 1798 Tas.—Insularity of Tasmania proved by voyage of Bass and Flinders.
- 1800 N.S.W.—Hunter River coal mines worked. First Customs House in Australia established at Sydney. Flinders' charts published.
- 1801 N.S.W.—First colonial manufacture of blankets and linen.
- 1802 Vic.—Discovery of Port Phillip by Lieut. Murray. S.A.—Discovery of Spencer's and St. Vincent Gulfs by Flinders. Q'land.—Discovery of Port Curtis and Port Bowen by Flinders.
- 1803 N.S.W.—First Australian wool taken to England by Capt. Macarthur. Issue of "The Sydney Gazette," first Australian newspaper. Vic.—Attempted settlement at Port Phillip by Collins. Discovery of Yarra by Grimes. Tas.—First settlement formed at Risdon by Lieut. Bowen.
- 1804 N.S.W.—Insurrection of convicts at Castle Hill. Vic.—Abandonment of settlement at Port Phillip. Tas.—Foundation of settlement at Hobart by Collins, and at Yorktown by Colonel Paterson.
- 1805 N.S.W.—First extensive sheep farm established at Camden by Capt. Macarthur. Portion of settlers from Norfolk Island transferred to Tasmania.
- 1806 N.S.W.—Shortage of provisions. Tas.—Settlement at Launceston.
- 1807 N.S.W.—Final transfer of convicts from Norfolk Island. First shipment of merchantable wool (245 lb.) to England.
- 1808 N.S.W.—Deposition of Governor Bligh.
- 1809 N.S.W.—Isaac Nichols appointed to supervise delivery of overseas letters.
- 1810 N.S.W.—Post-office officially established at Sydney, Isaac Nichols first post-master. First race meeting in Australia at Hyde Park, Sydney. Tas.—First Tasmanian newspaper printed.
- 1813 N.S.W.—Passage across Blue Mountains discovered by Wentworth, Lawson, and Blaxland. Macquarie River discovered by Evans.
- 1814 N.S.W.—Flinders suggested the name "Australia," instead of "New Holland." Creation of Civil Courts.
- 1815 N.S.W.—First steam engine in Australia erected at Sydney. Lachlan River discovered by Evans. Tas.—Arrival of first immigrant ship with free settlers. First export of wheat to Sydney.



- 1816 N.S.W.—Botanic Garden formed at Sydney.
- 1817 N.S.W.—Oxley's first exploration inland. Discovery of Lakes George and Bathurst and the Goulburn Plains by Meehan and Hume. First bank in Australia—Bank of New South Wales—opened at Sydney.
- 1818 N.S.W.—Liverpool Plains, and the Peel, Hastings, and Manning Rivers discovered by Oxley, and Port Essington by Captain King.
- 1819 N.S.W.—First Savings Bank in Australia opened at Sydney.
- 1820 Tas.—First importation of pure merino sheep.
- 1821 Tas.—Establishment of penal settlement at Macquarie Harbour.
- 1823 N.S.W.—New South Wales Judicature Act passed. Discovery of gold at Fish River by Assistant-Surveyor McBrien. Qld.—Brisbane River discovered by Oxlev.
- N.S.W.—Constituted a Crown Colony. Executive Council formed. Establishment of Supreme Court at Sydney, and introduction of trial by jury. First Australian Enactment (Currency Bill) passed by the Legislative Council. Proclamation of freedom of the press. First manufacture of sugar. Vic.—Hume and Hovell, journeying overland from Sydney, arrived at Corio Bay. Qld.—Penal settlement founded at Moreton Bay (Brisbane). Fort Dundas Settlement formed at Melville Island, N. Terr.
- 1825 N.S.W.—Extension of western boundary to 129th meridian. Tas.—Separation of Van Diemen's Land (Tasmania). Qld.—Major Lockyer explored Brisbane River to its source, and discovered coal.
- 1826 N.S.W.—Settlement in Illawarra District. Vic.—Settlement at Corinella, Western Port, formed by Captain Wright.
- 1827 N.S.W.—Colony became self-supporting. Qld.—Darling Downs and the Condamine River discovered by Allan Cunningham. W.A.—Military Settlement founded at King George's Sound by Major Lockyer. First official claim of British Sovereignty over all Australia.
- 1828 N.S.W.—Second constitution. First Census. Sturt's expedition down Darling River. Cotton first grown in Sydney Botanical Gardens. Gas first used at Sydney. Richmond and Clarence Rivers discovered by Captain Rous. Vic.—Abandonment of settlement at Western Port. Qld.—Cunningham discovered a route from Brisbane to the Darling Downs, and explored Brisbane River.
- 1829 N.S.W.—Sturt's expedition down Murrumbidgee River. W.A.—Foundation of settlement at Swan River. Foundation of Perth.
- 1830 N.S.W.—Insurrection of convicts at Bathurst. Sturt, voyaging down Murrum-bidgee and Murray Rivers, arrived at Lake Alexandrina. Tas.—Trouble with natives. Black line organized to force aborigines into Tasman's Peninsula, but failed. Between 1830 and 1835, however, George Robinson, by friendly suasion, succeeded in gathering the small remnant of aborigines (203) into settlement on Flinders Island.
- 1831 N.S.W.—Crown lands first disposed of by public competition. Mitchell's explorations north of Liverpool Plains. Arrival at Sydney of first steamer, Sophia Jane, from England. SS. Surprise, first steamship built in Australia, launched at Sydney. First coal shipped from Australian Agricultural Company's workings at Newcastle, N.S.W. First assisted immigration to N.S.W. S.A.—Wakefield's first colonization committee. W.A.—Appointment of Executive and Legislative Councils.
- 1832 N.S.W.—State Savings Bank established.
- 1833 N.S.W.—First School of Arts established at Sydney.
- 1834 N.S.W.—First settlement at Twofold Bay. Vic.—Settlement formed at Portland Bay by Henty Bros. Qld.—Leichhardt reached Gulf of Carpentaria. S.A.—Formation of the South Australian Association. W.A.—Severe reprisals against natives at Pinjarrah.
- 1835 Vic.—John Batman arrived at Port Phillip; made treaty with the natives for 600,000 acres of land; claim afterwards disallowed by Imperial Government. Foundation of Melbourne.

- 1836 N.S.W.—Mitchell's overland journey from Sydney to Cape Northumberland. Vic.—Proclamation of Port Phillip district as open for settlement. S.A.—Settlement founded at Adelaide under Governor Hindmarsh.
- 1837 N.S.W.—Appointment in London of Select Committee on Transportation. Vic.— Melbourne named by Governor Bourke. First overlanders from Sydney arrived at Port Phillip.
- 1838 N.S.W.—Discontinuance of assignment of convicts. Qld.—Settlement of German missionaries at Brisbane. S.A.—"Overlanding" of cattle from Sydney to Adelaide along the Murray route by Hawden and Bonney. Settlement at Port Essington, Northern Territory, formed by Captain Bremer.
- 1839 N.S.W.—Gold found at Vale of Clwydd by Count Strzelecki. S.A.—Lake Torrens discovered by Eyre. Port Darwin discovered by Captain Stokes. W.A.— Murchison River discovered by Captain Grey.
- 1840 N.S.W.—Abolition of transportation to New South Wales. Land regulations—
 proceeds of sales to be applied to payment for public works and expenditure
 on immigration. Vic.—Determination of northern boundary. Qld.—Penal
 settlement broken up and Moreton Bay district thrown open. S.A.—Eyre
 began his overland journey from Adelaide to King George's Sound.
- 1841 N.S.W.—Gold found near Hartley by Rev. W. B. Clarke. W.A.—Completion of Eyre's overland journey from Adelaide to King George's Sound. Tas.— Renewal of transportation.
- 1842 N.S.W.—Incorporation of Sydney. Vic.—Incorporation of Melbourne. S.A.—Discovery of copper at Kapunda.
- 1843 N.S.W.—First Representative Constitution (under Act of 1842). First Manufacture of tweed. Qld.—Moreton Bay granted legislative representation.
- 1844 S.A.—Sturt's · last expedition inland. Qld.—Leichhardt's expedition from Condamine River to Port Essington.
- 1845 N.S.W.—Mitchell's explorations on the Barcoo. Qld.—Explorations by Mitchell and Kennedy. S.A.—Discovery of the Burra copper deposits. Sturt discovered Cooper's Creek.
- 1846 N.S.W.—Initiation of meat preserving. Qld.—Foundation of settlement at
 Port Curtis. S.A.—Proclamation of North Australia. W.A.—Foundation
 of New Norcia (Benedictine) Mission.
- 1847 N.S.W.—Iron smelting commenced near Berrima. Overland mail established between Sydney and Adelaide. Vic.—Melbourne created a City. Qld.— Explorations by Leichhardt, Burnett, and Kennedy.
- 1848 Qld.—Leichhardt's last journey. Kennedy speared by the blacks at York Peninsula. Chinese brought in as shepherds.
- 1849 N.S.W.—Indignation of colonists at arrival of convict ship Hashemy. Exodus of population to goldfields of California. Vic.—Randolph prevented from landing convicts. Qld.—Assignation of convicts per Hashemy to squatters on Darling Downs. W.A.—Commencement of transportation to Western Australia.
- 1850 N.S.W.—Final abolition of transportation. First sod of first Australian railway turned at Sydney. Vic.—Gold discovered at Clunes by Hon. W. Campbell. Representative government granted. S.A.—Representative government granted. W.A.—Pearl oysters found by Lieut. Helpman at Saturday Island Shoal. Tas.—Representative government granted. Sydney University founded.
- 1851 N.S.W.—Payable gold discovered by Hargraves at Lewis Ponds and Summer-hill Creek. Telegraph first used. Vic.—Separation of Port Phillip—erected into independent colony under the name of Victoria. Discovery of gold in various localities. "Black Thursday," 6th Feb., a day of intense heat. W.A.—Proclamation of Legislative Council Act.
- 1852 N.S.W.—Arrival of the Chusan, first P. and O. mail steamer from England. S.A.— First steamer ascended the Murray River to the junction with the Darling. Tas.—Meeting of first elective Council protests against transportation. Payable gold discovered at The Nook, near Fingal, and at Nine Mile Springs.



- 1853 Tas.—Abolition of transportation. Vic.—Melbourne University founded.
- 1854 Vic.—Opening of first Victorian railway—Flinders-street to Port Melbourne. Riots on Ballarat gold-fields. Storming of the Eureka Stockade, 3rd Dec.
- 1855 N.S.W.—Opening of railway—Sydney to Parramatta. Mint opened. Gregory's expedition in search of Leichhardt.
- 1856 N.S.W.—Pitcairn Islanders placed on Norfolk Island. W.A.—A. C. Gregory's expedition in search of Leichhardt. Responsible Government in N.S.W., Vic., S.A., and Tas. (Act of 1855).
- 1857 N.S.W.—Wreck of the *Dunbar* (119 lives lost), and *Catherine Adamson* (21 lives lost), at Sydney Heads. Select Committee on Federation. Vic.—Manhood suffrage and vote by ballot. S.A.—Passage of Torrens' Real Property Act.
- 1858 N.S.W.—Establishment of manhood suffrage and vote by ballot. Telegraphic communication between Sydney, Melbourne, and Adelaide. Qld.—Canoona gold rush.
- 1859 Qld.—Proclamation of Queensland as separate colony. Tas.—First submarine cable, via Circular Head and King Island to Cape Otway.
- 1860 Vic.—Burke and Wills left Melbourne and crossed to Gulf of Carpentaria. S.A.—
 Copper discoveries at Wallaroo and Moonta. McDouall Stuart reached centre of continent and named "Central Mount Stuart."
- 1861 N.S.W.—Anti-Chinese riots at Lambing Flat and Burrangong gold-fields. Opening of first tramway in Sydney. Regulation of Chinese immigration. Vic.—Burke and Wills perished at Cooper's Creek, near Innamincka, S.A.
- 1862 N.S.W.—Abolition of State aid to religion. Real Property Act. S.A.—Stuart crossed the Continent from south to north. W.A.—First export of pearlshell.
- 1863 Vic.—Intercolonial Conference at Melbourne. S.A.—Northern Territory taken over. W.A.—Initiation of settlement in the North-west district. Henry Maxwell Lefroy discovered and traversed area now comprised in the Coolgardie-Kalgoorlie gold-field.
- 1864 Qld.—First railway begun and opened. First sugar made from Queensland cane. Tas.—First successful shipment of English salmon ova
- 1865 N.S.W.—Destruction by fire of St. Mary's Cathedral, Sydney.
- 1866 N.S.W.—Passage of Public Schools Act of (Sir) Henry Parkes. S.A.—Introduction of camels for exploration, etc.
- 1867 Vic.—Imposition of protective tariff. Qld.—Discovery of gold at Gympie.
- 1868 N.S.W.—Attempted assassination of the Duke of Edinburgh at Clontarf, near Sydney. W.A.—Arrival of the *Hougomont*, last convict ship. Tas.—First sod of first railway (Launceston and Western) turned by Duke of Edinburgh.
- 1869 W.A.—First telegraph line opened from Perth to Fremantle.
- 1870 N.S.W.—Intercolonial Exhibition opened at Sydney. Imperial troops withdrawn. Vic.—Intercolonial Congress at Melbourne. S.A.—Commencement of transcontinental telegraph.
- 1871 N.S.W.—Permanent military force raised. W.A.—Passage of Elementary Education Act. Forrest's explorations. Tas.—Discovery of tin at Mount Bischoff. Launceston-Western railway opened for traffic.
- 1872 N.S.W.—International Exhibition at Sydney. Vic.—Mint opened. S.A.—Cable from Java to Port Darwin. Completion of transcontinental telegraph line.
- 1873 N.S.W.—Intercolonial Conference at Sydney. First volunteer encampment. Inauguration of mail service with San Francisco.
- 1874 N.S.W.—Triennial Parliaments Act passed. Intercolonial Conference. W.A.— John and Alexander Forrest arrived at Overland Telegraph from Murchison. S.A.—University of Adelaide founded.
- 1875 Qld.—Transfer of Port Albany Settlement to Thursday Island.
- 1876 N.S.W.—Completion of cable—Sydney (La Perouse) to Wellington (Wakapuaka).
 W.A.—Giles crossed colony from east to west. Tas.—Death of Truganini, last representative of Tasmanian aborigines.
- 1877 W.A.—Opening of telegraphic communication with South Australia.

- 1878 Qld.—Restriction of Chinese immigration. Introduction of telephone into Australia.
- 1879 N.S.W.—First artesian bore at Killara. International Exhibition at Garden Palace, Sydney. First steam tramway. W.A.—A. Forrest's explorations in the Kimberley district, and discovery of the Fitzroy pastoral country.
- 1880 N.S.W.—Public Instruction Act passed. Vic.—Opening of first Victorian International Exhibition at Melbourne. First Australian Telephone Exchange opened in Melbourne.

Federal Conference at Melbourne and Sydney.

- 1881 N.S.W.—Further restrictions on Chinese immigration.
 Visit to Australia of T.R.H. Prince Albert Victor and Prince George.
- 1882 W.A.—Nugget of gold found between Roebourne and Cossack.
- 1883 N.S.W.—Discovery of silver at Broken Hill. Completion of railway between New South Wales and Victoria. Qld.—Annexation of New Guinea repudiated by Imperial authorities.
 Federal Conference held at Sydney. Federal Council created.
- 1884 Federation Bill passed in Victoria and rejected in New South Wales. British protectorate declared over New Guinea.
- 1885 N.S.W.—Military contingent sent to the Sudan. Opening of the Broken Hill Proprietary Silver Mines. W.A.—Gold found by prospectors on the Margaret and Ord Rivers in the Kimberley district. Tas.—Silver-lead discovered at Mount Zeehan.
- 1886 Tas.—Discovery of gold and copper at Mount Lyell.

 First session of Federal Council met at Hobart on the 26th January.
- 1887 N.S.W.—Disaster at Bulli coal mine (81 lives lost). S.A.—International Exhibition at Adelaida. W.A.—Cyclone destroyed nearly the whole pearling fleet off the Ninety-Mile Beach—200 lives lost. Gold discovered at Southern Cross.

 First "Colonial" Conference in London. Australasian Naval Defence Force Act passed.
- 1888 N.S.W.—Centennial celebrations. Restrictive legislation against Chinese, imposing poll-tax of £100. Vic.—Second Victorian International Exhibition held at Melbourne. Qld.—Railway communication opened between Sydney and Brisbane.

Conference of Australian Ministers at Sydney to consider question of Chinese immigration. First meeting of the Australasian Association for the Advancement of Science held in Sydney.

- 1889 Qld.—Direct railway communication established between Brisbane and Adelaide. W.A.—Framing of new Constitution. Tas.—University of Tasmania founded.
- 1890 W.A.—Responsible Government granted.
 Meeting at Melbourne of Australasian Federation Conference.
- 1891 N.S.W.—Election to Legislative Assembly of 35 Labour members. Arrival of Australian Auxiliary Squadron. Cessation of assisted immigration. W.A.— Discovery of gold on the Murchison.

First Federal Convention in Sydney: draft bill framed and adopted.

- 1892 W.A.—Discovery of gold by Messrs. Bayley and Ford at Coolgardie.
- 1893 N.S.W.—Departure by the Royal Tar of colonists for "New Australia." Financial crisis, chiefly affecting the eastern States.
- 1895 N.S.W.—Free-trade tariff. Land and income taxes introduced. Conference of Premiers on Federation at Hobart.
- 1896 N.S.W.—People's Federal Convention at Bathurst.
- 1897-8 Sessions of Federal Convention at Adelaide, Sydney, and Melbourne.
- 1898 N.S.W.—First surplus of wheat for export.

Draft Federal Constitution Bill submitted to electors in Victoria, New South Wales, South Australia, and Tasmania. Requisite statutory number of votes not obtained in New South Wales.

J. O. YOUNG

- 1899 First contingent of Australian troops sent to South Africa. Conference of Premiers in Melbourne to consider amendments to Federal Constitution Bill. Referendum—Bill accepted by New South Wales, Victoria, Queensland, South Australia, and Tasmania. First Labour Government (Queensland).
- 1900 N.S.W.—Old-age pensions instituted.

 Contingents of naval troops sent to China. Commonwealth Constitution
 Act received Royal Assent, 9th July. Proclamation of Commonwealth
 signed, 17th September. Mr. (afterwards Sir) Edmund Barton formed first
 Federal Ministry.
- 1901 Vic.—Old-age pensions instituted. Proclamation of the Commonwealth at Sydney. First Federal Parliament opened at Melbourne by the Duke of Cornwall and York. Interstate freetrade established.
- 1902 N.S.W.—Disastrous explosion at Mount Kembla Colliery—95 lives lost. W.A.— Opening of pumping station at Northam in connexion with Gold-fields water supply. Completion of Pacific Cable (all-British). First Federal Tariff.
- 1903 W.A.—Coolgardie and Kalgoorlie Water Supply Scheme completed. Inauguration of the Federal High Court.
- 1905 N.S.W.—Re-introduction of assisted immigration.
- 1906 Wireless telegraphy installed between Queenscliff, Vic., and Devonport, Tas.

 Papua taken over by Commonwealth.
- 1907 N.S.W.—Telephone, Sydney to Melbourne, opened. First telephone trunk line service between Capital Cities, i.e., Sydney and Melbourne. Imperial Conference in London.
- 1908 Canberra chosen as site of Federal Capital. Visit of U.S.A. fleet to Australia.
- 1909 Imperial Defence Conference in London—Commonwealth ordered two destroyers and one first-class cruiser for fleet unit. Visit of Lord Kitchener to report and advise on Commonwealth military defence. Queensland University founded.
- 1910 Referendum on financial relations between the Commonwealth and the States.

 Penny Postage. Arrival of the Yarra and Parramatta, first vessels built for the Royal Australian Navy. Australian Notes Act passed and first Commonwealth notes issued. Admiral Sir R. Henderson visited Australia to advise on naval defence.
- 1911 First Federal Census. Transfer of Northern Territory to Commonwealth. Introduction of compulsory military training. Launch of destroyer Warrego at Sydney. Establishment of penny postage to all parts of British Empire. University of Western Australia founded.
- 1912 Opening of Commonwealth Bank. First payments of Maternity Bonus. First sod turned at Port Augusta of Trans-Australian Railway (Port Augusta to Kalgoorlie).
- 1913 Arrival of battle cruiser Australia, and cruisers Melbourne and Sydney. Federal
 Capital named Canberra and foundation stone laid. Appointment of Interstate Commission.
- 1914 Visit of General Sir Ian Hamilton to report on military defence scheme. Double dissolution of Federal Parliament. Visit of British Association for the Advancement of Science.

European War declared 4th August. Australian Navy transferred to British Navy. Australian offer to equip and furnish 20,000 troops accepted. German possessions in South-West Pacific seized by Australian Naval and Military Expeditionary Force. German cruiser Emden destroyed by H.M.A.S. Sydney at Cocos Islands, 9th November. First contingent landed in Egypt. Australian and New Zealand Army Corps (A.N.Z.A.C.) formed under Sir William Birdwood.

1915 Opening of Broken Hill Proprietary's Ironworks at Newcastle, N.S.W. Navy
Department created.

Australian and New Zealand troops landed at Gallipoli, 25th April. Battle of Sari Bair (Lone Pine), 6th-10th August. Evacuation, 18th-20th December. Australian warships with Grand Fleet, in Atlantic, Malaysia, and elsewhere overseas during remainder of war.

1916 Purchase of steamships by the Commonwealth.

Australian and New Zealand mounted troops organized in mounted divisions and camel corps, operating thereafter in Egypt, Palestine, and Syria. Battle of Romani, 4th August. Other troops with reinforcements organized as four infantry divisions (1st, 2nd, 4th, and 5th) with some other units, and transferred to France. Fromelles, 19th July; the Somme, set July-18th November (Pozieres, Mouquet Farm, Flers). 3rd Division, formed in Australia, landed in France. First proposal for compulsory military service defeated by referendum.

1917 National Ministry formed. Kalgoorlie-Port Augusta railway completed.

German withdrawal from Somme; Arras offensive (Bullecourt, 11th April and 3rd May); Messines, 7th June; Third Battle of Ypres, 1st July-10th November (Menin Road, Polygon Wood, Broodseinde, Passchendaele). Palestine—Gaza, 26th March, 19th April, 31st October (Beersheba). Australian Flying Corps operating with R.F.C. in Palestine and France. Second proposal for compulsory military service defeated by referendum.

1918 Population of Australia reached 5,000,000. Australia House (Strand, London) opened by the King.

Five Australian divisions in France formed into army corps, 1st January. Sir William Birdwood succeeded by Sir John Monash, 30th May. Defensive campaign on Somme, 21st March-25th April, Dernancourt, Villers-Bretonneux); Battles of the Lys, 9th-29th April (Hazebrouck); Hamel, 4th July; Battle of Amiens, 8th August; Mont St. Quentin, 31st August; Hindenburg Line, 18th September-5th October. Palestine—Megiddo, 19th September; Damascus, 1st October. Armistice with Germany, 11th November. Repatriation Department created.

- 1919 Mr. Hughes and Mr. Cook represented Australia at Peace Conference. Return of Australian troops. Aerial flight England to Australia by Capt. Sir Ross Smith and Lieut. Sir Keith Smith. Visit to Australia of General Sir W. R. Birdwood. Visit of Admiral Lord Jellicoe. Peace Treaty signed at Versailles, 28th June.
- 1920 Visit to Australia of H.R.H. the Prince of Wales. Wholesale prices reached a point more than double the 1914 level.
- 1921 Second Commonwealth Census. Germany's indemnity fixed (Australia's share approximately £63,000,000). Mandate given to Australia over Territory of New Guinea. First direct wireless press message, England to Australia.
- 1922 First lock on River Murray opened at Blanchetown, South Australia. Queensland Legislative Council abolished.
- 1923 First sod turned on the site of Federal Parliament House at Canberra.
- 1924 H.M.A.S. Australia was sunk in accordance with Washington Treaty. Visit of British cruiser squadron. Directorate of Commonwealth Bank appointed. Australian Loan Council formed.
- 1925 Visit of American fleet. Solar Observatory established at Canberra. Brisbane-Grafton railway joining Sydney and Brisbane by uniform gauge was commenced. Sydney Harbour Bridge commenced.
- 1926 Population of Australia reached 6,000,000. Council for Scientific and Industrial Research established. Imperial Conference. Dominion Status defined; "Paterson" butter marketing plan came into operation.
- 1927 Transfer of Seat of Federal Government from Melbourne to Canberra. New Parliament House opened by H.R.H. the Duke of York. Beam Wireless established.

J. O. YOUNG

- 1928 Aerial flights from England to Australia by Mr. Bert Hinkler (solo); from America to Australia, and from Australia to New Zealand and return by Messrs.

 Kingsford Smith and Ulm. Visit of British Economic Mission to report on the development of Australian resources. Financial agreement of Commonwealth and States; Loan Council reconstituted; State debts to be taken over; Referendum carried, November.
- 1929 Arrival of H.M.A.S. Canberra. Beginning of fall in export prices. Commonwealth Bank empowered to mobilize gold reserves. Substantial export of gold reserves towards end of year. Number of telephones connected in Australia reached 500,000.
- 1930 Wireless phone service with other countries inaugurated. Miss Amy Johnson, first woman to fly solo from United Kingdom to Australia. East to west Trans-Atlantic flight of Capt. Kingsford Smith and an international crew in "Southern Cross" plane. Export prices fell to half 1928 level. Cessation of overseas loans. Tariff embargoes and rationing of imports. Visit of Sir Otto Niemeyer, of Bank of England, to discuss financial questions. Heavy export of gold reserves. Exchange Pool formed. £28,000,000 Conversion Loan fully subscribed. Gold bonus granted. Government deficits total nearly £11,000,000. First Australian—Right Hon. Sir Isaac Alfred Isaacs, P.C., G.C.M.G., Chief Justice of the High Court—appointed Governor-General of Australia. Telephone trunk line service established between Adelaide and Perth linking up the whole of the mainland States by telephone.
- Depression continues; Australia substantially off gold standard with exchange rate at 130 in January; 10 per cent. cut in Federal basic wage. First experimental air mail England to Australia and return. New South Wales Savings Bank suspension and subsequent absorption by Commonwealth Bank. Postponement of sinking fund payments on war debt to British Government for two years. Initiation of Premiers' Conference plan to meet the financial situation, i.e., by conversion of internal loans at lower interest rates, economy in governmental expenditure, etc.; bank deposit rates lowered. Commonwealth Bank Act amended to provide for temporary lower reserve against notes; substantial export of gold reserves. Hoover Moratorium on War Debts. England departs from gold standard in September; depreciation of Australian £1 on Sterling continued. Wheat bounty granted. Commonwealth Bank assumed control of exchange rate and lowered it to 125. Government deficits total £25,500,000, 1930-31. Death of General Sir John Monash.
- sydney Harbour Bridge opened. Australian Broadcasting Commission established. New South Wales Government default in interest payments made good by Commonwealth Government; conflict of Commonwealth and New South Wales governments. Lang Ministry dismissed in New South Wales. Emergency restrictions on imports relaxed. Legislation passed enabling note reserve to be held in sterling securities, and subsequent shipping of gold, to the United Kingdom. Governmental economy and wage reductions in New South Wales. Imperial Economic Conference at Ottawa, with consequential tariff agreements. Sugar Agreement modified. Taxation reductions and assistance to wheat-growers. Government deficits reduced to £19,500,000 for 1931–32. Strike in Textile Industry.
- Third Commonwealth Census. Imperial Air-mail "Astraea" arrived. World Economic Conference in London. Rt. Hon. S. M. Bruce appointed High Commissioner for Australia in London. Australia elected as Member of League of Nations. Secession Referendum (Western Australia). Referendum for reduction and limitation of number of members of Legislative Council (New South Wales). Disarmament Conference in London. Record wheat harvest (213,927,000 bushels).
- 1934 Visit of H.R.H. the Duke of Gloucester. Goodwill Mission to the East—Leader Rt. Hon. J. G. Latham. New Governors in Victoria and South Australia. Deaths of Sir Robert Gibson and Sir Edgeworth David. Record flight from England to Australia by Messrs. Scott and Black (Centenary Air Race) in 71 hours. Inauguration of England-Australia Air Mail Service.

_